# A novel polyvinyl alcohol/polyethylene glycol (PVA/PEG) polymeric blend doped with graphene oxide for energy storage devices

Dalia Refaat<sup>1, \*</sup>, Emad Mosa<sup>2</sup>, Mohamed Fikry<sup>2</sup>, Magdy Omar<sup>2</sup>

\*Corresponding author(s): Dalia Refaat, E-mail: <a href="mailto:dalia-refaat@eru.edu.eg">dalia-refaat@eru.edu.eg</a>

Received 29th May 2023, Revised 03rd October 2023, Accepted 9th November 2023

DOI:10.21608/erurj.2024.214106.1036

## **ABSTRACT**

A developed polyvinyl alcohol/polyethylene glycol (PVA/PEG) blend containing different concentrations of graphene oxide GO (PVA/PEG-GO) as dialectic materials for energy storage devices was studied. 80 wt% of PVA/ 20 wt% of PEG were doped with 0.5, 1.5, and 3 wt% of graphene oxide and prepared using the solution casting technique. The electrical properties, the dielectric constant ( $\epsilon$ '), dielectric loss ( $\epsilon$ "), and ac conductivity ( $\sigma$ <sub>ac</sub>), in a wide range of frequencies, were extensively investigated. The GO strongly enhanced the dielectric constant (energy storage) of the produced PVA/PEG blend, while a little variation was observed in dielectric loss (energy loss). A higher frequency shift was observed in the loss tangent peak, reflecting an augmentation in the mobility speed of the ions, causing a longer relaxation time. In response to the electric field, the charge carriers' mobility has a short range. The addition of GO caused a reduction in the semicircle diameter of a Cole-Cole profile. The ac conductivity was found to obey the power law, and the ionic conduction dominates the conductivity in all the studied frequency ranges. The produced PVA/PEG-GO blends had significant energy storage characteristics, making them an excellent choice for dielectric materials in energy storage devices.

<sup>&</sup>lt;sup>1</sup>Mathematical and Natural Science Department, Faculty of Engineering, Egyptian Russian University, Badr City, Cairo-Suez Road, 11829, Cairo, Egypt.

<sup>&</sup>lt;sup>2</sup>Physics Department, Faculty of Science, Cairo University, 11562, Cairo, Egypt.

*Keywords:* Energy storage, Supercapacitor, Dielectric properties, Graphene oxide, PVA/PEG polymer.

## 1-Introduction

Being one of the cornerstones of technology development, the continuous demand for energy is constantly increasing (1-2). Because of the multiplicity of risks resulting from the use of fossil fuels in energy production, scientists have developed new ways to produce clean energy, such as wind, nuclear, and solar energy (3-6). However, clean energy production sources also face several obstacles, the most important of which is how to store the generated energy, which necessitates the need to search for methods and technologies to store energy effectively (7-8). Generally, energy storage devices, both chemically (such as batteries and electrochemical capacitors) and physically (such as dielectric capacitors), are the only two ways to store energy (9-10). Although batteries have a high energy density, the slow mobility of the charge carriers and the long charging-discharging duration are the big problems facing batteries as energy storage devices, and therefore they are usually used in long-term stable energy facilities (9-10) Electrochemical capacitors are characterized by suitable power and energy density, but their complex structure complicates the main obstacle in front of their storage for further energy (11-12). On the other hand, physical storage devices represented by dielectric capacitors are characterized by high energy density, simple structure, high safety, and very high charge-discharge rates. Hence, the use of dielectric capacitors has spread widely in various medical, industrial, and military devices; however, their lower energy storage is the main disadvantage in energy storage devices (13-14). Hence, the current studies were based on increasing the capacity of the dielectric capacitors by improving the dielectric energy materials. Dielectric storage materials used in capacitors vary, including polymeric, ceramic, and glass materials (15-16). Dielectric polymers were characterized by high electrical breakdown strength, flexibility, and suitable chemical stability; however, the low dielectric constant and poor resistance to high temperatures are the main obstacles that need improvement (17-18). Graphene is a two-dimensional material that has a large specific surface area, a high elastic modulus, and a Young's modulus. Additionally, graphene has good electrical and thermal conductivity and carrier mobility. These excellent properties have enabled graphene to achieve a high rate of development (19-20). Long Zhang et al. in 2019

prepared a perfluorooctanoic acid-doped polyaniline/graphene oxide/poly(vinylidene fluoride) (PFOA rPANI/rGO/PVDF) nanocomposite to enhance the dielectric properties. The authors found that the fabricated PFOA-rPANI/rGO/PVDF nanocomposites had a high dielectric constant while maintaining low dielectric loss. The highest dielectric constant of nanocomposites could reach 1754 at a low filler volume fraction of 0.5% (21). Simantini Majumda et al in 2022 inlaid CS/PMMA blended solid electrolytes with graphene oxide (GO) to enhance their specific capacitance. The authors succeed in obtaining an effective specific capacitance of ~294 Fg<sup>-1</sup> with Ag-decorated MnCoFeO<sub>4</sub> nanoparticles anchored onto an rGO electrode (22).

Hence, based on the foregoing, a PVA/PEG blend (PVA/PE-GO1) was inlaid with 0.5, 1.5, and 3 wt% of graphene oxide (PVA/PE-GO2, PVA/PE-GO3, and PVA/PE-GO4,) to enhance their dielectric properties. The electrical properties, dielectric constant, loss tangent, and ac conductivity were extensively studied.

## 2. Experimental

80 wt% of PVA/ 20 wt% of PEG (PVA/PEG-GO1) blend were prepared by the solution casting technique. The PVA powder was dissolved in deionized water at 90 °C for an hour with continuous stirring until complete miscibility. Meanwhile, PEG was dissolved in deionized water at room temperature. Both solutions were mixed and stirred for an additional hour, and then 1 gm of glycerine was added to the mixture with continuous stirring for an additional hour. A PVA/PEG-GO1 blend was loaded with different concentrations of graphene oxide (0.5, 1.5, and 3 wt%), were which labeled as PVA/PEG-GO2, PVA/PEG-GO3, and PVA/PEG-GO4. To prepare graphene oxide GO-loaded samples, GO was dispersed in 10 ml of deionized water using an ultrasonicator for 20 minutes before being added to the PVA/PEG-GO1 blend. Finally, the mixed solutions were poured onto glass Petri dishes and left to dry at room temperature for 48 hours. The samples were cut in disk form with a diameter of 1.0 cm and a thickness of 0.05 cm, which were sandwiched between two brass electrodes after being properly coated with silver paste on their faces to ensure good connections. The dielectric analysis was performed at room temperature with a constant applied voltage of 1 V using the LCR bridge (Instek LCR - 821 meter) covering the frequency range  $5-50\times10^6$  Hz. Using relations 1, 2, and 3, the dielectric constant  $\varepsilon'$  (the real portion of the complex dielectric), dielectric loss  $\varepsilon$ "(the imaginary part of the complex dielectric), and ac conductivity ac of the samples were calculated (23-24).

$$\varepsilon' = \frac{d}{\varepsilon_0 A} C \tag{1}$$

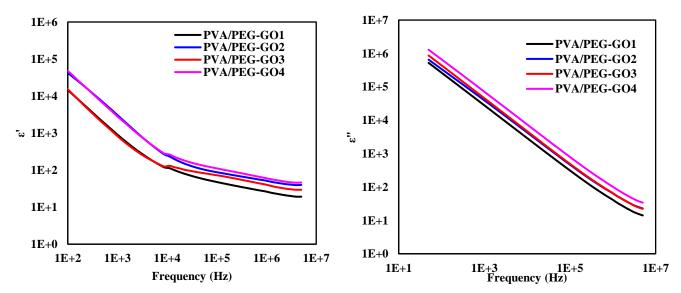
$$\varepsilon'' = \varepsilon' tan\delta \tag{2}$$

$$\sigma_{ac} = \omega \varepsilon_o \varepsilon'' \tag{3}$$

where, C, d, A,  $\varepsilon_o$ , and  $\omega$  are the capacitance of the sample, the thickness of the sample, the cross-section area of each of the parallel surfaces of the sample, the permittivity of air, and the angular frequency respectively.

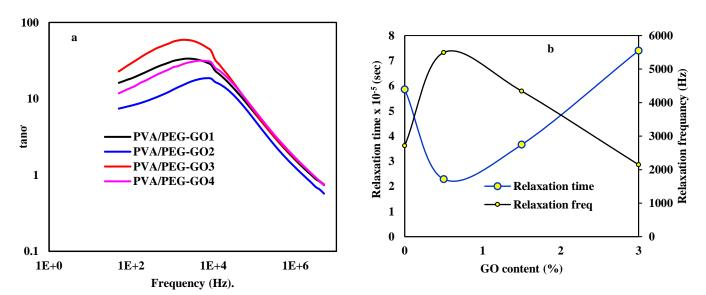
## 3. Results and Discussion

**Figures 1a** and **b** show the frequency dependence of both the dielectric constant  $\varepsilon'$  (energy storage) and dielectric loss  $\varepsilon''$  (energy loss) of the produced PVA/PEG-GO1-4 blends. A reduction in both  $\varepsilon'$  and  $\varepsilon''$  with the increase in the frequency for all the studied PVA/PEG-GO blends was observed. It is also observed that both  $\varepsilon'$  and  $\varepsilon''$  have higher values at low frequencies compared to the higher ones. In the low frequency region, the higher  $\varepsilon'$  and  $\varepsilon''$  arose due to the electrode and the interfacial effects (23-25). In the high frequency region, due to the accumulation of charges resulting from the non-diffusion of ions as a result of the periodic reversal speed of the electric field, the values of  $\varepsilon'$  and  $\varepsilon''$  decreased. The observed augmentation in  $\varepsilon'$  and  $\varepsilon''$  with GO loading for all the studied frequencies arose as a result of the easy orientation mechanism of dipoles in response to the applied electric field and dipoles initiated by GO particles, which results in higher polarization and consequently an accumulation of charge occurred leading to higher dielectric constant values (23-25), which is similar to the observation of Mohd Sadiq et al. in 2022 (28).



**Figure 1:** The frequency dependence of the dielectric a) constant and b) loss for all the studied PVA/PEG-GO blends

The dependence of loss tangent tan  $\delta$  (representing the ratio of the energy loss to the energy stored  $\varepsilon''/\varepsilon'$  in an applied AC field) on frequency for all the studied samples is shown in **Figure 2a**. It is clearly observed that the tan  $\delta$  sharply reduced with the frequency increase. As GO content increases, there is a shift in peak towards the higher frequency, which reflects the large relaxation time. The dependence of relaxation frequency  $v_{max}$  and relaxation time  $\tau$  on the GO contents is shown in **Figure 2b**. An augmentation  $v_{max}$  and reduction in  $\tau$  were observed up to 0.5 wt% of GO loading and thereafter slightly increased above 0.5 wt% loading of GO filler particles. As the GO content increases, the movement speed of the charge carriers increases, leading to an increase in the relaxation rate, causing a shift of the frequency peak maximum  $v_{max}$  towards the higher frequency



**Figure 2:** The variation of a)  $\tan \delta$  with frequency for all the studied PVA/PEG-GO blends and b) relaxation frequency and time with GO concentration

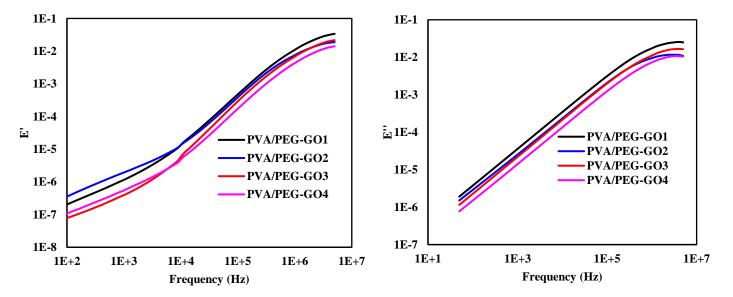
The description of the dielectric properties of supercapacitor materials has been preferred by using the electric modulus formalization (E) based on the following relation (29).

$$E = \frac{1}{\varepsilon} = E' + iE'' = \frac{\varepsilon''}{\varepsilon'^2 + \varepsilon''^2} + i\frac{\varepsilon''}{\varepsilon'^2 + \varepsilon''^2}$$
 (4)

where, E' and E'' are real and imaginary parts of the complex electric modulus, respectively.

As can be seen from **Figures 3a** and **b** that both E' and E'' increased sharply as the frequency increased. The rapid increment in the E' and E'' with the frequency increase attributed to the short-

range mobility of charge carriers (29). A lack in restoring force of the flow charges is conducted in response to the electric field reflecting on the charge carriers' mobility range, causing its shortness (25, 30).



**Figure 3:** a) The real part *E*' and b) the imaginary part *E*" of the electric modulus for all the studied PVA/PEG-GO blends

**Figure 4** depicts the Nyquist or Cole-Cole plots of E'' versus E' for different contents of GO loading PVA/PEG. It was observed that the obtained behavior perfectly matches with the Debye behavior. The diameter of the semicircle decreases upon GO loading for the PVA/PEG samples.

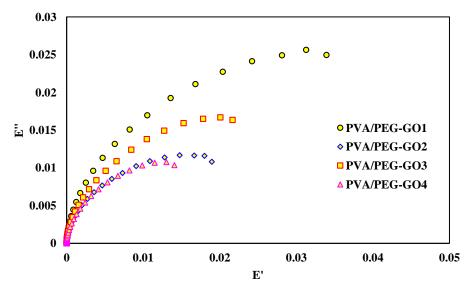
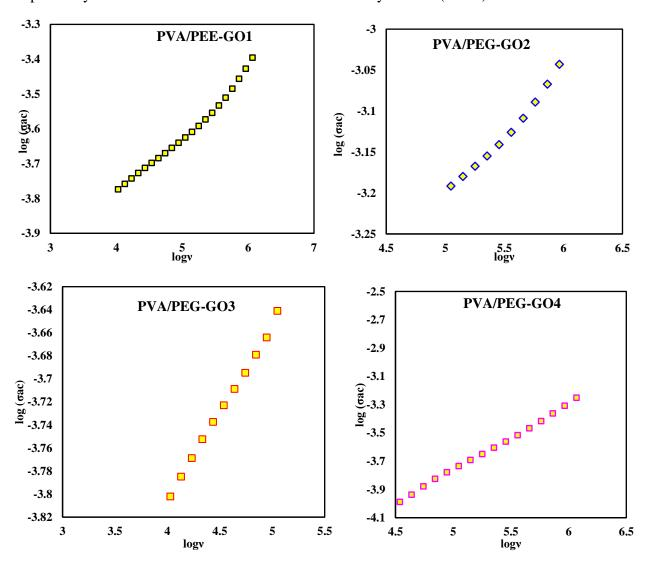


Figure 4: Cole-Cole plots of E" versus E' for all the studied PVA/PEG-GO blends

The ac conductivity of the produced PVA/PEG-GO blends is shown in **Figure 5**. It was observed that the conductivity increased with the frequency and perfectly matched Jonscher's universal power law ( $\sigma_{ac}(\omega) = \sigma_{dc} + A\omega^m$ ) (30). The values of frequency exponent m were varied between 0.17-0.46 for VA/PEG-GO1-4 blends. The observed augmentation of ac conductivity is attributed to the ionic mechanism. Moreover, the conductivity of the PVA/PEG-GO2-4 blends is greater than that of the VA/PEG-GO1 blend, which may be due to the increased mobility of the polymer chain and the charge carriers and hence the conductivity (24-25). Similar results were reported by Asmaa M.M. Ibrahim et al. and A. M. El Sayed et. al (28-29).



**Figure 5:** The variation of  $\log (\sigma_{ac})$  with  $\log (v)$  for all the studied PVA/PEG-GO blends

As shown in **Table 1**, the  $\sigma_{dc}$  was increased and the frequency exponent m was decreased with GO loading up to 0.5 wt%. while the polarizability strength A was decreased at 0.5 wt% of GO and re-

increased beyond 0.5 wt%. Generally, the variation of  $\sigma_{dc}$  and m depend mainly on the type of the prominent conduction mechanism. The reduction of m value refers to small polaron, which is in accordance with the hopping conduction in amorphous. On the other hand, mix PVA/PEG blend with GO forms a large number of conductive three-dimensional semiconducting networks, leading to hopping of the charge carrier from the conducting clusters to the neighbors (25, 27, 30). The fluctuation of the polarizability strength A arose as a result in the small/large polaron ratio (29-30).

**Table 1:** The deduced values of dc conductivity  $\sigma_{dc}$ , polarizability strength A, and frequency exponent m all samples at room temperature

Sample code	$\sigma_{dc} \times 10^{-5}  (\Omega.\mathrm{cm})^{(-1)}$	$A (\Omega^{(-1)} \text{cm}^{(-1)}) \times 10^4$	m
PVA/PEG-GO1	140	3.1	0.17
PVA/PEG-GO2	180	0.7	0.153
PVA/PEG-GO3	240	2.5	0.151
PVA/PEG-GO4	300	125.8	0.46

## Conclusion

A series of GO doped PVA/PEG polymeric blends (PVA/PEG-GO1-4) was produced to be used as dielectric materials in energy storage devices. The produced materials had high-energy storage values and relatively low energy loss. The considered PVA/PEG-GO blends had a large relaxation time, reflecting their high efficiency in energy storage. The ionic conductivity is dominant in the produced PVA/PEG-GO blends. Hence, the produced PVA/PEG-GO blends had appropriate specifications to be used as dielectric materials in energy storage devices.

## • Conflict of Interest

The authors declare that there is no conflict of interest related to the article.

#### References

- [1] J. Joung, S. Y. Cheon, Y. K. Kang, M. Kim, J. Park, and J. W. Jeong. Impact of external electric resistance on the power generation in the thermoelectric energy harvesting blocks. Renewable Energy. 2023; 212: 779-791.
- [2] M. M. Rahman, A. O. Oni, E. Gemechu, A. Kumar. Assessment of energy storage technologies: A review. Energy Conversion and Management 2020; 223: 113295.
- [3] Y. Yu, C. Shi, J. Guo, Q.Pang, M.Deng, and X.Na. To what extent can clean energy development advance the carbon peaking process of china? Journal of Cleaner Production. 2023; 412; 137424.
- [4] S. Sorrell. Reducing energy demand: a review of issues, challenges and approaches. 2015; 47: 74-82.
- [5] U.K. Pata, A.E. Caglar, M. T.Kartal, and S. K. Depren. Evaluation of the role of clean energy technologies, human capital, urbanization, and income on the environmental quality in the united states. Journal of Cleaner Production. 2023;402: 136802.

- [6] X.Xiao, M. Wang, and G.Cao. Solar energy harvesting and wireless charging based temperature monitoring system for food storage. Sensors International.2023; 4:100208.
- [7] F.Zhao, B.Wang, W. Zhang, S.Cao, L. Liu, A. Y. Elezzabi, H. Li, and W. W. Yu. Counterbalancing the interplay between electrochromism and energy storage for efficient electrochromic devices. Materials Today. In press.
- [8] Z. Li, Y.Niu, X. He, Y. Hu, F.Li, Xing Chen, Z. Wang, J.Jiang, and C. Wang. Ultrahigh electrochemical performance in mixed-valence Cu1.85Se-Based Anode For Supercapacitors. Journal of Materiomics. 2023; 9: 62-71.
- [9] M. A. Hannan, S. B. Wali, P. J. Ker, M. S. Abd Rahman, M. Mansor, V. K. Ramachandaramurthy, K.M. Muttaqi, T. M.I. Mahlia, and Z. Y. Dong. Battery energy-storage system: a review of technologies, optimization objectives, constraints, approaches, and outstanding issues. Journal of Energy Storage. 2021; 42: 103023.
- [10] W. Zhu, Z.Y.Shen, W.Deng, K. Li, W. Luo, F. Song, Xiaojun, Zeng, Z. Wang, Y. Li. A review: (Bi,Na)TiO<sub>3</sub> (BNT)-based energy storage ceramics. Journal of Materiomics. In press.
- [11] H. Palneedi, M.Peddigari, G.T. Hwang, D.Y. Jeong, and J. Ryu. High-performance dielectric ceramic films for energy storage capacitors: progress and outlook. Advanced Functional Materials. 2018; 28: 1803665.
- [12] X.Zeng, H. Song, Z.Y. Shen, and M. Moskovits. Progress and challenges of ceramics for supercapacitors. Journal of Materiomics. 2021; 7: 1198-1224.
- [13] M. Yaseen, M. A. K. Khattak, M. Humayun, M. Usman, S. S. Shah, S. Bibi, B.Syed Ul Hasnain, S.Masood Ahmad, A. Khan, N. Shah, A.Ali Tahir, and H. Ullah. A review of supercapacitors: materials design, modification, and applications. Energies. 2021; 14: 7779
- [14] N. Jahangeer and B. H. Venkataraman. Tunable physical properties of ba doped bifeo<sub>3</sub> multiferroic nanoceramics for capacitor and memory storage devices. Materials Today: Proceedings. 2023; 72: 217–221.
- [15] Y.Peng, J. Gao, Y. Zhang, J. Zhang, Q. Sun, Q. Du, Z.Tang, and T. Zhang. Experimental Sudy of adsorption CO<sub>2</sub> storage device for compressed co<sub>2</sub> energy storage system. Journal of Energy Storage. 2023; 58: 106286.
- [16] Y. B. Adediji, A. M. Adeyinka, D. I. Yahya, and O. V. Mbelu. A review of energy storage applications of lead-free BaTiO3-based dielectric ceramic capacitors. Energy, Ecology and Environment. 2023; 8: 401–419.
- [17] S. Peng, X. Du, Z.Liang, M. Ma, Y. Guo, and L. Xiong. Multilayer polymer nanocomposites based on interface engineering for high-performance capacitors. Journal of Energy Storage. 2023; 60: 106636.
- [18] X.J. Liu, M.S. Zheng, G. Chen, Z. M. Dang, and J.W. Zha. High-temperature polyimide dielectric materials for energy storage: theory, design, preparation and properties. Energy & Environmental Science. 2022; 15; 56-81.
- [19] X. Fu, J. Lin, Z. Liang, R. Yao, W. Wu, Z. Fang, W. Zou, Z. Wu, H. Ning, and J. Peng. Graphene oxide as a promising Nano filler for polymer composite. Surfaces and Interfaces. 2023; 37: 102747.
- [20] Z.U. Khan, A. Kausar, H. Ullah, A. Badshah, and W.U. Khan. A review of graphene oxide, graphene buckypaper, and polymer/graphene composites: properties and fabrication techniques. Journal of Plastic Film & Sheeting. 2016; 32(4): 336–379.
- [21] L. Zhang, R. Xi, S. H. Zhang, C. Wang, H. D. Wu, L.Y. Shi, and G.B. Pan. Enhanced dielectric properties of ferroelectric polymer with perflurooctanoic acid doped reduced polyaniline/reduced graphene oxide fillers. Materials Letters. 2019; 242: 1–4.

- [22] S. Majumda, P. Sen, and R. Ray, "Graphene oxide induced high dielectricity in CS/PMMA solid polymer electrolytes and the enhanced specific capacitance with Ag decorated MnCoFeO<sub>4</sub> nanoparticles anchored graphene sheets in hybrid solid-state super capacitors. Materials Research Bulletin. 2022; 151: 111814.
- [23] S. S. Al-Abbas, R. A. Ghazi, A. K. Al-shammari, N.R. Aldulaimi, A.R. Abdulridha, S. H. Al-Nesrawy, and E. Al-Bermany. Influence of the polymer molecular weights on the electrical properties of Poly(vinyl alcohol) Poly(ethylene glycols)/graphene oxide nanocomposites. Materials Today: Proceedings. 2021; 42(5): 2469-2474.
- [24] M.I. Mohammed, I.S. Yahia, and S. Abd El-Mongy. Simple fabrication of PVA/PEG blend doped with methyl blue dye with superior optical limiting performance: enhanced luminescence property, structural, and dielectric properties. Materials Science and Engineering: B. 2023; 291; 116390.
- [25] M.I. Mohammed. Controlling the optical properties and analyzing mechanical, dielectric characteristics of MgO doped (PVA–PVP) blend by altering the doping content for multifunctional microelectronic devices. Optical Materials. 2022; 133: 112916.
- [26] A. M.M. Ibrahim, A. Abou Elfadl, A. M. El Sayed, and I.M. Ibrahim. Improving the optical, dielectric properties and antimicrobial activity of chitosan–PEO by GO/MWCNTs: nanocomposites for energy storage and food packaging applications. Polymer 2023; 267: 125650. [27] A. M. El Sayed and S. El-Gamal. Synthesis and investigation of the electrical and dielectric properties of Co<sub>3</sub>O<sub>4</sub>/(CMC+PVA) nanocomposite films. Journal of Polymer Research. 2015; 22(97): 1058.
- [28] M. Sadiq, M. M. H. Raza, M. Zulfequar, and J. Ali. Facile synthesis of highly flexible sodium ion conducting polyvinyl alcohol (PVA)-polyethylene glycol (PEG) blend incorporating reduced graphene-oxide (rGO) composites for electrochemical devices application. Journal of Polymer Research. 2022; 29: 107.
- [29] W. Tuichai, A. Karaphun, and C. Ruttanapun. Improved dielectric properties of PVDF polymer composites filled with Ag nanomaterial deposited reduced graphene oxide (rGO) hybrid particles. Materials Research Bulletin. 2022; 145: 111552.
- W. A. Abu-raia1, D. A. Aloraini, S. A. El-Khateeb, and A.Saeed. Ni ions doped oxyflourophosphate glass as a triple ultraviolet—visible—near infrared broad bandpass optical filter. Scientific Reports. 2022;