Proceedings of the 9th ASAT Conference, 8-10 May 2001 Paper CA-06 1287

Military Technical College, Kobry El-Kobbah, Cairo, Egypt



9<sup>th</sup> International Conference On Aerospace Sciences & Aviation Technology

## EFFECT OF HEATING AND GAMMA RADIATION ON THE PROPERTIES OF CONCRETE SUITABLE FOR ANTINUCLEAR AIRPLANE SHELTERS

N.A.El-Sharara\*, A.M.I.Kany \*\*, M.M.El-Dessouky\* and M.A.Mousa \*

## Abstract

New heavy weight concrete is proposed to be used in shelters to protect airplanes against shock wave and radiation emitted during nuclear bursts specially gamma and neutrons. In this study, ilmenite is used as a coarse aggregate and serpentine is used as fine aggregate. Different concrete mixes were designed, produced, cured and tested to study the effect of gamma radiation up to 1000 M Rad and temperature up to 500°C. The results showed that the effect of heating and irradiation on the compressive strength of concrete depends on the elemental composition and on the moisture content of the concrete components.

Key Word: Airplane Shelters, Concrete Irradiation, Thermal analysis, Concrete shields.

Egyptian Armed Forces.

\*\* Al-Azhar University, Faculty of Science, Cairo, Egypt

## Introduction

The properties of heavy-weight concrete when exposed to high level of gamma radiation and high temperature were studied regarding the mechanical strength, unit weight and thermal properties. The thermal properties of a concrete can be considered to be constant, provided that there is no change in moisture content. However, at elevated temperatures these properties change because of changes in the moisture content of the concrete components and because of progressive deterioration of the paste and in some cases of the aggregates [1]. Normally the compressive strength of concrete when exposed to high temperatures significantly decreases. The magnitude of such decrease depends on the nature of the aggregates and the initial moisture content of the concrete. It is difficult to separate the effect of irradiation, reduces the strength of concrete. The energy of absorbed radiation is converted to heat and results in quite large temperature rises in concrete (100°C) or more in addition to other effects [2].

### **Experimental Work**

The samples under investigation were prepared in the form of cubes of 1<sup>°</sup> side length made from ilmenite-serpentine concrete and ordinary concrete as a reference. The samples and their compositions are shown in table (1). Twenty four hours continuos heating at temperatures 100, 300 and 500°C of ilmenite-serpentine heavy-weight concrete (ISHWC) was carried out. Samples were performed in a box furnace in order to study the effect of heating on unit weight and compressive strength. The irradiation of ISHWC samples were performed in gamma chamber using CO-60 gamma irradiator [3]. The samples were irradiated at 2, 10,100, 500 and 1000 M Rad, to study the effect of irradiation on the compressive strength of the concrete. The study also includes the differential thermal analysis (D.T.A) of the preheated samples in addition to the thermogravimetric analysis (T.G.A) of the serpentine ore [4].

## **Results and Discussion**

#### Effect of heating on the unit weight

The percentage of weight loss of the unheated and heated samples of ISHWC are given in table (2) and Fig.(1). It has been found that the unit weight decreases by heating for all kinds of tested concrete. The extent of decrease in unit weight is affected by the maximum degree of heating. Results show that the maximum amount of decrease was found to be in the range of heating up to 100°C. Apparently the maximum weight loss appears at 500°C. This loss could be due to dissociation of OH groups exist in the crystal structure of the concrete, which in turn plays an important role in neutron attenuation through the elastic scattering reaction between fast neutrons and hydrogen atoms.

## Effect of heating on the compressive strength

The effect of heating on the compressive strength is shown in table (2) and Fig.(2). The results indicate that the compressive strength of ISHWC increased by heating up to 100°C except sample B, then it began to decrease. For samples A and B the strength is reduced to about 80% and 62% respectively of their initial values by heating up to 500°C. The magnitude of the strength decrease depends on the nature of the aggregates and the initial moisture content of the concrete. The changes in strength has been attributed to a combination of decomposition of the hydrated pastes, deterioration of the aggregates, and thermal incompatibilities between paste and aggregate to stress concentration and microcracking. It is obvious that the role of superplasticizer as water reducing substance improved the compressive strength at temperatures up to 100°C only.

#### Effect of irradiation on the compressive strength

Results show that there are no significant change in the compressive strength after exposure to gamma doses up to 10 M Rad, while at higher doses and up to 500 M Rad, an apparent decrease in strength (10-25%) appears, followed by slight decrease at 1000 M Rad as shown in table (4) and Fig.(3). It is noted that when the superplasticizer was added to the concrete, strength was affected (molecule were broken) when exposed to gamma radiation even at low dose of gamma exposure. The plasticized ilmentite-serpentine concrete produced always have the hieghest value of compressive strength among other concrete shields even at high dose of gamma exposure.

**Differential Thermal Analysis (D.T.A) and Thermogravimeteric Analysis (T.G.A.)** The D.T.A. and T.G.A. curves for the unheated serpentine ore are given in Fig.(4) and Fig.(5). The D.T.A. curve shows a marked endothermic peak at 651°C. This peak is confirmed by the loss in weight observed in the T.G.A. curve around this temperature. This peak can be attributed to the dehydration of water of crystallization exists in the serpentine ore. The total loss of water in the ore is estimated from the T.G.A. curve and it was found to be 11.59% of the total sample weight. Fig.(4) also shows that the D.T.A. curves of the preheated serpentine ore of 100, 300 and 500°C. It can be seen from the curves that the endothermic peak are vanished completely for the sample preheated at 750°C.

## Conclusion

- The ilmentite and serpentine ores can be used to design heavy weight concrete mixes of density up to 3.47 kg/m<sup>3</sup> and of 11.59 wt% of water content, and hence they can be used safely and effectively to a large extent as coarse and fine aggregates to attenuate both gamma rays and neutrons.
- The ISHWC is a best resistance one regarding both the unit weight and the compressive strength even at high temperatures of heating exposure.
- The ISHWC dose not affect significantly to the exposure of high dose of gamma rays to 1000 M Rad.
- The serpentine ore still retains a significant amount of water up to 600°C.

## Reference

-

- Mindess S., Concrete, Prentice-Hall, N.J. (1981).
  Neville A.M., Properties of Concrete, Pitman publishing inc., London, (1981).
  Purav V.N., Board of Radiation and Isotope Technology, Mumbai, India (1999).
  Richard A.F., Engineering material and Their Applications, John Wily & Sons, N.Y., (1995).

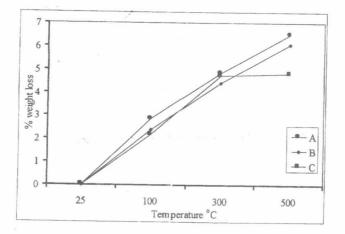
# Proceedings of the 9th ASAT Conference, 8-10 May 2001 Paper

Type of	Compostions				
samples	% Fine aggregate	Cement content Kg/m <sup>3</sup>	Additives	W/C	
A B C (ordinary concrete)	33 33 33	400 400 350	- Superplasticizer -	0.65 0.56 0.50	

## Table 1 Samples under investigation

## Table 2 Effect of heating on unit weight

Temperature °C	A % weight loss	B % weight loss	C % weight loss
25	0	0	0
100	2.856	2.370	2.162
300	4.841	4,402	4.710
500	6.488	6.066	4.800






Table 3 Effect of heating on compressive strength

1	Temperature °C	A	В	C	7
	25	342	450	270	1
	100	360	400	300	1
1	300	300	310	150	1
L	500	275	280	100	1

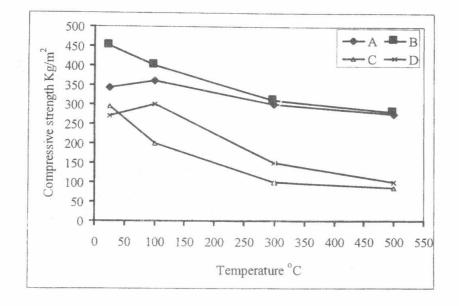


Fig.2 Effect of heating on compressive strength

Gamma dose MRad	A	В	С
0	342	450	270
2	340	420	250
10	330	400	250
100	300	345	200
500	290	285	180
1000	286	275	155

Table 4 Effect of y-irradiation on compressive strength

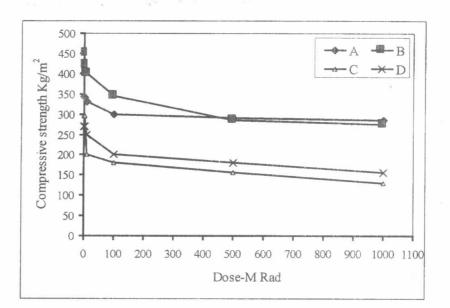


Fig.3 Effect of y-irradiation on compressive strength

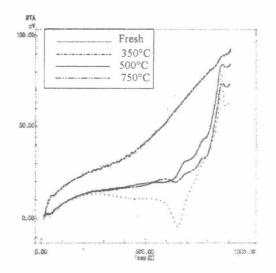


Fig.4 DTA for unheated and heat preheated serpentine rocks

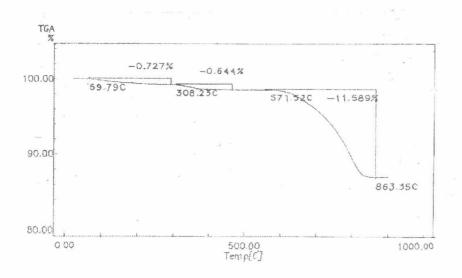


Fig.5 Thermogravimetric analysis (T.G.A) of serpentine ore