http:// bjas.bu.edu.eg

Optimization of Friction Stir Spot Welding Process Parameters using Taguchi's Approach

A.Belashher, E.H.Hamza, A.M.Gaafer, T.S.Mahmoud

Mechanical Engineering Dept., Faculty of Engineering, Shoubra, Benha Univ., Egypt

E-Mail:tamer.abdelmagid@feng.bu.edu.eg

Abstract

In the present investigation, friction stir spot welding (FSSW) on AA2024_T6 aluminum alloy plates was performed. The influences of the tool rotational speed, dwell time, plunge depth and plunge rate on tensile-shear load of welds were evaluated. The process parameters were optimized by Taguchi technique based on Taguchi's L₉ orthogonal array. The optimum FSSW process parameters were predicted and their percentage of contribution was estimated by applying the signal-to-noise ratio and analysis of variance. The experimental results showed that the optimal levels of the rotational speed, plunge depth, plunge rate and dwell time were found to be $2^{\circ}00$ rpm, 1.5 mm,10 mm/min and 10 seconds, respectively. The analysis of variance (ANOVA) results showed that the rotational speed is the most influential FSSW process parameter on the tensile-shear load with a percentage of contribution of 66.69 % of the overall response. The plunge depth, plunge rate and dwell time FSSW process parameters showed percentage of contribution of 27%, 4% and 3%, respectively, of the overall response.

Keywords: Optimization, Friction stir, Spot welding, Taguchi's approach.

1.Introduction

Alloy 2024 was introduced in 1931 as an aluminum clad sheet in the T3 temper. It was the first Al-Cu-Mg alloy to have a yield strength approaching 50,000 psi and generally replaced 2017-T4 (Duralumin) as predominant 2XXX series aircraft alloy. With its relatively good fatigue resistance, especially in thick plate forms, alloy 2024 continues to be specified for many aerospace structural applications such as in fuselage structural, wing tension members, shear webs and ribs and structural areas where stiffness, fatigue performance and good strength are required [1].

Friction stir welding (FSW) is a solid state joining process developed by the welding Institute (TWI) in 1991. The process combines frictional heating and plastic deformation to obtain high quality joint free from defects. The main advantage of the friction stir welding is that the temperature during is welding is less than the melting temperature of the work pieces, thus the deformation is significantly less than conventional arc welding technique. The main difference Friction stir spot (FSSW) and FSW is the rotating tool. In FSSW, a non- consumable rotating tool is plunged into the work pieces to be jointed. Upon reaching the desired plunge depth, the rotation tool is held in that position for a pre-determined finite time [2].

The effect of tool rotational speed on tensileshear strength is investigated by many researchers [3-8]. Optimization of FSSW process parameters for AA2198-T8 Sheets was studied by *Pieta et al.* [3]. Three different rotational speeds (1500, 2000 and 2500 rpm), plunge depths (3.7, 4.2, and 4.7 mm) and dwell times (4, 7, and 10 sec.) were used in their experiments. They found that with increasing tool rotational speed, lap shear strength increases and then tensile-shear strength decreases with increase in rotational speed. Saleh et al. [4] studied the effect of FSSW process parameters on the tensile-shear load of AA6061- T4 aluminum plates. FSSW was carried out at different tool rotational speeds (1000, 1500 and 2000 rpm), plunge depths (0.5, 0.7, and 0.9 mm), plunge rates (10, 20, and 30 mm/min) and dwell times (4, 6, and 8 sec.). The experimental results showed that the optimal levels of the rotational speed, plunge depth, plunge rate and dwell time were found to be 2000 rpm, 0.9 mm,10 mm/min and 8 seconds, respectively. The rotational speed, plunge rate and dwell time FSSW process parameters showed percentage of contribution of 17%, 5% and 23%, respectively, of the overall response. Application of Taguchi approach to optimize of FSSW parameters on joint properties of dissimilar AA2024-T3 and AA5754-H22 aluminum alloys was carried out by Yahiya et al. [6]. They found that with increasing plunge depth, the lap-shear strength increases.

The aim of the present investigation is to study the significance of the influence of the process parameters, mainly, the tool rotational speed, plunge depth, plunge rate and dwell time on the tensile-shear strength of AA2024-T6 plates joined using FSSW. The Taguchi's approach was applied to find out the optimum settings for each FSSW process parameters to achieve the maximum tensile-shear load for the welded AA2024-T6 plates.

2. Experimental procedures

2.1 Materials

The present investigation, aluminum AA2024-T6 plates were joined using FSSW. The AA2024-T6

126					Optimiz	ation of Friction Stir Spot Welding Process Parameters
plates	have 3.	5 mm	thick.	The	chemical	illustrates the FSSW process carried out in the
composi	ition of th	e AA202	4 is give	n in Ta	able (1).	present study. The FSSW was carried out using a
						hardened H13 steel tool with a nominal chemical

2.2 FSSW process

The FSSW of AA2024-T6 plates was performed using CNC milling machine. Before welding, the sheets were cleaned with acetone to remove the oil and dirt impurities from the surface. Fig (1)

out in the ut using a chemical composition (wt.-%) 0.39% C, 0.40% Mn, 5.2% Cr, 0.95% V, 1.4% Mo, 1.10% Si, and 90.56% Fe. The tool has a straight cylindrical pin with 6 mm diameter and 4.5 mm length, and a shoulder of 24 mm.

Table (1) The chemical composition of the AA2024 aluminum alloy	у
---	---

Element	Al	Cr	Cu	Fe	Mg	Mn	Si	Ti	Zn	Other
(wt%)	94.90	0.01	4.30	-	0.10	0.35	0.08	0.06	0.011	0.189




Fig (1) The FSSW setup used in the present work

2.3 Tensile-shear test

Tensile-shear tests were carried out to evaluate the performance of the welds. Lap-shear specimens according to DIN EN-ISO 14273 were made using two 50×170 mm coupons with 3-mm thickness and a 50×50

mm overlap area as shown in Fig (2), at which the FSSW was performed at its center. Tensile-shear tests were carried out at ambient temperature using a universal testing machine with a constant crosshead speed of 1 mm/min. From each condition, three tensile samples were tested.

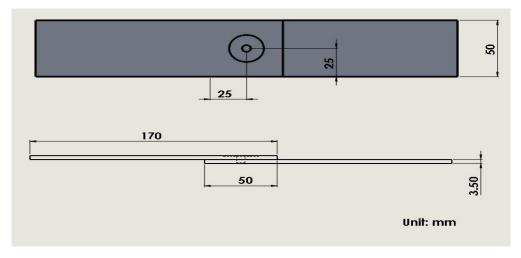


Fig (2) The tensile-shear specimen. (Dimensions in mm)

^{2.4} Design of experiments (DOE)

A.Belashher, E.H.Hamza, A.M.Gaafer, T.S.Mahmoud

In the present investigation, the influence of FSSW process parameters, typically, the too rotational speed, dwell time, the plunge rate and plunge depth on the tensile-shear strength of AA2024-T6 aluminum lap joints was evaluated. The FSSW process parameters were selected in three levels. Table 2 lists the FSSW process parameters and their levels. The design of experiments (DOE) was carried out using Taguchi's approach. The Taguchi's Orthogonal Array DOE employed was in order to study the effect of the aforementioned FSSW process parameters on the response (i.e. tensile-shear strength). Before selection of the orthogonal array (OA) particular, the number of factors and interactions of interest and the number

of levels and interactions of interest must be considered. As three levels and four factors are taken into consideration, L_9 OA is used in this investigation. Table 3 lists the matrix of the L_9 orthogonal array.

The signal to noise S/N ratio was calculated based on the quality of characteristics intended. The signal-to-noise (S/N) ratio indicates the control factors just that minimize the effects of the noise factors. The main objective function described in this investigation is the maximization of the tensile shear strength, so the larger the best S/N ratio was calculated. The formula for S/N ratio is given below: -

$$\eta = -10 \log 10 \frac{1}{n} \sum_{i=1}^{n} \frac{1}{y_i^2}$$
(1)

 Table (2) The FSSW process parameters and their levels

Parameter	Unit	Level 1	Level 2	Level 3
Rotational speed	(rpm)	1500	2000	2500
Plunge depth	(mm)	1.00	1.25	1.5
Plunge rate	(mm/min)	5	10	15
Dwell time	(s)	8	10	12

RUN#	Rotational	Plunge	Plunge	Dwell
	Speed (rpm)	Depth (mm)	Rate (mm/min)	time (s)
1	1	1	1	1
2	1	2	2	2
3	1	3	3	3
4	2	1	2	3
5	2	2	3	1
6	2	3	1	2
7	3	1	3	2
8	3	2	1	3
9	3	3	2	1

 Table (3) The matrix of L9 orthogonal array

Where n is number of experiments and y is observed response value. The Analysis of variance (ANOVA) test was performed to determine the influence and relative importance of the FSSW process parameters. The purpose of the ANOVA test is to investigate the significance of the FSSW process parameters which affect the tensile shear strength of AA2024-T6 lap joints. The design of experiments, S/N and ANOVA calculations were performed using *Minitab* commercial statistical software.

3. Results and discussion

The results of the means and signal-to-noise (S/N) ratio for the tensile-shear strength are given in Table 4. The main effects of average mean and S/N ratio values of all levels are calculated and listed in Table 5 and 6 respectively. It is clear that a larger S/N ratio corresponds to better quality

128

Optimization of Friction Stir Spot Welding Process Parameters

characteristics. Therefore, the optimal level of process parameter is the level of highest S/N ratio. Based on both mean and S/N ratio, the optimal levels of tensile shear strength at rotational speed, plunge depth, plunge rate and dwell times are level

3, 3, 1 and 3 (2500 rpm, 1.5 mm, 10 mm/min and 10 sec), respectively, as shown in graph and Fig (3,4).

Table (4) The means and signal-to-noise (S/N) ratio for tensile-shear strength

Rotational Speed (rpm)	Plunge Depth (mm)	Plunge Rate (mm/s)	Dwell Time (s)	Sample (1)	Sample (2)	Sample (3)	S/N ratio	Mean
1500	1.00	5	8	2.60	2.55	2.55	8.1863	2.56667
1500	1.25	10	10	3.10	3.32	3.26	10.1641	3.22667
1500	1.50	15	12	4.55	3.29	3.15	10.9426	3.66333
2000	1.00	10	12	4.87	4.28	4.39	13.0498	4.51333
2000	1.25	15	8	3.81	3.72	3.97	11.6622	3.83333
2000	1.50	5	10	6.94	6.97	8.25	17.2863	7.38667
2500	1.00	15	10	4.09	6.86	6.96	14.6992	5.97000
2500	1.25	5	12	5.28	5.61	5.92	14.9405	5.60333
2500	1.50	10	8	8.30	8.13	9.69	18.7187	8.70667

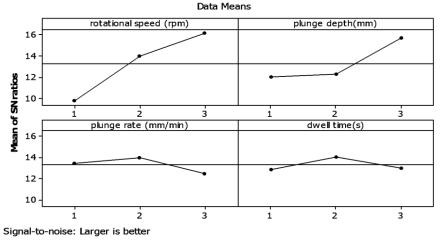
Table (5) The main effects of S/N ratio values of all levels for tensile-shear strength

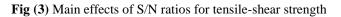
Level	Rotational speed (rpm)	Plunge depth (mm)	Plunge rate (mm/min)	Dwell time (sec)
1	9.76	11.98	13.47	12.86
2	13.99	12.26	12.44	14.05
3	16.12	15.65	12.44	12.98
Delta	6.34	3.67	1.54	1.19

Table (6) The main effects of average mean and of all levels for tensile-shear strength

Level	Rotational speed (rpm)	Plunge depth (mm)	Plunge rate (mm/min)	Dwell time (sec)
1	3.15	4.35	5.19	5.04
2	5.24	4.22	5.48	5.53
3	6.76	6.59	4.49	4.59
Delta	3.61	3.36	0.99	.0.93

Main Effects Plot for SN ratios





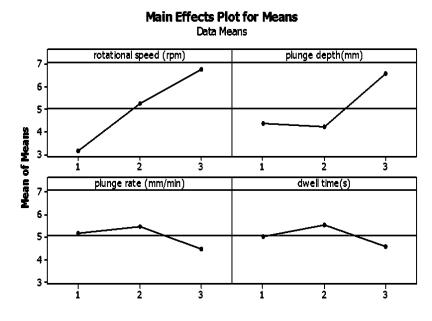


Fig (4) Main effects of means for tensile-shear strength

The ANOVA results for tensile-shear strength of S/N ratio and mean are given in Tables 7 and 8, respectively. The percentage of contribution is the portion of the total variation observed in the experiment attributed to each significant factors and/or interaction which is reflected. The percentage of contribution is a function of the sum of squares for each significant item; it indicates the relative power of a factor to reduce the variation. If the factor levels are controlled precisely, then the total variation could be reduced by the amount indicated by the percentage of contribution. The percentage of contribution of the rotational speed, welding speed, plunge depth, plunge rate and dwell time is shown in Fig (5). It is clear the plunge depth is the most FSSW process parameter that affects the tensile-shear characteristics of AA2024-T6 joints. The rotational speed showed a contribution of 66.69 % of the overall response.

source	DF	Seq SS	Adj SS	Adj MS	Contribution (P, %)
rotational speed	2	62.818	62.818	31.409	66.69427103
plunge depth	2	25.068	25.068	12.534	26.61485540
plunge rate	2	3.711	3.711	1.856	3.939992356
dwell time	2	2.591	2.591	1.295	2.750881216
error	0	*	*	*	
Total	8	94.188			100

 Table (7) ANOVA for S/N, using Adjusted SS for tensile-shear tests

DF=Degrees of freedom, Seq SS=Sequential sum of squares, Adj SS=Adjusted sum of square, Adj MS=Adjusted mean square.

Table (8) ANOVA for mean, using Adjusted SS for tensile-shear tests

source	DF	Seq SS	Adj SS	Adj MS	Contribution (P, %)
rotational speed	2	19.6904	19.6904	9.8452	59.36851754
plunge depth	2	10.6049	10.6049	5.3025	31.97482995
plunge rate	2	1.5601	1,5601	0.7800	4.703856915
dwell time	2	1.3110	1.3110	0.6555	3.95279560
error	0	*			
Total	8	33.1664			100

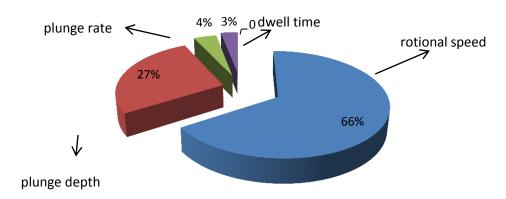


Fig (5) Contribution of each factor on the performance statistics (Influential effects based on percentage distributions)

4. Conclusions

Based the aforementioned results, the following conclusions can be concluded:

- The FSSW process parameters are optimized to maximize the tensile-shear strength of AA2024-T6 lap joints. The optimum levels of the rotational speed, plunge depth, plunge rate and dwell time are found to be 2500 rpm, 1.5 mm,10 mm/min and 10 seconds, respectively.
- 2. The rotational speed can be considered the most influential FSSW process parameter on the tensile-shear strength. It showed a percentage of contribution of 66.69 % of the overall response.
- 3. The plunge depth, plunge rate and dwell time FSSW process parameters showed percentage of contribution of 23%, 4% and 3%, respectively, of the overall response.

5. Acknowledgment

The authors are thankful to Benha University— Faculty of Engineering at Shoubra for providing facilities for carrying out this work.

References

- [1] Joseph R. Davis, "Aluminum and Aluminum Alloys", ASM International, 1993.
- [2] R.S. Mishra and Z.Y. Ma. "Friction Stir Welding and Processing", *Mater. Sci. Eng. R*, 50, pp. 1–78.2005

- [3] G. Pieta, J. dos Santos, T. R. Strohaecker, T. Clarke. "Optimization of Friction Spot Welding Process Parameters for AA2198-T8 Sheets". *Materials and Manufacturing Processes*, 29(8), pp. 37-41, 2014.
- [4] Saleh Alhetaa, Sayed Zayanb, Tamer Mahmoud, Attia Gomaad "Optimization of Friction Stir Spot Welding Process Parameters for AA6061-T4 Aluminum Alloy Plates". American Scientific Research Journal for Engineering, Technology, and Sciences (ASRJETS), 20(1), pp. 244-253, 2016.
- [5] R. Padmanaban, R. Vaira Vignesh, M. Arivarasu, Karthick K. P. and A. Abirama Sundar" Process Parameters Effect on the Strength of Friction Stir Spot Welded AA6061", ARPN Journal of Engineering and Applied Sciences, 11(9), pp. 1819-6608, 2016.
- [6] Yahya Bozkurt, Mustafa Kemal Bilici, "Application of Taguchi approach to optimize of FSSW parameters on joint properties of dissimilar AA2024-T3 and AA5754-H22 aluminum alloys", Materials and Design, 51, pp. 513–521, 2013.
- [7] Mumin Tutar, Hakan Aydin, Celalettin Yuce, Nurettin Yavuz, Ali Bayram, "The optimisation of process parameters for friction stir spotweldedAA3003-H12 aluminium alloy using a Taguchi orthogonal array", Materials and Design, 63, pp.789–797, 2014.
- [8] Y.Rostamiyan, A. Seidanloo, H. Sohrabpoor, R. Teimouri, "Experimental studies on ultrasonically assisted friction stir spot welding of AA6061", Materials and Design, 15(2), pp. 1644-9665, 2014.