ECOLOGICL STUDIES ON SOME PREDATORY INSECTS INHABITING COWPEA PLANTS AT MANSOURA DISTRICT.

Ghanim, A. A.*; A. H. AbdelSalam*; Hala A. K. EL-Serafi*; A. M. Taha** and Omnia F. Hamed **

*Economic Entomology Dept., Faculty of Agric., MansouraUniversity.

ABSTRACT

Experiments were carried out at the farm of Agriculture Research Center of the Faculty Agriculture, Mansoura University during the two successive seasons 2012 and 2013. The obtained results revealed that, six predatory insects inhabiting cowpea plants, these insects namely Coccinella undecimpunctata L., Cydonia vicina nilotica Muls, Cydonia vicina isis Muls, Chrysoperla carnea (Steph.), Metasyrphus corella (F.) and Sphodramantes bioculata (Burm).

The result revealed that, *C.undicimpunctata* had two peaks in the first planting date, three peaks in the second planting date and three peaks in the third planting date during the first season of study. While in the second season of study, this predators recorded four peaks in the first planting date, one peaks in the second planting date and two peaks in the third planting date.

Cydonia vicina isis had two peaks occurred in the first planting date, while in the second planting date had three peaks and the third planting date had three peaks. In The second season of study, C. vicina isis had three peaks in the first planting date, four peaks in the second planting date and three peaks occurred in the third planting date.

Cydonia vicina nilotica recorded two peaks in the first and second planting date respectively. While, four peaks in the third planting date during 2012. Three peaks; four peaks and three peaks during the first; second and third planting date respectively. Chrysopela carnea had two peaks in the first planting date and three peaks in the second planting date and three peaks in the third planting date during the first season of study. On the other hand, three peaks in the first planting date; four peaks in the second planting date and three peaks in the third planting date.

The obtained results cleared that, *M.corella* had two peaks in the first and second planting dates, respectively during the two seasons of study, while the third planting date had three peaks during the two season of study.

Sphadromantis bioculata had two peaks in the first planting date, had three peaks in the second planting date and three peaks in the third planting date during the first season of study. While, in the second season of study had three peaks in the first planting date, three in the second planting date and two peaks in the third planting date.

The effect of the temperature and relative humidity on the population density of the predatory insect inhabiting cowpea plants indicated that combined effect of these factors exerted negative or positive significant correlation in the two seasons of study .The results cleared that temperature and relative humidity affected greatly on the population density predatory insect inhabiting cowpea plants.

Keywords: cowpea plants, predatory insects, weather factors

^{**} Plant protection Res. Institute, Agric. Research center, Dokki, Giza.

INTRODUCTION

Cowpea (Vigna unguiculata L.) is one of the most important food legumes all over the world. It plays a food role in various industries and nutritional aspects for people. It is an excellent alternative source of protein. The area under cultivation in Egypt steadily expended about 73022(According to General administration for statistic 1977)the most serious insects attacking cowpea plants are the white fly Bemisia spp. aphid species, green stink bug, Nezara viridula L., Cosmlyce boeticus L.; Empoasca lybica Berg and Thrips tabaci Linderman (Hesham et al., 2009; Shukla et al., 2009 and Nagamallikadevi et al., 2013). Today, biological control is an important component of integrated pest management (IPM) programs for Agriculture as well as for urban environment. Therefore, Techniques for mass production of some predators may be relatively help in solving the problem of insect pests on cowpea plants and reduce the hazard of pesticides to human and environment in world (Symondson et al., 2002). Generalist insect predators are frequently abundance in annual crops including vegetable crops and have been identified as important in suppression populations of damaging insects (Rosenheim et al., 1995). Several studies drew attention to the importance of the beneficial insects and their population densities in different parts of the world (Al-Eryan et al., 2001; Clarie et al 2004; Jian et al., 2004; Taleb and Sader 2007) The effect of some weather factors on certain beneficial insects were studied by several investigators in different parts of the world (Abdl El-Salam et al., 2002 and Jian et al., 2004). Therefore, the objective of the current study were to investigate the main predatory insects inhabiting cowpea plants, the effect of some weather factors on the population density of these insects

MATRIALS AND METHODS

Survey and population density of the main predatory insects inhabiting cowpea plants:-

The experiments were carried out at the farm of Agriculture Research Center of the Faculty Agriculture, Mansoura University. Cowpea verity kream7 was sown during a period of two successive seasons, the samples date started from March 29th to Jun 14th in the first planting date, from April 14th to June 16 in the second planting date and from April 28th to July 7th during 2012 and 2013 seasons respectively. The experimental area was about half feddan divided into four replicated. The normal agriculture treatment of land preparation, Irrigation, mechanical were done. Two methods were used for estimating the population abundance. The first method was sweep net (30, cm diameter, 50cm deep) was used for collecting flying insects from cowpea plants, 40 double stokes were taken across the two diagonals of the field at weekly intervals. The second method was direct counting, twenty random cowpea leaves per plots were examined weekly intervals after ten days from plantation and placed in plastic bags for inspection in the laboratory. The immature stages of predatory insects were

reared containing fresh food and kept under laboratory conditions till emergence of adult for identification. Collected specimens were preserved in 70% alcohol for classification and identification. Samples were identified by the classification Research Department at the Plant Protection Research Institute.

Influence of some weather factors on the activity of the predatory insects:-

The meteorological data (temperature as well as the relative humidity) were recorded at each inspection date. Records were obtained from the Meteorological station at Mansoura. The weekly figures of these weather factors were calculated simple correlation coefficients related with the weekly catch of the predatory insects were done to study the possible influence of these weather variables on the population density of the main predatory insects habiting cowpea plants.

Subjected for one way analysis variance (ANOVA) and the mean were calculated using Dancan's Multiple Range test (Cohort softwere2004)

RESULTS AND DISCUSSION

Survey the main predatory insects inhabiting on cowpea plants by using sweep net:

As shown as in Table (1) the predator *C.undicempunctata* recorded the highest seasonal abundant during the first season 2012 and represented by 31(24.6%), 89 (23.4%) and 110 individuals (23.7%) in the first planting date, in the second planting date and in the third planting date, respectively. Meanwhile, *C.carnea* came in the second category 30(23.8%), 72 (19.4%) and 106 individuals (22.9%) in the three planting dates respectively.

Table (1) Numbers and percentages of the predators inhabiting cowpea by sweep net during season 2012 and 2013 at Mansoura district

seasons	2012						2013					
Predatory	First planting date		Second planting date		Third Planting date		First Planting date		Second planting date		Third planting date	
insects	No.	%	No.	%	No.	%	No.	%	No,	%	No	%
C.undicempunctata	31	24.6	89	23.4	110	23.7	34	25	40	19.6	93	22.8
C.Vicina isis	14	11.1	50	12.8	59	12.7	13	9.6	27	13.2	48	11.8
C,Vicina nilotica	22	17.5	53	14.5	62	13.4	20	14.7	32	15.7	44	10.8
C. carnea	30	23.8	72	19.4	106	22.9	36	26.5	46	22.5	95	23.3
M. corella	15	11.9	62	12.8	50	10.8	19	14	25	12.2	47	11.6
S.bioculata	14	11.1	53	17.1	76	16.5	14	10.3	25	16.7	80	19.7
Total	126	100	351	100	463	100	136	100	240	100	407	100

Data obtained in Table (2) the predator *C.carnea* recorded the highest seasonal abundant during the first season 2012 and represented by 36(26.5%), 46 (22.5%) and 95 individuals (23.3%) in the first planting date, in

the second planting date and in the third planting date, respectively. Meanwhile, *C.undicempunctata* came in the second category 34 (25.0%), 40 (19.6%) and 93 individuals (22.8%) in the three planting dates respectively.

Seasonal abundance of certain predatory insects inhabiting cowpea plants:

Data presented in Fig. (1) revealed that, the population density of *C.uncimpunctata* caught by sweep net in the three planting dates during the first season 2012. In the first planting date two peaks were occurred in the second week of April and in the second week of May, in the second planting date had three peaks occurred in the second week of April; in the last week of April and in the second week of June. In the third planting date three peaks had occurred in the last week of May; in the second week of June and in the last week of June, during the first season of study,

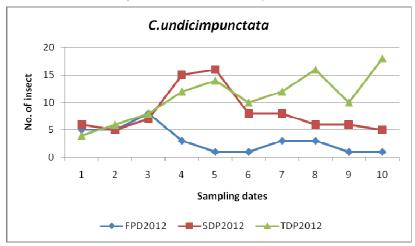


Fig.(1) Population density of *C. undicimpunctata* inhabiting cowpea plants(three planting dates) caught by sweep net during the first season of study at Mansoura district

Data obtained in Fig. (2) indicated that, three peaks had occurred in the last week of March; in the second week of April and in the second week of May in the first planting date. While, one peak was occurred in the third week of May; in the third planting date two peaks were occurred in the last week of May and the second week of June in the second season of study. Data presented in Fig. (3) revealed that, the population density of *C. vicina isis* caught by sweep net during the first season of study. Two peaks were occurred in the last week of April and the second week of May in the first planting date. On the other hand, three peaks in the second planting date occurred in the third week of Aril; in the second week of May and in the second week of June. In the third planting date, three peaks were occurred in the first week of May; in the last week of May and in the last week of June, during the second season of study.

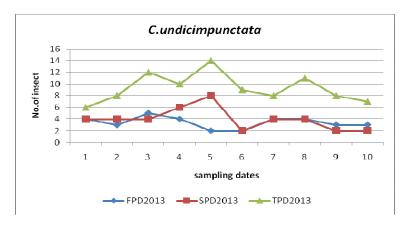


Fig.(2) Population density of *C.undicimpunctata* inhabiting cowpea plants(three planting dates) caught by sweep net during the second season of study at Mansoura district

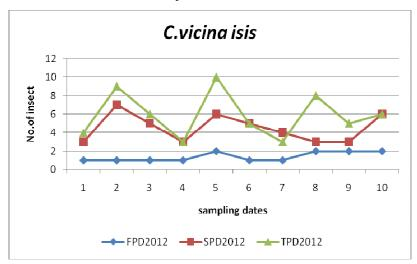


Fig.(3) Population density of *C. vicina isis* inhabiting cowpea plants(three planting dates) caught by sweep net during the first season of study at Mansoura district

Data illustrated in Fig. (4) indicated that, three peaks were occurred in the first week of April; in the last week of April and in the second week of May. While in the second planting date, four peaks were occurred in the second and the last week of April; in the third week of May and the first week of June. in the third planting date three peaks were occurred in the second week of May; in the first week of June and in the third week of June.

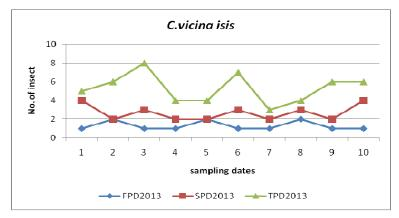


Fig.(4) Population density of *C. vicina isis* inhabiting cowpea plants(three planting dates) caught by sweep net during the second season of study at Mansoura district

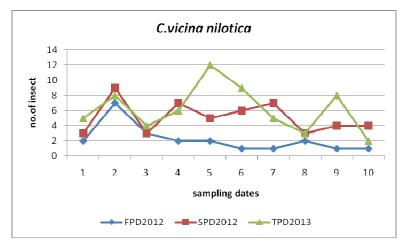


Fig.(5) Population density of *C. vicina nilotica* inhabiting cowpea plants(three planting dates) caught by sweep net during the first season of study at Mansoura district

Data presented in Fig. (5) indicated that, the population density of *C. vicina nilotica* caught by sweep net during the first season of study, two peaks were found in the first week of April and in the second week of May during in the first planting date. In the second planting date, three peaks were occurred in the third week of April; in the first week of May and the last week of May. In the third planting date, three peaks were occurred in the first week of May; in the last week of May and in the third week of June.

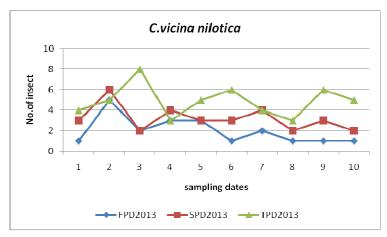


Fig. (6) Population density of *C. vicina nilotica* inhabiting cowpea plants (three planting dates) caught by sweep net during the second season of study at Mansoura district

Data presented in Fig (6) indicated that, the population density of *C. vicina nilotica* caught by sweep net during the second season of study. In the first planting date three peaks were occurred in the first week of April; in the third week of April and in the second week of May. While the second planting date, four peaks were occurred in the third week of April; in the first week of May; in the last week of May and in the second week of June. in the third planting date, three peaks were occurred in the second week of May; in the first and in the third week of June.

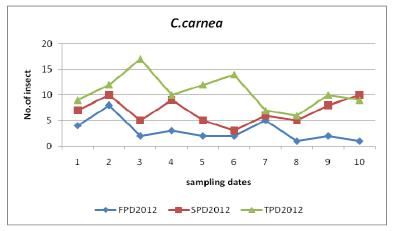


Fig.(7) Population density of *C. carnea* inhabiting cowpea plants (three planting dates) caught by sweep net during the first season of study at Mansoura district

Data presented in Fig. (7) revealed that, the population density of *C.carnea* caught by sweep net during the first season of study, in the first planting date four peaks were occurred in the first week of April; in The third week of April; in the second week of May and in the last week of May. While the second planting date, four peaks were occurred in the third week of April; the first week of May; the last week of May and the second week of June. in the third planting date, three peaks were occurred in the second week of May; the first week of June; the third week of June.

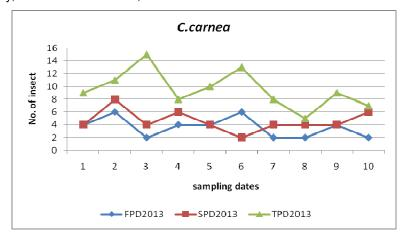


Fig.(8) Population density of *C. carnea* inhabiting cowpea plants(three planting dates) caught by sweep net during the second season of study at Mansoura district

Data obtained results in Fig. (8) revealed that, the population density of *C.carnea* caught by sweep net during the second season of study. In the first planting date, three peaks were occurred in the first week of April; the last week of April and the last week of May. While the second planting date, three peaks were occurred in the third week of April; in the first week of May and in the second week of June. In the third planting date, three peaks were occurred in the second week of May; in the first week of June and in the third week of June.

Data obtained results in Fig. (9) revealed that, the population density of *S.bioculata* caught by sweep net during the first season of the study. In the first planting date, two peaks were occurred in the second week of April and in the first week of May. In the second planting dates, three peaks occurred in the third week of April; in the third week of May and in the second week of June. In the third planting date, three peaks occurred in the first week of May; in the first week of June and in the third week June.

Date illustrated in Fig. (10) showed that, the population density of revealed that, the population of density *S.bioculata* caught by sweep net during the second season of the study. Three peaks were occurred in the last week of March; in the third week of April and in the first week of May, in

the first planting date. While the second planting date, three peaks were occurred in the third week of April; the third week of May and the first week of first week of June. in the third planting date, two peaks were occurred in the first week of May and the third week of June.

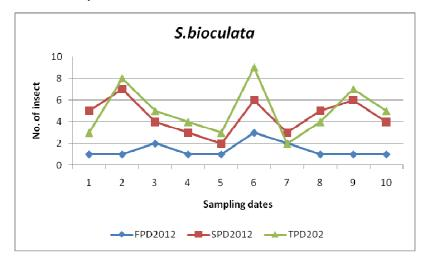


Fig.(9) Population density of *S. bioculata* inhabiting cowpea plants(three planting dates) caught by sweep net during the first season of study at Mansoura district

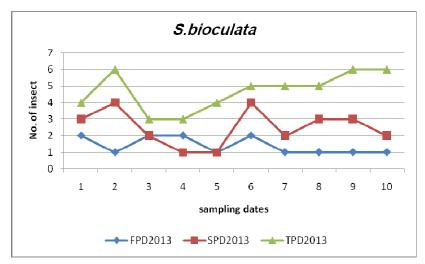


Fig.(10) Population density of *S.bioculata* inhabiting cowpea plants(three planting dates) caught by sweep net during the second season of study at Mansoura district

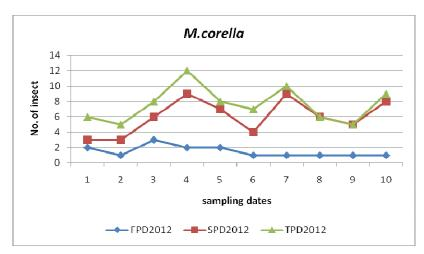


Fig.(11) Population density of *M. corella* inhabiting cowpea plants(three planting dates) caught by sweep net during the first season seasons of the at Mansoura district

Data obtained results in Fig. (11) indicated that, the population density of *M.corella* caught by sweep net in the first season of study. In the first planting date, two peaks were occurred in the last week of March and the second week of April. In the second planting date, two peaks were occurred in the first week of May and the last week of May. In the third planting date, three peaks were occurred in the last week of April; in the second week of May and in the second week of May.

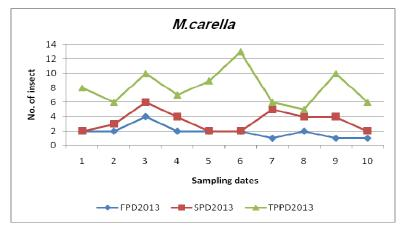


Fig. (12) Population density of *M. corella* inhabiting cowpea plants (three planting dates) caught by sweep net during the second season of study at Mansoura district

Data presented in Fig. (12) revealed that, the population density of *M.corella* caught by sweep net in the second season of study. In the first planting date, two peaks were occurred in the second week of April and in the third week of May. In the second planting date two peaks were occurred in the last week of April and in the last week of May. On the other hand the third planting date, four peaks were occurred in the last week of April; in the second week of May; in the first week of May and in the third week of June.

Effect of certain weather factor on the population density of the main predatory insects inhabiting cowpea plants.

The date summarized in Table (2,3,4) cleared that, the relationship between the weekly numbers of some predatory insects and the temperature and relative humidity components, the obtained results revealed that both temperature and relative humidity exerted positive or negative effect varying from slight to significant on the population density of these insect species.

Table (2) simple correlation coefficient the catch numbers of some predatory insects inhabiting cowpea plants and the temperature and relative humidity during the first planting date.

uuto:										
seasons		۲.	1 7		7.17					
Weather factors Predatory insect		T. min	T. avr	Mean RH%	T. max	T. min.	T. avr.	Mean RH%		
C.undcimpunctata	0.149	0.2039	-0.1175	-0.304	-0.186	-0.0838	-0.1931	0.5232		
C.vicina sis	-0.470	-0.314	-0.0114	0.5061	-0.195	0.07637	-0.2127	0.0947		
C.vicinanilotica	-0.200	-0.269	0.56189	0.0313	-0.251	0.02712	-0.3971	0.2360		
m.corella	0.1757	0.0868	-0.2863	-0.018	-0.199	0.14000	-0.3606	-0.3796		
C.carnea	0.1954	0.2146	0.07581	-0.650*	-0.533	-0.325	-0.48329	0.17362		
Sbioculata	0.4079	0.1769	0.10412	-0.281	-0.429	-0.4298	-0.56124	0.17646		

Table (3): Simple correlation coefficients between the catch numbers of some predatory insects inhabiting cowpea plants, and the temperature and relative humidity during the second planting date by sweep net.

Seasons			2012		2013				
weather Factors predatory insects		Tmin	Tvar	RH% var	Tmax	Tmin	Tvar	mean RH%	
C.undcimpunctata	0.1213	-0.2378	-0.4607426	0.225268	-0.2386	-0.3492	-0.2567	-0.1052	
C.vicinaisis	-0.3771	-0.1331	0.3313682	-0.232	0.1963	0.17616	-0.0498	0.3906	
C.vicinanilotica	-0.0238	-0.0238	-0.07377	0.126146	-0.5976	-0.5449	-0.4107	-0.0527	
C.carnea	-0.5019	-0.106	0.007426	-0.19038	-0.4104	-0.3447	-0.3447	0.0962	
M.corella	-0.378	-0.186	0.3584711	-0.218549	0.1406	-0.0076	-0.0076	0.45497	
S.bioculata	0.2484	0.115	-0.5407	0.402873	-0.2799	-0.2310	-0.0275	-0.0760	

Coccinella undicimpunctata showed that no significant effect on the population density of this insect with relative humidity parameter and temperature parameter during 2012 and 2013 caught by sweep net during the first and the second planting dates, while the third planting date had significant effect on the population density of this insect with relative humidity. Cydonia vicina isis had no significant effect on population density of this insect with relative humidity parameter and temperature parameter during 2012 and 2013 caught by sweep net

Cydonia vicina nilotica had no significant effect on population density on this insect with temperature parameter and relative humidity parameters during 2012 and 2013 three planting dates caught by sweep net.

Table(4): Simple correlation coefficients between the catch numbers of the main predatory insects inhabiting cowpea plants, and the temperature and relative humidity during the third planting date by sweep net

seasons Weather		20)12		2013				
Factors Predatory insects	Tmax	T.min	Tvar	RH%var	T.max	Tmin	Tvar	RH%var	
C.undcimpunctata	0.3665	0.1762	0.2543447	-0.257	0.21492	-0.0279	0.1444	0.6754*	
C.vicinaisis	-0.1073	0.1134	-0.145470	0.1731	0.17005	-0.0360	0.1700	-0.232	
C.vicinanilotica	-0.0140	0.31270	0.0328154	0.0487	0.17005	-0.0360	-0.2905	-0.232	
Ch.carnea	-0.2825	0.0502	-0.08524	0.2057	0.24281	-0.2602	-0.3257	0.1163	
M. corella	-0.4121	-0.3684	-0.136759	0.4357	0.27128	0.4941	0.18418	-0.4317	
S.bioculata	0.4141	0.2848	0.29442	-0.362	0.327979	0.12197	0.09913	0.06371	

Chrysopela.carnea had no significant effect on population density of this insect with temperature parameter and relative humidity parameters during 2012and 2013 three planting dates caught by sweep net.

Metasyphus corella had no significant effect on population density of this insect with temperature parameter and relative humidity parameters during 2012 and 2013 three planting dates caught by sweep net.

Sphadromantis bioculata had no significant effect on population density of this insect with temperature parameter and relative humidity parameters during 2012 and 2013 three planting dates caught by sweep net.

REFERENCES

Abdl El-salam,A.H.; N.F.Abdl El-Baky and H.A.El-serafi (2002). Augmentative release of combination od CoCCinellid predators forbilogical control of insect pests on ertain vegetable rops in green houses 2nd int. conf. plant protection research institute Cairo Egypt, 366-372

- Al-Eryan,M.A.S.; A.A.Zaitoom and H.A.Rezk(2001). the use of *coccinella undecimpunctata* L. (Coleoptera, Coccinellaidea) against *Aphid gossypii* (Homoptera: Aphididea) on Okra plants. Alex. J. Agric. Res. 46(1) 107-114.
- Claire, E.R.; J.o. Neil, B.Fox and D.S.A. Landis(2004). Soybean aphid predators and their use integrated pests management. Ann. Entomol. Soc. Am. 97:240-248
- Cohort softwere.(2004).Costat.www.cohort.com.Montery.California U.S.A.
- Hasham,M.S;AbdElsamad,A.A; Salah,A.A.A.(2009) . Monitoring and seasonal abundances of the leafhopper; Empoascadecipiens (Paoil), Empoassadecedens (Paoil) and their associated on some leguminous vegetable crops in Egypt.Egypt.J.Biol pest control;2009.2,105-114.4ref
- Jian L.; W.U.Kongming; K.R.Hopper and R.zhao (2004). Population dynamics of Aphis glycines (Hemiptera: Aphididae) and its natural enemies in soybean in north China. Ann. Entomol. Soc.America 97:235:239.
- Nagamallikadevi, M.; Undirwade, D.B.; Reddy, B.N. (2013). Feeding potential of Malladaboninensis (Neoptera: chysopidae) on phid and Neonate noctuids. current Biotica; 2012.6:3,356-363.14 ref.
- Rosenheim, J.A; H.K.Kaya; L.E.Ehler; J.J.Marios and B.A.Jaffee (1995). Interguild predation among biological control agents; theory and evidence. Biol. Control 5:303-335.
- Shukla, N.P.;patel G.M.; patel P.S. (2009).Succession of important insect pests and natural enemies in cowpea.currentBiotica; 2009.3:1,52-58 4 ref.
- Symondson ,W.O.C.;K.D.sunderland and M.H.Green stone(2002).can generalist predators be effective bio-control agent. Ann.Rev.Entomol., 47:561-594.
- Taleb, M.A. and M.A. Sader(2007). Redation of insect predators in suppressing red mite, *Teteanychus bioculatus* attacking Margie. J.agric.Rural.Dev. 5(1, 2) 98-104.

دراسات ايكولوجية على اهم المفترسات الحشرية الموجودة على نبات اللوبيا بمنطقة المنصورة

عبدالبديع عبد الحميد غانم*, عادل حسن عبدالسلام*, هالة أحمد كامل الصيرفى*, احمد محسن طة** و أمنيه فيصل حامد**

*قسم حشرات الإقتصادية - كلية الزراعة - جامعة المنصورة

** معهد البحوث وقاية النباتات - مركز البحوث الزراعية - الدقى - الجيزة

أجريت تجارب حقلية خلال موسمين متتالين 1.17 و1.17 في مزرعة مركز التجارب والبحوث الزراعية — كلية الزراعة جامعة المنصورة, اظهرت النتائج أن أهم المفترسات الحشرية المصاحبة للأفات الحشرية على نبات اللوبيا خلال موسمى الدراسة كالتالي أبو العيد ذو الأحدى عشر نقطة , أبو العيد الأسود , أبو العيد السمنى , أسد المن , ذبابة السرفس , فرس النبى الكبير ذو البقعتين . . . Coccinella undecimpunctata L كان له ذروتين خلال ميعاد الزراعة الأول , وثلاثه خلال الميعاد الزراعى الثانى , اما اليعاد الثالث فكان له تلاث ذروات في موسم الدراسة الأول . بينما موسم الزراعة الثانى فكان له تلاته في ميعاد الزراعة الأراعة الثانى واثنين في ميعاد الزراعة الثالث.

كان له ذروتين خلال الميعاد الزراعة الأول كان له ذروتين خلال الميعاد الزراعة الأول والثانى بينما كان له أربعة ذروات فى ميعاد الزراعة الثانى خلال الموسم الاول بينما كان فى الموسم الثانى كان له ثلاث ذروات خلال ميعاد الزراعة الأول والثالث وذروتين فى ميعاد الزراعة الثانى.

فى موسم الدراسة الأول كان له أربعة قمم فى Chrysoperla carnea (Steph.) ميعاد الزراعة الأول والثانى وثلاث قمم فى ميعاد الزراعة الثالث .وفى موسم الدراسة الثانى كان له ثلاث قمم خلال التلات مواعيد للزراعة .

اما(F.) ما الميعاد الذراعة الأول فكان له ذروتين خلال ميعاد الزراعة الأول والثانى اما الميعاد الثالث فكان له ثلاث ذروات في ميعاد الزراعة الثانى في موسم الزراعة الاول. اما الموسم الثانى فكان له ذروتين خلال ميعاد الزراعة الأول والثاني واربعة خلال الميعاد الثالث في موسم الزراعة الثاني.

فكان له ذروتين في ميعاد الزراعة Sphodramantes bioculata (Burm). الأول , وثلاث ذروات في ميعاد الزراعة الثاني والثالث في موسم الدراسة الاول . بينما في موسم الدراسة الثاني فكان له ثلاث ذروات في ميعاد الزراعة الأولو الثاني ,وذروتين كان في ميعاد الزراعة الثالث.

اكدت نتائج التحليل الاحصائى أن معامل الإرتباط بين دراجات الحرارة والرطوية والتعداد الأسبوعى للمفترسات الحشرية كان له تأثير معنويا اما سالباً أو موجياً على تعداد هذة الحشرات, وأوضحت النتائج أن درجات الحرارة والرطوبه كانت لها تأثير كبير على تعداد المفترسات الحشرية على نبات اللوبيا.