

Plant Production Science

http:/www.journals.zu.edu.eg/journalDisplay.aspx?Journalld=1&queryType=Master



EFFECT OF WATER STRESS AND FERTILIZATION ON COTTON PRODUCTIVITY UNDER CALCAREOUS SOIL CONDITIONS

Mahmaud A. Gomaa^{1*}, A.E. Ibrahim¹, M.A. Emara² and A.A. Kattosh²

1. Plant Prod. Dept., Fac. Agric. (Saba Basha), Alex. Univ., Egypt

2. Agron. Dept., Cotton Res. Ins., Agric. Res. Cent., Giza, Egypt

Received: 13/02/2019; Accepted: 25/02/2019

ABSTRACT: Two field experiments were carried out at the Farm of Nubaria Agricultural Research Station, Agricultural Research Center (ARC), Giza, Egypt, representing the newly reclaimed desert land of North West, Egypt in Nubaria, which located at 46 Km South West of Alexandria city to study the effect of irrigation regimes and NPK fertilization, earliness parameters, seed cotton yield, its components of Egyptian cotton (Gossypium barbadense L.) cultivar Giza 94 was used which represent long staple Egyptian cotton category in the two summer growing seasons of 2017 and 2018. The experimental design was a split-split plot with four replications, where the irrigation regime treatments were allocated to the main plots and the sub-main plots included NPK fertilization, while foliar application treatments were taken place in sub-sub plots, where irrigation regimes were irrigation at 50% depletion of available soil moisture. (11), irrigation at 70% depletion of available soil moisture (I2) and irrigation at 90% depletion of available soil moisture (I3). While NPK-fertilizer rates were 100% of NPK recommended doses (75 kg N, 31 P₂O₅ and 48 K₂O/fad.), 75% of NPK recommended doses (56.3 kg N, 23.3 P₂O₅ and 36 K₂O/fad.) and 50% of NPK recommended doses (37.5 kg N, 15.5 P₂O₅ and 24 K₂O/fad.). Foliar application treatments were control (water), potassium silicate (two times at the rate of 1 kg/fad., before flowering and two weeks later), extractable mixed of algae, amino acids and micronutrients (two times at the rate of 1 L/fad., before flowering and two weeks later).The results revealed that growth and yield attributes of cotton were affected by water stress under NPK fertilization and foliar application, in this respect the highest value of growth, yield characters were achieved under irrigation regime (50% depletion of available soil moisture) and recommended dose of NPK and foliar application of Algal extracts + amino acids + micronutrient) under Nubaria conditions.

Key words: Egyptian, cotton, water stress, NPK, yield, and its components.

INTRODUCTION

Cotton area and production are decreasing from one year to another. In Egypt, it is cultivated in an area of 170.000 fad., with a yield of 6.75 kentars/fad. Cotton area was about 6.832 and 4.738 faddans in West Nubaria Region and Alexandria Governorate, respectively. However, it is cultivated in 81.13 million acres with average yield of 644 Lbs/acre in the world (FAO, 2016).

Water is a vital factor for plant growth, development, productivity and quality. So,

irrigation level affected significantly cotton plants, with plant height in a range from 56.8 to 105.5 cm. **Hussein** *et al.* (2011) found deficit irrigation at around 80% of full irrigation had the potential to save water and could be a proper irrigation level for producing cotton in arid areas. The close irrigation interval (every 15 days) increased number of days from planting to first flower, days to first opened boll and boll age and consequently decreased earliness percentage as compared to wide irrigation interval (every 21 days). They added that irrigation every 21 days gave the highest mean

^{*} Corresponding author: Tel. : +2010076157373 E-mail address: a.kattash@yahoo.com

value for each of boll weight and seed cotton yield/faddan (Beheary *et al.*, 2012).

Irrigation and N fertilization affected growth and yield characters of cotton. The highest seed cotton yield (5707 kg/ha) was reached with 130% ETc and 210 kg N/ha. The highest N agronomic efficiency was recorded at 140 kg N/ha. The 70% ETc treatment revealed significant benefits in terms of irrigation water savings, with seed cotton of 0.587 kg/m³, indicating the possibility of irrigation use to deficit under water scarcity conditions (**Zonta et al., 2016**).

Cotton growth, yield and maturity are greatly influenced by NPK fertilizers application which increases yield and yield components and fiber quality (Xia et al., 2013; Adnan et al., 2017; Wajid et al., 2017). Also, Policepatil et al. (2009) revealed that increased NPK fertilization to cotton may result in more accumulation of photosynthetic assimilates that resulted in higher fruit weight. Also, several studies were done to evaluate the response of cotton to different NPK levels, Seadh et al. (2012) and Hamoda et al. (2014) found that the growth traits and yield increased with increasing rates of NPK. However, Srinivasan (2007) and Emara et al. (2015) revealed that the high NPK fertilizer level did not exhibit any significant effect on fiber properties. Elhamamsey et al. (2016) reported that among fertilization rates, maximum number of opened bolls/plants, boll weight and yield/ fad., were recorded with using of high fertilizer rates.

Seed cotton yield significantly enhanced by increasing N application rate. The highest seed cotton yield (4363 kg/ha) was recorded in a case of 200 kg N/ha treatment and there was no significant difference between 200 and 300 kg N/ha treatments (Singh et al., 2010). Awad (2012) studied the effect of full recommended doses of NPK (75 kg N, 31 kg P₂ O₅ and 48 kg K₂O/faddan) vs. seven bio-fertilizer + half the amount of the recommended doses of NPK $(37.5 \text{ kg N}, 15.5 \text{ kg P}_2\text{O}_5 \text{ and } 24 \text{ kg K}_2\text{O}/\text{faddan})$ on cotton yield, they found that there were significant effects (P < 0.05) due to mineral biofertilization treatments on all plant growth attributes, all earliness parameters, all yield components expect number of plants at harvest/ faddan, lint (%), fiber length in both seasons and

fiber strength and fiber fineness, only in one season. They added that the interaction effects was significant for the most of characteristics, it is obvious that application of Microbein and Potassiomage bio-fertilizers with half the amount of the recommended doses of N, P and K under the high level of farmyard manure (F Y M) significantly increased yields of seed cotton/ faddan (9.32 and 7.89 kentars) in both seasons, respectively Dry matter yield, number of opened bolls/plant, boll weight, seed index, lint index, seed cotton yield/plant, seed cotton and lint yield/ha and earliness of harvest were increased with the application of K, Zn and P (Sawan, 2014).

Phosphorus (P) is an essential nutrient required for structural and metabolic functions. It is mobile element in the plant as that young leaves or developing bolls can be nourished from the labile P of older tissues; *i.e.*, P is redistributed from older to younger parts (Cox and Barnes, 2002; Crozier *et al.*, 2004). P-is the second nutrient in cotton production after nitrogen. It is a constituent of cell nuclei, essential for cell division and development of meristematic tissue (Russell, 2001) and has known effect on photosynthesis as well as synthesis of nucleic acids, proteins, lipids and other essential compounds (Guinn, 1984; Taiz and Zeiger, 1991).

Potassium (K) is essential for the growth and development of cotton crop. It is vital for many of the enzyme systems in plants. Potassium enhanced water efficiency, affects the speed of value almost all plant biological systems, and affects fiber properties such as micronair, length, and strength. In addition, K also plays a significant role in photophosphorylation, turgor maintenance, photoassimilate transport from source tissues via phloem to sink tissues, stress tolerance and enzyme activation in plants. Crops translocate potassium to all parts of plant and in turn yield per plant is increased. The uptake of potassium increases during early boll set with some 70% of total uptake occurring after first bloom (Ashfaq et al., 2015). K-treatments had a significant effect on plant height at harvest, No. of sympodia/plant, and first sympodia/position. There was a significant effect on days to first flower appearance as well as to first opened boll, number of opened bolls/plant, boll weight, seed cotton yield per plant and per fad. Foliar spray of 2.4 kg K₂O/fad., three times at squaring, start and peak of flowering stages, respectively, significantly increased No. of opened bolls/ plant, boll weight, seed cotton yield/plant and seed cotton yield/fad (**Abou-Zaid** *et al.*, **2009**).

Algae extracts has beneficial effects on growth and stress adaptation. Algal extracts and other compounded mixtures have properties beyond basic nutrition, often increasing growth and stress tolerance. Non-pathogenic bacteria capable of colonizing roots and the rhizosphere also have a number of positive impacts. These impacts included higher yield, increased nutrient uptake and use, increased photosynthetic activity, and resistance to biotic and abiotic stresses (Van Oosten et al., 2017). The seaweed extract (SWE) has recently gained much confirmation as foliar application for inducing faster growth and yield of plants (Dwivedi et al., 2014). Use of seaweed extracts has gained popularity due to their potential use inorganic and sustainable agriculture (Layek et al., 2015). SWE have been largely used for similar purposes. SWE increased fresh weight, and dry weight in spinach plants under drought stress with some adverse effects on the nutritional value through reduced ferrous ion chelating ability (Xu and Leskovar, 2015). Foliar application of potassium silicate can provide reduction in water stress effects. Its application resulted in reduction from 32,7% to 21.6% in the number of eggs laid on papaya from 29.5% to 14.1% (Silveira, 2013). Potassium silicate $(K_2O_4SiO_2)$ caused very good results to improve the growth and yield of plants under water and saline stress conditions (Salim, 2014).

The best concentrations of macronutrients were obtained by the algal extract or the higher dose of the micronutrient fertilizer. However, the best uptake, nutrient balance and dry matter accumulation was recorded by combined algal extract and micronutrient fertilizer treatment (Shaaban et *al.*, 2010). Application of micronutrients like iron and zinc each at 50 kg/ha recorded the highest mean values of seed cotton yield (Mamatha and Ramesh, 2015).

The objective of this study was to investigate the effect of irrigation regimes and NPK fertilization and their interaction on growth, yield and its components of Egyptian cotton.

MATERIALS AND METHODS

Two field experiments were carried out at the Farm of Nubaria Agricultural Research Station, Agricultural Research Center (ARC), Giza, Egypt, representing the newly reclaimed desert land of North West, Egypt in Nubaria, which located at 46 Km South West of Alexandria city, the station coordinates are at 30^{0} 45⁻ N latitude and 29^{0} 30⁻ E longitude, it has an elevation of about 21 meters above the sea level. The present investigation was carried out to study the effect of irrigation regimes and NPK fertilization on, earliness parameters, seed cotton yield and its components of Egyptian cotton (*Gossypium barbadense* L.) Giza 94 cotton cultivar during 2017 and 2018 seasons.

Egyptian clover Barseem (*Trifolium alexandrinum* L.) was the preceding crop in the two seasons, which was removed after two cuttings before bloughing. Barseem is a favorite crop before summer sowings especially, in newly reclaimed or calcareous soils.

Some physical and chemical analyses of the soil at the experimental Farm in Nubaria Agricultural Research Station is given in Tables 1 and 2 according to Chapman and partt (1978) and Page et al. (1982). In both seasons, the soil texture was sandy loam, low content of organic matter, very high calcium carbonate and non-saline. The available amounts of macro elements were moderate for nitrogen, low for phosphorus and potassium. Regarding, available amounts of micro-nutrients Fe, Cu and Mn were of medium levels in the soil, while Zn and B existed in moderate amount. Initial soil physicochemical characteristics of the surface layer (0 - 40 cm) for the two experimental seasons were determined and recorded in Tables 1 and 2. Soil layer to 40 cm had a light texture of sandy loam with high content of total CaCo₃ (%) was 21.94 and 22.13% in 2017 and 2018 seasons, respectively, Soil pH around alkalinity ranged between 8.23 and 8.22. Soil of both seasons were non-saline (EC 1.84 and 1.79 dS/m) with low available NPK and organic matter content (0.25 and 0.27%) indicating their deficient fertility status. Soil moisture while available water was about 21.40% content to 40

Experimental	Soil	Mech	anical ar	nalysis	Soil texture	Soil moisture (%)		%)
year	depth (cm)	Sand (%)	Silt (%)	Clay (%)	-	Field capacity	Wilting point	Available water
2017	0-40	57.67	24.11	18.22	Sandy loam	36.12	14.71	21.41
2018	0-40	57.13	23.93	18.94	Sandy loam	35.91	14.51	21.40

Table 1. Some physical properties of the experimental site for the two seasons of 2017 and 2018

Table 2. Some chemical properties of the experimental site for the two seasons of 2017 and 2018

Experimental year	Soil depth (cm)				0	Available macronutrients		Total N (%)	
					_	Ν	Р	K	
2017	0-40	1.84	8.23	21.94	0.25	37.9	4.7	87	0.13
2018	0-40	1.79	8.22	22.13	0.27	39.3	5.1	93	0.14

cm was moderately to low, field capacity ranged between 36.12 and 21.4 for the two experimental seasons, respectively (Page *et al.*, 1982).

The experimental design was a split-split plot with four replications, where the irrigation regimes treatments were allocated to the main plots and the sub-main plots included NPK fertilization, while foliar application treatments were taken place in sub-sub plots. The treatments were as follows:

1- Irrigation regimes (Main plots):

254

- 11 Irrigation at 50% depletion of available soil moisture.
- I2 Irrigation at 70% depletion of available soil moisture.
- 13 Irrigation at 90% depletion of available soil moisture.
- 2- NPK- fertilization (Sub-main plots):
- F1 100% of NPK recommended doses (75 kg N, 31 P_2O_5 and 48 $K_2O/fad.).$
- F2 $\frac{75\%}{N,\,23.3}$ p2O5 and 36 K2O/fad.).
- F3 50% of NPK recommended doses (37.5 kg N, 15.5 P_2O_5 and 24 K_2O/fad).
- 3- Foliar application treatments (Sub-sub plots):
- T1 Control (water).

- T2 Potassium silicate (two times at the rate of 1 kg/fad., before flowering and two weeks later).
- T3 Extractable mixed of algae, amino acids and micronutrients (two times at the rate of 1 L/fad., before flowering and two weeks later).

The area of sub- sub- plot was 16.25 m^2 , in both seasons. Each sub sub plot was consisted of five ridges, 0.65 m apart and 5 m long each and a distance of 25 cm between hills.

The cotton plant seeds of Egyptian long staple cotton cultivar Giza 94 (*Gossypium barbadense* L.) at the rate of 30 kg/fad., were planted on 1^{st} and 10^{th} May in 2017 and 2018 seasons, respectively. Before the second irrigation, plants were thinned to two vigorous seedlings per hill. Hand hoeing was carried out three times, during the two seasons before the first, second and third irrigations, respectively. Other cultural practices either pest or weed control were followed during the two growing seasons as usual application in commercial production, recommended for South West Alexandria Region.

Cotton plants were irrigated, during the growing season, eight times in addition to planting irrigation according the irrigation regime at 15 days interval. The first irrigation (Mohayat) was applied after 21 days from planting. Prior to land preparation, phosphorus fertilizer was added in the form of calcium superphosphate (15.5% P_2O_5). Nitrogen fertilizer rate in the form of ammonium nitrate (33.5% N) was applied in two equal doses, the first dose was applied after thinning and before the second irrigation, and the second dose was added before the third irrigation. Potassium fertilizer was added before the 2nd irrigation in the form of potasium sulfate (48%).

Applied of irrigation water treatments were started from the third irrigation (about 36 days from seed cultivation). The seasonal amount of applied irrigation water was calculation and illustrated in Table 3.

The first pick of seed cotton yield was performed by hand, on September 22, while the second pick was on October 9 for the first season. The respective dates of picking for the second season were September 28 and October 15. The other standard agricultural practices for West Nubaria region were followed throughout the two growing seasons.

Plant height at harvesting (cm), Number of sympodia/plant, the first sympodial position in nodes, number of days from sowing to the first flower appearance (DFF), number of opened bolls/plant, Boll weight in grams, Seed-cotton yield (g/plant) and Seed-cotton yield/faddan in Kentar were studied (Kentar = 157.5 kg).

All collected data were subjected to analysis of variance according to **Gomez and Gomez** (1984). All statistical analysis was performed using analysis of variance technique by means of CoStat computer software package (CoStat, Ver. 6.311., 2005). The least significant differences (LSD at 0.05) were used to compare the treatment means.

RESULTS AND DISCUSSION

Table 4 show the effect of the three factors *i.e.* irrigation regimes (A), NPK fertilization rates (B), foliar application treatments (C) and their interactions on plant height at harvesting (cm), number of sympodia/plant, the first sympodial position in nodes, number of days from sowing to the first flower appearance (DFF) and number of opened bolls/plant (DFB) in both seasons.

The results showed that there was significant effect due to irrigation regimes on each of plant height at harvesting (cm), number of sympodia/ plant, the first sympodial position in nodes, number of days from sowing to the first flower appearance (DFF) and number of opened bolls/ plant (DFB), where the highest value for each of plant height at harvesting (cm), number of sympodia/plant, the first sympodial position in nodes were recorded with irrigation at 50% depletion of available soil moisture. Meanwhile, the lowest ones were obtained with irrigation at 90% depletion of available soil moisture. On the other hand, irrigation at 90% depletion of available soil moisture increased number of days from sowing to the first flower appearance (DFF) and number of opened bolls/plants (DFB) in both seasons. These results are in agreement with those reported by Abou-Zaid et al. (2009), Singh et al. (2010), Hussein et al. (2011) and Deshish et al. (2015). The effect of water stress explained by Zhao et al. (2006) who revealed that drought affected plant due to hormonal imbalance (cytokinin, abscisic acid) that affected growth due to changes in cell wall extensibility.

The results in the same Table revealed the effect of NPK fertilization rates on plant height at harvesting (cm), number of sympodia/plant, the first sympodial position in nodes, number of days from sowing to the first flower appearance (DFF) and number of opened bolls/plant (DFB), whereas soil application of 100% NPK as recommended dose (RD) recorded the highest mean value for each of plant height at harvesting (cm) and number of sympodia/plant, while the lowest ones were recorded with 50 % from recommended dose of NPK which increased number of days from sowing to the first flower appearance (DFF) and number of opened bolls/ plants (DFB) in both seasons. These results are in harmony with those showed by Waraich et al. (2011), Emara (2012), Dewdar (2013), Sawan (2014), Geng et al. (2015) and Emara (2016) who revealed that different combination of NPK gave an increase in growth and yield of cotton.

The same Table showed the effect of foliar application, where foliar application with Algal extract + amino acids and micronutrients gave the highest value for each of plant height at harvesting (cm) and number of sympodia/plant, while the lightest

C	luring 20	17 and 2	018 seasons					
l	total am			Mean amount of		Seasonal	applied	Mean seasonal
	applied wa	ter m ³ /fad.	of applied water	for1 est_and2 "	^{1d} irrigation	wat	ter	of applied
	1 <u>st</u>	2 <u>nd</u>	for two seasons	1 st season	2 nd season	1 st season 2	2 <u>ndseason</u>	water for two
	season	season	m ³ /fad.	m ³ /fad	m ³ /fad.	m ³ /fad.	m ³ /fad.	season m ³ /fad

940

940

940

951

951

951

4301.8

3905

3321

4193

3922

3324

4247.4

3913.5

3322..5

Table 3. Values of seasonal applied water for cotton crop during 2017 and 2018 seasons

1 st season

m³/fad.

258.6

296.5

340.1

No of irrigation

2 <u>nd</u>

season

13

10

7

1 <u>st</u>

season

13

10

7

Mean amount of applied

water m³/fad/irrigation

2 nd_season

m³/fad.

249.4

297.1

339.0

3361.8

2965

2381

Water irrigation regime

50% depletion of A.W

70% depletion of A.W

90% depletion of A.W

Table 4. Yield attributes of cotton cv. Giza 94 as affected by	NPK fertilization and foliar	application treatments	under irrigation regimes
and their interactions in both seasons			

2942.2

2971

2373

3302

2968

2377

Treatment	Plant height (cm)		Number of sympodia/plant		The first of sympodia <i>l</i> position in nodes		Number of days from sowing to the first flower appearance		Number of opened bolls/plant	
	Season									
	2017	2018	2017	2018	2017	2018	2017	2018	2017	2018
A) Irrigation regimes										
I1 = 50 % depletion	14.26 a	13.40 a	13.18a	12.92a	7.1a	6.3a	75.5 c	72.5 b	12.64 c	12.43 c
I2 = 70 % depletion	144.1 a	13.54 a	12.74b	12.45b	7.1a	6.2b	78.4 b	74.9 a	12.93 b	12.73 b
I3 = 90 % depletion	13.93 b	133.5 b	12.51c	12.21c	7.0b	6.2b	79.7 a	75.3 a	13.08 a	12.87 a
LSD at 0.05	2.7	1.0	1.09	0.83	0.05	0.08	0.280	0.855	0.447	0.578
B) NPK fertilization rate										
F1 = 100% (RD)	14.38 a	13.09a	13.09a	12.82a	7.1	6.2	75.9 с	72.9 b	12.64 c	12.43 c
F2 = 75% from (RD)	14.13 b	13.92 b	12.92b	12.63b	7.1	6.2	77.9 b	74.5 ab	12.93 b	12.73 b
F3 = 50% from (RD)	14.09 b	13.23 b	12.42c	12.13c	7.1	6.2	79.8 a	75.3 a	13.08 a	12.87 a
LSD at 0.05	1.7	3.0	0.96	1.03	NS	NS	0.726	1.69	0.447	0.578
C) Foliar application										
T1 = Water	13.99 b	12.57 c	12.57c	12.29c	7.1	6.2	80.2 a	75.7 a	13.10 a	12.89 a
T2= Potassium silicates	14.24 a	12.86 b	12.86b	12.59b	7.1	6.2	77.7 b	74.4 a	12.85 b	12.65 b
T3 Algae extracts + amino acids and	14.26 -	12.00 -			7 1	(\mathbf{a})	757 -	72 (]	12 (9 -	12.40 -
micronutrients	14.36 a	13.00 a	13.00a	12.71a	7.1	6.2	75.7 c	72.6 b	12.68 c	12.49 c
LSD at 0.05	1.6	2.6	1.08	1.02	ns	ns	0.567	1.39	0.470	0.453
Interaction										
$\mathbf{A} \times \mathbf{B}$	*	NS	*	*	NS	NS	NS	NS	NS	*
A×C	NS	NS	*	*	NS	NS	*	NS	*	*
$\mathbf{B} \times \mathbf{C}$	*	*	*	*	NS	NS	*	NS	*	*
$\mathbf{A} \times \mathbf{B} \times \mathbf{C}$	*	*	*	*	NS	NS	*	NS	*	*

11, 12, 13= Irrigation at 50, 70 and 90% depletion of available soil moisture, respectively, Mean values in the same column marked with the same letters are not significantly different, * = Significant difference, NS= not significant difference at 0.05 level of probability, Means of each factor designated by the same letter are not significantly different at 5% using least significant difference (LSD). yield was obtained by foliar application of water which increased number of days from sowing to the first flower appearance (DFF) and number of opened bolls/plant (DFB) in both seasons. These results are confirmed with **Dwivedi** *et al.* (2014), El-Sayed *et al.* (2015), Elansary *et al.* (2016), Emara (2016), Yadav *et al.* (2016), Van Oosten *et al.* (2017) and More *et al.* (2018) who reported that using Algal extracts or potassium silicate or micronutrients improved the growth and yield of plants under water stress.

The results in Table 4 reveal that there were significant interaction effects on some growth characters of cotton which will not discussed here.

The obtained results in Table 5 show the effect of the three factors *i.e.*, irrigation regimes (A), NPK fertilization rates (B), foliar application treatments (C) and their interactions on boll weight, seed cotton yield/plant (SCYP) and seed cotton yield/fad., during 2017 and 2918 seasons.

The results showed that there was significant effect due to irrigation regimes on seed cotton yield/fad, where irrigation at 50% depletion of available soil moisture (I1) achieved the highest value for each of boll weight, seed cotton yield/plant and seed cotton yield/fad, meanwhile the lightest ones were observed with irrigation at 90% depletion of available soil moisture (I3) in both seasons. These results are in agreement with those reported by Abou-Zaid et al. (2009), Singh et al. (2010), Hussein et al. (2011), Deshish et al. (2015) and Yi et al. (2018). The effect of water stress explained by Zhao et al. (2006) who revealed that drought affected plant due to hormonal imbalance (cytokinin, abscisic acid) that affected growth due to changes in cell wall extensibility.

The results in the same Table revealed the effect of NPK fertilization rates on cotton yield and its attributes, whereas soil application of 100% NPK as recommended dose (RD) recorded the highest means of boll weight, seed cotton yield/plant (SCYP) and seed cotton yield/fad, while the lowest one was obtained with at 50% from recommended dose of NPK in both seasons. These results are in confirm with those showed by Emara (2012), Dewdar (2013), Sawan (2014), Geng *et al.* (2015) and Emara (2016).

The same Table showed the effect of foliar application, where foliar application with Algal

extract + amino acids and micronutrients gave the heaviest value for each of boll weight, seed cotton yield/ plant (SCYP) and seed cotton yield/fad., while the lightest boll weight, seed cotton yield/plant (SCYP) and seed cotton yield/fad., were obtained due to water foliar application (control treatment) in both seasons. These results are confirmed with **Dwivedi** *et al.* (2014), El-Sayed *et al.* (2015), Bradáčová *et al.* (2016), Elansary *et al.* (2016), Emara (2016), Yadav *et al.* (2016), Van Oosten *et al.* (2017) and More *et al.* (2018) who reported that using Algal extracts or potassium silicate or micronutrients improved the growth and yield of plants under water stress.

Fig. 1 a and b show the first order interaction between irrigation regimes (A) and NPK fertilization rates (B). Irrigation at 50% depletion of available soil moisture (I1) with 100% (RD-NPK) gave the highest value of seed cotton yield/fad., meanwhile the lowest ones were obtained by at 90% depletion of available soil moisture and 50% RD of NPK in 2017 and 2018 seasons, respectively.

The results revealed that irrigation at 50% depletion of available soil moisture with foliar application of Algae extracts + amino acids + micronutrients achieved the highest value of seed cotton yield/ fad., while the lowest value was obtained by irrigating at 90% depletion of available soil moisture and water foliar treatment in the first and second seasons in Fig. 2 a and b.

Table 5 reported that there was significant interaction between the second factor and the third factor on seed cotton yield/fad during the first and second seasons, according to this respect results shown in Fig. 3 a and b show that soil application of 100% NPK (RD) and foliar application of Algae extracts + amino acids and micronutrients recoded the highest seed cotton yield/fad, while the lowest one was observed with soil application of 50 % NPK from RD and water spraying (control) in both seasons.

Results in Table 6 reveal the second order interaction between irrigation regimes, and NPK rates and foliar application. Whereas, irrigation at 50% depletion of available soil moisture, soil application of at 100% NPK (RD) and foliar application of Algae extracts + amino acids and micronutrients recoded the highest mean value

Treatment		veight g)		cotton lant (g)	Seed-cotton yield/fad (Kentar)		
	2017	2018	2017	2018	2017	2018	
A) Irrigation regimes							
I1 = 50% depletion	3.12 a	3.05 a	48.9 a	43.3 a	10.2 a	8.8 a	
I2 = 70% depletion	3.05 b	2.96 b	43.7 b	37.9 b	9.0 b	7.4 b	
I3 = 90% depletion	2.99 c	2.88 c	40.0 c	34.3 c	8.2 c	6.6 c	
LSD at 0.05	0.018	0.058	0.344	0.742	0.273	0.205	
B) NPK fertilization rate							
F1= 100% (RD)	3.14 a	3.05 a	48.0 a	41.9 a	9.9 a	8.4 a	
F2 = 75% from (RD)	3.0 6b	2.98 b	44.3 b	38.6 b	9.1 b	7.6 b	
F3 = 50% from (RD)	2.95 c	2.87 c	40.3 c	35.0 c	8.2 c	6.7 c	
LSD at 0.05	0.017	0.034	0.317	0.394	0.225	0.107	
C) Foliar application							
T1 = Water	2.61 c	2.83 c	39.6 c	34.1 c	8.1 c	6.5 c	
T2= Potassium silicates	3.11 b	3.00 b	44.8 b	39.3 b	9.1 b	7.8 b	
T3 Algae extracts + amino acids and micronutrients	3.54 a	3.51 a	48.2 a	42.1 a	10.1 a	8.5 a	
LSD at 0.05	0.016	0.009	0.342	0.649	0.159	0.154	
Interaction							
A × B	*	NS	*	*	*	*	
A × C	*	*	*	*	*	*	
B × C	NS	NS	*	*	*	*	
$\mathbf{A} \times \mathbf{B} \times \mathbf{C}$	*	*	*	*	*	*	

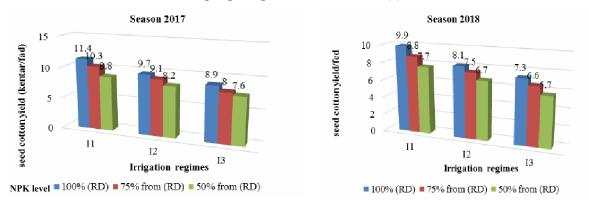
 Table 5. Yield attributes of cotton cv. Giza 94 as affected by NPK fertilization and foliar application treatments under irrigation regimes and their interactions in both seasons.

I1, I2, I3= Irrigation at 50, 70 and 90 % depletion of available soil moisture, respectively, Mean values in the same column marked with the same letters are not significantly different, * = Significant difference, ns= not significant difference at 0.05 level of probability, Means of each factor designated by the same letter are not significantly different at 5% using least significant difference (LSD).

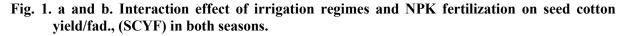
Kentar = 157.5 kg, fad = 4200 m^2 .

258

Zagazig J. Agric. Res., Vol. 46 No. (2) 2019



11, I2, I3= Irrigation at 50, 70 and 90 % depletion of available soil moisture, respectively



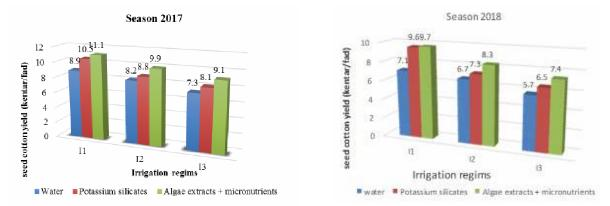


Fig. 2. a and b. Interaction effect of irrigation regimes and foliar application on seed cotton yield/fad., (kentar/fad) in both seasons

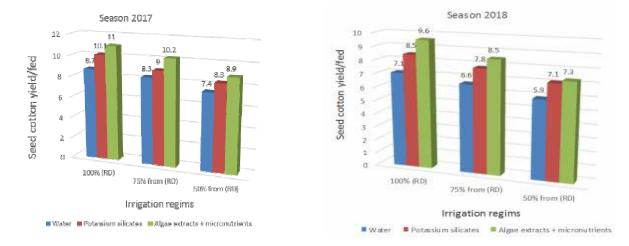


Fig. 3. a and b. Interaction effect of NPK fertilization and foliar application on seed cotton yield/fad., (kentar/fad) in both seasons

Treatment			Seas	on
			Seed cotton yiel	d (kentar/fad.)
Irrigation regime (A)	NPK fertilization rate (B)	Foliar application (C)	2017	2018
I1	100% (RD)	Water	10.0	8.3
		Potassium silicates	11.9	10.5
		Algae extracts and micronutrients	12.3	10.9
	75% from (RD)	Water	9.4	7.3
		Potassium silicates	10.5	9.6
		Algae extracts and micronutrients	11.2	9.5
	50% from (RD)	Water	7.6	5.8
		Potassium silicates	8.9	8.8
		Algae extracts and micronutrients	9.9	8.6
I2	100% (RD)	Water	8.6	7.0
		Potassium silicates	9.4	7.7
		Algae extracts and micronutrients	11.0	9.5
	75% from (RD)	Water	8.3	6.8
		Potassium silicates	8.7	7.3
		Algae extracts and micronutrients	10.2	8.4
	50% from (RD)	Water	7.7	6.3
		Potassium silicates	8.3	6.8
		Algae extracts and micronutrients	8.5	7.2
I 3	100% (RD)	Water	7.6	6.1
		Potassium silicates	8.9	7.4
		Algae extracts and micronutrients	10.1	8.4
	75% from (RD)	Water	7.2	5.7
		Potassium silicates	7.7	6.5
		Algae extracts and micronutrients	9.2	7.7
	50% from (RD)	Water	7.0	5.4
		Potassium silicates	7.6	5.7
		Algae extracts and micronutrients	8.1	6.1
LSD at 0.05	5		0.553	0.463

Table 6. Interaction effect of irrigation regimes x NPK fertilization x foliar application on seed cotton yield/fad., (kentar/fad.) in both seasons

I1, I2, I3= Irrigation after exhaustion of 50%, 70 and 90 from the available water, respectively.

260

of seed cotton yield/fad., meanwhile irrigation at 90% depletion of available soil moisture and soil application of 50% NPK (RD) and foliar application of water (control) gave the lowest value of seed cotton yield/fad., in both seasons.

Conclusion

Growth and yield of cotton were affected by water stress by using NPK fertilization and foliar application. The highest value of growth, yield characters were achieved under irrigation regime (50% depletion of available soil moisture) and recommended dose of NPK and foliar application of Algal extracts + amino acids + micronutrient) under Nubaria conditions.

REFERENCES

- Abou-Zaid, M.K., M.A. Emara and S.A. Hamoda (2009). Future of Egyptian cotton production in the newly reclaimed desert land of Egypt: 1-Cotton response to soil, foliar potassium application and potassium dissolving bacteria (KDB). J. Adv. Agric. Res., (Fac. Agric. Saba Basha), 42 (1): 73 80.
- Adnan, N.S., I. Javaid, T. Mohsin, Y. Guozheng and H. Waseem (2017) Nitrogen fertilization and conservation tillage: a review on growth, yield and greenhouse gas emissions in cotton. Environ. Sci. Pollut. Res., 24: 2261-2272.
- Ashfaq, A., N. Hussain and M. Thar (2015). Role of potassium fertilizers in plant growth, crop yield and quality fiber production of cotton – An overview. Fuuast. J. Biol., 5 (1): 27-35.
- Awad, D.A.F. (2012). Effect of mineral, organic and biological fertilization on growth and yield of Egyptian cotton. Ph.D. Thesis, Fac, Agric. Saba Basha, Alex. Univ. Egypt.
- Beheary, M.G.I., M.K.M. Abou-Zaid, I.A.E.
 Ibarahim and H.M.A.A. Abou-Zaid (2012).
 Effect of humic acid and nitrogenous fertilization under different irrigation intervals on yield and fiber properties of Egyptian cotton. The 1st Alex. Int. Cotton Conf. (17-18 April), (1):87-102. Special Issue of J. Adv. Agric. Res., Alex. Univ., Egypt.

- Bradáčová, K., N.F. Weber, N. Morad-Talab; M. Asim, M. Imran and M. Weinmann (2016). Micronutrients (Zn/Mn), seaweed extracts and plant growth-promoting bacteria as cold-stress protectants in maize. Chem. Biol. Technol. Agric., 3 (1): 19.
- Chapman, H.D. and P.F. Pratt (1978). Methods of Analysis for Soils, Plants and Water. Univ. Calif., Prical Public., 4030: 12-19.
- CoStat Ver. 6.311 (2005). Cohort software 798 light house Ave. PMB320, Monterey, CA93940, and USA. email: info@cohort. com and Website: http://www.cohort. com/ DownloadCoStatPart2.html
- Cox, F.R. and J.S. Barnes (2002). Peanut, corn, and cotton critical levels for phosphorus and potassium on Goldsboro soil. Comm. Soil Sci. Plant Anal., 33:1173-1186.
- Crozier, C.R., B. Walls, D.H. Hardy and J.S. Barnes (2004). Response of cotton to P and K soil fertility gradients in North Carolina. J. Cotton Sci., 8:130-141.
- Deshish, El-D., M.A. Emara, S.A. Hamoda and E.S.M. Khalifa (2015). Agricultural treatments to retard for over vegetative growth under different irrigation requirements in heavy soil at North Delta. Alex. Cotton Conf., (25-26 March 2015). Special Issue J. Adv. Agric. Res. (Fac. Agric.-Saba Basha), 98-112.
- Dewdar, M.D.H. (2013). Return of soil and foliar applications of potassium fertilization on potential and fiber quality traits for two *Gossypium barbadense* L. varieties in Egypt. Scholarly J. Agric. Sci., 3: 94-98.
- Dwivedi, S.K., M.R. Meshram, A. Pal, N. Pandey and A. Ghosh (2014). Impact of natural organic fertilizer (seaweed sap) on productivity and nutrient status of black gram (*Phaseolus mungo* L.). The Bioscan, 9 : 1535–1539.
- Elansary, H.O., K. Skalicka-Woźniak and I.W. King (2016). Enhancing stress growth traits as well as phytochemical and antioxidant contents of *Spiraea* and *Pittosporum* under seaweed extract treatments. Plant Physiol. Biochem., 105: 310–320.

- Elhamamsey, M.H., E.A. Ali and M.A. Emara (2016). Effect of some cultural practices on shedding and yield of Egyptian cotton. Assiut J. Agric. Sci., 43 (4): 15-29.
- El-Sayed, S.A.A., F.A. Hellal, O.A. Nofal, M.F.
 El-Karamany and B.A. Bakry (2015).
 Influence of algal extracts on yield and chemical composition of moringa and alfalfa grown under drought condition. Int. J. Environ., 4 (2): 151-157.
- Emara M.A., A.S. Amal and S.A. Hamoda (2015). Effect of irrigation regimes and foliar feeding with boron and zinc under NPK fertilizer levels on growth and yield of the new promising cotton genotype (Giza 86 x 10229). Fayoum J. Agric. Res. and Dev., 30 (1): 27-48.
- Emara, M.A. (2012). Response of cotton growth and productivity to application of potassium and zinc under normal and late sowing dates. J. Plant Prod., Mansoura Univ., 3 (3): 509 -514.
- Emara, M.A.A. (2016). Influence of potassium fertilization and spraying of zinc and manganese on cotton growth and productivity. J. Plant Prod., Mansoura Univ., 7 (10): 1115 1125.
- FAO (2016). Food Agriculture Organization. Fao.Stat.Org.
- Geng, J., Q. Ma, M. Zhang, C. Li, Z. Liu, X. Lyu and W. Zheng (2015). Synchronized relationships between nitrogen release of controlled release nitrogen fertilizers and nitrogen requirements of cotton. Field Crops Res., 184 : 9–16
- Gomez, K.A. and A.A. Gomez (1984). Statistical Proceures for Agricultural Research. 2nd Ed. John Lviely and Sons. New York, 690.
- Guinn, G. (1984). Potential for improving production efficiency with growth regulants. In Proc. of the Beltwide Cotton Production Res. Conference Atlanta, GA, USA, January 8-12 J.M. Brown. 67- 71. Memphis, USA: Nat. Cotton Council.
- Hamoda, S.A., M.A. Ibrahim and M.A. Emara (2014). Effect of irrigation intervals and

NPK fertilizers on growth, yield and quality for new hybrid cotton [Giza 83 (Giza 75 x 5844)] x Giza 80. The 1st Int. Cotton Conf. Challenges to Sustainable Cotton Production and Quality. Special Issue of Egypt. J. Agric. Res., 92 (1): 111-123.

- Hussein, F., M. Janat and A. Yakoub (2011). Assessment of yield and water use efficiency of drip-irrigated cotton (*Gossypium hirsutum* L.) as affected by deficit irrigation. Turk. J. Agric. For., 35:611-621.
- Layek, J., A. Das, G.I. Ramkrushna, K. Trivedi, D. Yesuraj, M. Chandramohan, D. Kubavat, P.K. Agarwal and A. Ghosh (2015). Seaweed sap potential towards sustainable improvement of maize productivity: adominant staple food crop of the northeast India. Int. J. Environ. Stud., 72: 305–315.
- Mamatha, N. and H.S. Ramesh (2015). Effect of sulphur and micronutrients on nutrient uptake, availability, yield and quality of cotton. Asian J. Soil Sci., 10 (1): 63-67.
- More, V.R., V.K. Khargkharate, N.V. Yelvikar and Y.B. Matre (2018). Effect of boron and zinc on growth and yield of Bt. cotton under rainfad condition. Int. J. Pure App. Biosci., 6 (4): 566-570.
- Page, A.I., R.H. Miller and D.R. Keeney (1982). Methods of Soil Analysis. Part2.Chemical and Microbiological properties. Ame. Sci. Agron. Madison. Wisconsin.
- Policepatil, A., B. Chittapur and V. Paramesh (2009). Response of Bt cotton hybrids for targeted yield under Northern transitional zone of Karnataka. J. Crop and Weed, 5 (1): 313-315.
- Russell, E.W. (2001). Soil Condition and Plant Growth. London: The English Language Book Society and Longman.
- Salim, B.B.M. (2014). Effect of boron and silicon on alleviating salt stress in maize. Middle East J. Agric. Res., 3 (4):1196 -1204.
- Sawan, Z.M. (2014). Cotton seed yield and its quality as affected by mineral fertilizers and plant growth retardants. Agric. Sci., 5(3): 186 –209. http://dx.doi.org/ 10.4236/ as. 2014. 53023.

- Seadh, S.E., M.H. El-Hendi and O.E.S. Shaimaa (2012). Effect of NPK rates and humic acid applications on growth of Egyptian cotton. J. Plant Prod. Mansoura, 3 (8): 2287-2299.
- Shaaban, M.M., A.M. El-Saady and A.B. El-Sayed (2010). Green microalgae water extract and micronutrients foliar application as promoters to nutrient balance and growth of wheat plants. J. Ame. Sci., 6 (9): 631-636.
- Silveira, L.F.V. (2013). Crescimento, nutrição e resistência de mudas de mamão (*Carica papaya* L.) tratadas com fontes de silicato de potássio (K2SiO3). 2013. 73f. Tese (Doutorado)- UniversidadeEstadual do Norte Fluminense Darcy Ribeiro, Campos dos Goytacazes.
- Singh, Y., S.S. Rao and P.L. Regar (2010). Deficit irrigation and nitrogen effects on seed cotton yield, water productivity and yield response factor in shallow soils of semi-arid environment. Agric. Water Manag., 97 : 965-970.
- Srinivasan, G. (2007). Response of summer irrigated cotton (*Gossypium hirsutum* L.) to reduced level of nutrients and time of application. Madras Agric. J., 90 (7-9): 528-529.
- Taiz, L. and E. Zeiger (1991). Plant Physiology: Mineral Nutrition. Redwood City, CA: The Benjamin Cumm. Pub. Co.
- Van Oosten, M.J., O. Pepe, S. De Pascale, S. Silletti and A. Maggio (2017). The role of bio-stimulants and bio-effectors as alleviators of abiotic stress in crop plants. Chem. Biol. Technol. Agric., 4 (5): 2-12.
- Wajid, A., A. Ahmad, M. Awais, M. Habib-ur-Rahman and A. Sammar (2017). Nitrogen requirements of promising cotton cultivars in arid climate of Multan. Sarhad J Agric., 33: 397-405.

- Waraich, E.A., R. Ahmad, R. Hur, R. Ehsanullah, A. Ahmad and N. Mahmood (2011). Response of foliar application of KNO₃ on yield, yield components and lint quality of cotton (*Gossypium hirsutum* L.). Afr. J. Agric. Res., 6: 5457-5463.
- Xia, Y., C.C. Jiang, F. Chen, J.W. Lu and Y.H. Wang (2013) Differences in growth and potassium-use efficiency of two cotton genotypes. Commu. Soil Anal., 42: 132-43. 3.
- Xu, C. and D.I. Leskovar (2015). Effects of A. nodosum seaweed extracts on spinach growth, physiology and nutrition value under drought stress. Sci. Hort., 12 (183): 39–47.
- Yadav, S.L., A. Verma and V. Nepalia (2016). Effect of phosphorus, Sulphur and seaweed sap on growth, yield and nutrient uptake of chickpea (*Cicer arietinum* L.) Res. Crop, 17: 496–502.
- Yi, X.P., Y.L. Zhang, H.S. Yao, J.M. Han, W.S. Chowb, D.Y. Fanb and W.F. Zhang (2018). Changes in activities of both photosystems and the regulatory effect of cyclic electron flow in field-grown cotton (*Gossypium hirsutum* L.) under water deficit. J. Plant Physi., 220:74–82.
- Zhao, T.J., S. Sun, Y. Liu, J.M. Liu, Q. Liu, Y.B. Yan and H.M. Zhou (2006). Regulating the drought responsive element (DRE)mediated signaling pathway by synergic functions of trans-active and transinactive DRE binding factors in *Brassica napus*. J. Biol. Chem., 281: 10752- 10759.
- Zonta, J.H., Z.N. Brandão, V. Sofiatti, J.R.C. Bezerra and J.C. Medeiros (2016).Irrigation and nitrogen effects on seed cotton yield, water productivity and yield response factor in semi-arid environment. Aust. J. Crop Sci., 10 (1): 118-126.

تأثير الإجهاد المائى والتسميد على إنتاجية القطن تحت ظروف الأراضي الجيرية

محمود عبد العزيز جمعة ' – إبراهيم عباس السيد إبراهيم ' مصطفي عطية عمارة ' – عبد العظيم علي عبد العظيم قطوش ' ١- قسم الإنتاج النباتي- كلية الزراعة (سابا باشا) - جامعة الإسكندرية – مصر ٢- معهد بحوث القطن – مركز البحوث الزراعية – الجيزة – مصر

أجريت تجربتان حقليتان في مزرعة محطة بحوث النوبارية-الكيلو ٤٦ طريق الصحراوي مصر-الإسكندرية خلال موسمي ٢٠١٧ و ٢٠١٨ لدراسة استجابة صنف جيزة ٩٤ من القطن المصري للتسميد ب NPK والرش الورقي تحت ظروف الإجهاد المائي، استخدم تصميم القطع المنشقة مرتين في أربعة مكرر ات وكانت المعاملات معاملات الإجهاد المائي في القطع الرئيسية وهي: الري بعد استنفاذ ٥٠ % من الماء القابل للأستفادة - الري بعد استنفاذ ٧٠% من الماء القابل للأستفادة - الرَّى بعد استنفاذ ٩٠% من الماء القابل للأستفادة، وكانت معاملات التسميد في القطع الشقية الأولى وهي: التسميد ب ١٠٠% من المعدلات الموصى بها NPK (٧٥ كجم ازوت : ٣١ كجم فو٢أه :٤٨ كجم بو٢أ/فدان)- التسميد بـ ٧٥% من المعدلات الموصى بها من NPK- (٥٦,٣ كجم أزوت : ٢٣,٣ كجم فومأه : ٣٦,٠ كجم بومأبفدان)- التسميد بـ ٥٠% من المعدلات الموصبي بها من NPK، (٣٧,٥) ذوت : ١٥,٥ كجم فو،أه : ٢٤ كجم بو،أ/فدان)، كما كانت معاملات الرش الورقي في القطع الشقية الثانية وهي: الرش بالماء (مقارنة) الرش بسيليكات البوتاسيوم (قبل بداية الأز هار وبعدها باسبوعين بمعدل ١ كجم/فدان)- رش مستخلص طالحب وأحامض أمينية وعناصر صغري قبل بداية الأزهار وبعدها بأسبوعين (بمعدل ١ لتر/فدان)، وكانت أهم الصفات المدروسة (إرتفاع النباتات عند الجني- عدد الأفرع الثمرية/ النبات - ميعاد ظهور أول زهرة - ميعاد تفتح أول لوزة ،عدد اللوز المتفتح/النبات، متوسط وزن اللوزة من القطن الزهر، محصول القطن الزهر/النبات، محصول القطن الزهر/فدان)، وكانت أهم النتائج: كان هناك تأثيراً معنوياً لعوامل الدراسة الثلاثة على صفات المحصول ومكوناته خلال موسمي الزراعة، كما يوجد تأثير معنوي لمعاملات الري تحت الدراسة على صفات النمو والمحصول حيث أن الري بعد استنفاذ ٥٠% من الماء القابل للاستفادة حقق أعلى قيم في ارتفاع النبات وعدد الأفرع الثمرية/النبات- عدد اللوز المتفتح/النبات، متوسط وزن اللوزة من القطن الزهر، محصول القطن الزهر/النبات، محصول القطن الزهر/فدان، كما وجد أن التسميد الأرضى بالجرعة الموصى بها من NPK (١٠٠%) حقق أعلى متوسطًات في معظم الصفات المدروسة، كما وجد أيضاً أن الرش الورقي لمستخلص الطحالب البحرية مع العناصر الصغري أعطى أعلى قيم لصفات المحصول ومكوناته في القطن المصري، يمكن التوصية بزراعة صنف القطن جيزة ٩٤ باستخدم نظام الري بعد استنفاذ ٥٠% من الماء المتاح مع الإضافة الأرضية للجرعة الموصى بها من السماد المعدني النتروجيني الفوسفوري والبوتاسي والرش الورقي لمستخلص الطحالب + العناصر الصغري حيث أن هذه التوليفة ذات تأثير معنوى على المحصول ومكوناته لنبات القطن المصرى تحت الظروف البيئية لمنطقة الدر اسة.

المحكمـــون:

۱ ـ أ. د. السيد محمد غيمة
 ۲ ـ أ.د. عبد الستار عبدالقادر حسن الخواجة

كلية الزراعة – جامعة القاهرة. أستاذ المحاصيل المتفرغ - كلية الزراعة - جامعة الزقازيق.