
## Provided for non-commercial research and education use.

Not for reproduction, distribution or commercial use.



Egyptian Academic Journal of Biological Sciences is the official English language journal of the Egyptian Society for Biological Sciences, Department of Entomology, Faculty of Sciences Ain Shams University.

C. Physiology & Molecular Biology journal is one of the series issued twice by the Egyptian Academic Journal of Biological Sciences, and is devoted to publication of original papers that elucidate important biological, chemical, or physical mechanisms of broad physiological significance.

http://eajbsc.journals.ekb.eg/



## Egyptian Academic Journal of Biological Sciences C. Physiology & Molecular Biology ISSN 2090-0767

http://eajbsc.journals.ekb.eg



The Prevalence of Obesity and the Relationship of Food Intake in the Body Weight of Medical Students of Hail University – Northern Saudi Arabia

Abdelhafiz Ibrahim Bashir, Abdulrahman Hasan Althagafi, Mohammad Abdulkarim Alduheim, Abdullah Mohammed Alshaikhi, Naif Osaywid Eid alrashede, Mohannad Nasser Alqwayee, Ibrahim Abdelmageed Ginawi, Tarig A. N. Ginawi, S.M.A. Shahid, Mohammed Qumani Ahmed and Mohd Adnan Kausar#

College of Medicine – University of Hail – Saudi Arabia \*E.Mail : adnankausar1@gmail.com

#### **ARTICLE INFO**

Article History Received:25/2/2019 Accepted: 22/3/2019

# Keywords:

Obesity, Diet Body Mass Index, Overweight

### **ABSTRACT**

**Background:** Obesity is becoming major problems in developed as well as developing countries. Obesity is the major cause of a large number of debilitating and life-threatening diseases such as cardiovascular, metabolic and other non-communicable diseases. The Objectives of this study is to estimate the prevalence of obesity among medical students and the role of food intake among medical students. Methods: A descriptive crosssectional design was used. 150 Saudi medical students studying at Colleges of Medicine, Dentistry, Pharmacy, Nursing, and applied medical science in Hail university were invited. Results: The mean age of the study population was 33.5  $\pm$  18.7 years with 33.6  $\pm$  19.2 for males and 32.3  $\pm$ 16.9 for females. Males to female's ratio was 1.00:1.01. The overall prevalence of obesity was 64.7%. **Conclusions:** The study showed that the prevalence of obesity among the medical students of Hail University is high, which is comparable to the other studies. This indicates the need to encourage a healthy lifestyle, healthy food habits, and a physically active daily routine, among medical students.

#### INTRODUCTION

Overweight and obesity, which is now considered as a disease, have become pandemic [Padmasree *et al.*, 2012]. Various low- and middle-income countries are now facing a "double burden" of disease. Worldwide more people are obese than underweight – this occurs in every region except parts of sub-Saharan Africa and Asia (WHO 2016). Obesity is perhaps the most prevalent form of malnutrition Park 2015. It has also been said it decreases the productivity of a country by reducing the life expectancy of individuals (Haslam and James 2005). It is expected that the prevalence of overweight and obesity will rise and by 2025, there will be approximately more than 2.3 billion overweight and more than 700 million obese individuals worldwide (Byington *et al.*, 2008). A variety of factors, including diet, physical activities, genetic predisposition, behavioral and physiological factors, are implicated as contributing factors to obesity (Parveen *et al.*, 2013, Wilborn *et al.*, 2006). Health personnel are important promoters and role models for maintaining a

Citation: Egypt. Acad. J. Biolog. Sci. (C. Physiology and Molecular biology) Vol. 11(21) pp.31-36(2019)

healthy lifestyle for the general population; however, studies medical students and health personnel in many countries suggest that obesity is a problem among these population groups (Kumar and Ramiah 2005; Ohe et al., 1992, Bertsimas et al., 2003; Neser et al., 1986; Abbate et al., 2006; Rampal et al., 2006). The college students are greatly exposed to unhealthy eating habits and lifestyle body weight gain. leading to World Health According to the Organization, obesity is generally more prevalent among women than men. However, research on college students revealed more percent of obesity in males than in females. In the Kingdom of Saudi Arabia, more than 30% of female health college students were either or obese or overweight. In contrast, very few researches was found in our literature search regarding obesity prevalence in Saudi male college students (Al-Rethaiaa et al., 2010; Baig et al., 2019; Parveen et al., 2016). Commonly held stereotypes characterize obese people as, lacking self-control, less intelligent, unhappy, lazy, and poorly motivated. These stereotypes can be found among professionals, health including physicians and medical students (Wigton and McGaghie 2013; Meo et al., 2015). Since this obesity becomes an alarming sign it is necessary to prevent this by young adults based approaches like changes in lifestyle and health education, the purpose of study is to estimating the prevalence of obesity and overweight among the medical students of our Institution and assessing the factors influencing the development of obesity and overweight.

## MATERIALS AND METHODS

The present cross-sectional study was conducted in the College of Medicine, Hail University, Hail, Saudi Arabia during the period of December 2018 to January 2019. On a computer-

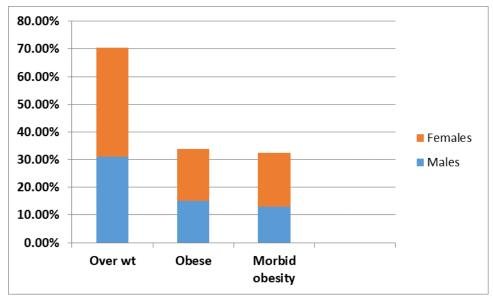
generated students list, and considering the exclusion and inclusion criteria, initially, we selected 200 medical students. Students were fully informed about the research objectives, methodology, and their formal written consent was obtained.

A well-written English language questionnaire were distributed among medical, dental, pharmacy, nursing, and Applied medical science students, at Hail University, Hail, Information about age, weight, height, body mass index, gender, social habits, health state, stigma, the overall academic grades and year of study obtained to determine were prevalence and the association of performance obesity with and academic grades of medical students. After getting the academic grades and anthropometric data of the medical students, apparently healthy, volunteer, Saudi medical students studying at Colleges of Medicine, Dentistry, Pharmacy, Nursing, and applied medical science in Hail university, were invited. The students who are having a health-related condition like chronic anemia, visual problems, diabetes mellitus, rheumatic fever or rheumatoid arthritis, leading to limited physical activity were not included in the study. The students who suffered from any serious diseases during the last two years were also excluded from the study because debilitating diseases including diabetes mellitus impair memory and cognitive functions. The potential confounding factors were carefully considered due to their known or plausible associations with outcomes and impact. The ethical approval was obtained from the Institutional Review Board, College of Medicine, Hail University, Hail, Saudi Arabia.

#### **RESULTS**

The mean age of the study population was  $33.5 \pm 18.7$  years with  $33.6 \pm 19.2$  for males and  $32.3 \pm 16.9$ 

for females. Males to female's ratio was 1.00:1.01. The overall prevalence of obesity was 64.7%. Moreover, the prevalence of males was 58.3% and the prevalence of females was 69%. When categorizing obesity, 31.1%, 17.2%, and 13% were categorized as overweight, obese, and morbid obesity 39.3%, 18.6%, and 19.4%, respectively. Moreover, increased weight categories were strongly linked to females and this was found to be statistically significant < 0.0001), as indicated in Figure 1.



**Fig. 1**: Description of BMI categories by gender.

A total of 150 students participated in the study. 44 were between the ages of 18-22, 56 were between 23-27 and 50 were between 28-33. The 6.12% were found to be normal weight, 63.27% were overweight, 22.45% were obese and 8.16% were morbidly obese. Out of all, 46% admitted that they exercise and 54% admitted that they do not exercise. (Table 1).

Table 1 Age groups in relation to BMI, exercise and food content.

Age group	Body Mass Index	Exercise	Food	Total Number
18 – 22	NW -6.12%	Yes-34.69%	Carbohydrate-79.59%	44
	OW -63.27%	No- 45.31%	Protein- 20.41%	
	OB -22.45%	No- 65.31%		
	MOB-8.16%	No- 75.31%		
23 – 27	NW-10%	Yes-47.50%	Carbohydrate-72.5%	56
	OW-42.5%	No- 62.50%	Protein-27.5%	
	OB-27.5%			
	MOB-20%			
28 – 33	NW-0%	Yes-90.91%	Carbohydrate-72.73%	50
	OW-36.36%	No-9.09%	Protein27.27%	
	OB-54.55%	No-49.23%		
	MOB-9.09%	No-56.06%		
				150

UW: OW: Overweight, NW: Normal Weight, OB: Obese. Mobese: Morbid obesity

Fat was not shown as the major content of the diet of any of the participants. Out of all, 43% indicated carbohydrate as their major diet content and 19% chose protein. Most

of the students across all age groups picked carbohydrate-rich food content in their diet and the remaining indicated protein as their major food content (Table 2).

Table 2 BMI	(Body	mass index	κ) in re	lation to	food	content.
-------------	-------	------------	----------	-----------	------	----------

ВМІ	Carbohydrate	Protein	Total
Overweight	65 (43.33%)	19 (12.67%)	84
Obese	34 (26.67%)	16 (10.67%)	50
Morbid obesity	9 (0.06%)	7 (04.67%)	16
Total	108	42	150

For those who were overweight, 19 (12.67%) indicated a protein diet, compared to roughly 16 (10.67%) in the other obese ranges. The main food content for those who are obese, overweight, and morbid obesity was

carbohydrate at more than 75%. Interestingly for those who were underweight and normal weight more than 72% indicated that they do not exercise (Figure 2).

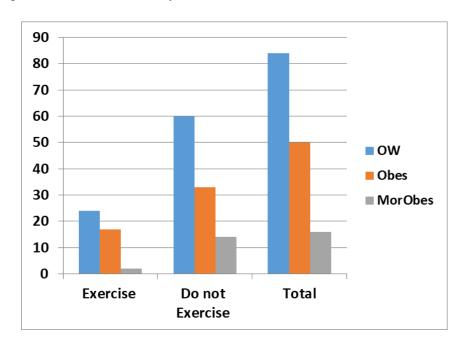


Fig. 2: BMI (Body mass index) in relation to exercise

#### **DISCUSSION**

This research determines the prevalence of obesity and the dietary factors associated with it among medical students of the University of Hail, Northern Saudi Arabia. The provided information can be used as a baseline for future intervention program, which designed to prevent overweight and obesity among medical

students. In a study in Kingdom of Saudi Arabia, the prevalence rate of obesity by body mass index was found to be more than 30% with more girls falling in the grade I (26.1%) than the grade II (4.5%) category (Rasheed *et al.*, 1994). In another research done in the Kingdom of Saudi Arabia, 34.5% of the students were overweight, and 10.3% were obese (Allam *et al.*,

2012). In a study done on first-year students in Turkey out of 2259 subjects included in the analyses, 322(14.3%) were overweight or obese (Gunes et al., 2012). The research results showed that about 72% of the medical students are on a diet that contains carbohydrate as the main component while only 28% consuming protein as the major component in their diet. This research therefore also confirm that a diet that contains a relatively high amount of carbohydrates is necessary for the maintenance of body weight. Other researchers conducted among medical students showed that the consumption of carbohydrates could lead to an increase in body weight if this is not balanced with a high level of energy use (Van Dam and Seidell JC 2007; Rasheed et al., 1994; Allam et al., 2012; Gunes et al., 2012). The study samples were comparatively small, and more samples would have been greater representative of the exercise and diet habits of students as well as their respective BMI. In this research, we concluded that the type of diet and exercise play an important role in the prevalence of different weight groups among medical college students. Most students eat a diet rich in carbohydrates and they do not exercise have high weight prevalence while most normal weight students are on the protein diet.

### **Conclusion & Recommendations:**

The emphasis of our research was narrowed to food content and exercise and perhaps limited the study. A broader focus on integrating other factors that could affect weight and general wellbeing would help improve the study. We also recommend that the University authority should promote proper dietary habit and encourage exercise among medical students, as this will improve their general performance.

## **REFERENCES**

Abbate C, Giorgianni C, Munaò F, Beninato G, D'Arrigo G,

- D'Arrigo P, et al (2006). Evaluation of obesity in healthcare workers. Med Lav.; 97:13.
- Allam AR, Taha IM, Al-Nozha OM, Sultan IE (2012). Nutritional and health status of medical students at a University in Northwestern Saudi Arabia. Saudi Med J; 33(12):1296-303.
- Al-Rethaiaa AS, Fahmy AE, Al-Shwaiyat NM (2010). Obesity and eating habits among college students in Saudi Arabia: a cross sectional study. Nutr J. 9:39.
- Baig MH. Kausar MA, Husain FM, Shakil S, Ahmad I, Yadav BS, Saeed M (2019). Interfering PLD1-PED/PEA 15 interaction using self-inhibitory peptides: An in silico study to discover novel therapeutic candidates against type 2 diabetes. Saudi Journal of Biological Sciences. 26 (1): 160-164.
- Bertsias G, Mammas I, Linardakis M, Kafatos A (2003). Overweight and obesity in relation to cardiovascular disease risk factors among medical students in Crete, Greece. *BMC Public Health*. 3:3.
- Byington R, Keene S, Samples D (2008). An epidemiological overview of pediatric obesity: a global perspective of a growing problem. The Internet Journal of World Health and Societal Politics 6(2); 1-8.
- Gunes FE, Bekiroglu N, Imeryuz N, Agirbasli M (2012). Relation between eating habits and a high body mass index among freshman students: A cross-sectional study. J Am Coll Nutr; 31(3):167-74.
- Haslam DW, James WP (2005) Obesity. *Lancet* 366: 1197-1209.
- Kumar A, Ramiah S (2005).

  Anthropometric studies on students of the Nepal medical college: Elbow breadth. Kathmandu Univ Med J (KUMJ) 3:345–8.

- Meo SA, Alkahlan MA, Al-Mubarak MA, Al-Obayli MS, Melaibary BA, Bin Dous AN, Alhassoun AI (2013). Impact of type 1 diabetes mellitus on academic performance. J Int Med Res. 41(3):855-8.
- Neser WB, Thomas J, Semenya K, Thomas DJ, Gillum RF (1986). Obesity and hypertension in a longitudinal study of black physicians: The Meharry Cohort study. J Chronic Dis.; 39:105–13.
- Ohe K, Hachiya Y, Takahashi Y, Oda S, Takahara K (1992). The significance of obesity in UOEH medical students Multiple regression analysis of the annual physical checkup data in 1991. J UOEH; 14:279–88.
- Padmasree D, UUU. Influence of certain factors on overweight and obesity among undergraduate medical students at Vizianagaram. Int J Recent Trends Sci Tech. 2012; 5(1):38-42.
- Park K (2015). Park's textbook of preventive and social medicine. 23<sup>rd</sup> ed. Jabalpur: Banarasidas Bhanot Publishers; 2015. Chapter 6, Epidemiology of chronic noncommunicable diseases and conditions, 397.
- Parveen K, Ishrat T, Kausar MA, Waseem A (2013). Siddiqui. Modulatory effects of Pycnogenol® in a rat model of insulin-dependent diabetes mellitus: Biochemical, histological, and immunohistochemical evidences. Protoplasma, 250(1):347-60.

- Parveen K, Siddiqui WA, Kausar MA, Kuddus M, Shahid SMA, Arif JM (2016). Diabetic nephropathy – A major macrovascular complication. Int. J. Pharm. Res. Allied Sci., 5(4):132-158.
- Rampal L, Rampal S, Khor GL, Zain AM, Ooyub SB, Rahmat RB, et al (2007). A national study on the prevalence of obesity among 16,127 Malaysians. Asia Pac J Clin Nutr. 16:561–6.
- Rasheed P, Abou –Hozaifa BM, Khan A (1994). Obesity among young Saudi female adults: A prevalence study on medical and nursing students. Public Health; 108(4):289-94.
- Van Dam RM, Seidell JC (2007). Carbohydrate intake and obesity. Eur J Clin Nutr. 6 Suppl 1: S75-
- Wigton RS, McGaghie WC (2001). The effect of obesity on medical students' approach to patients with abdominal pain. J Gen Intern Med. 16(4):262-5.
- Wilborn C, Beckham J, Campbell B, Harvey T, Galbreath M, La Bounty P, et al (2005). Obesity: Prevalence, theories, medical consequences, management, and research directions. J Int Soc Sports Nutr. 2:4–31.
- World Health Organization (WHO). Obesity and overweight. 2016. Available from: http://www.who. Int/mediacentre/factsheets/fs311/e n/. Accessed on 12 September 2016.