Systematic Review: The Burden of Post-operative Complications Following Colectomy for Ulcerative Colitis

Bandar Kamal MufrehAlsirhani¹, MasadMasaeedMasadAlmutairi², SaadMunawwikh Alshammari³, Abdulraouf Mohammad Altaleb⁴, Othman RushdyFilfilan⁵, Mohammed Abdulaziz Othman⁴, Mohammed Seror Bawahal⁶, Abdullah Hussain Muzaffar⁵, ZiyadNawafAljazi⁷, Yasameen Abdul Qayoom Esmail⁸, Maram Mohammed Al-Lahyani⁵, Salman Quaid Alanazi⁹, Mohammed YaseenAzher⁴, ZuhairMohmmad Al Aarbi¹⁰, Hussain Ali A Alaidarous⁵, Omar

Abdulkarim O Alkathiri¹¹, Amirah Ali Alshammari¹²,

Ali Jassim A Alnasser¹³

1-University Of Gezira, 2-University Of Gezira, 3-Lublin Medical University, 4-King Abdulziz University, 5-Umm Al-Qura University, 6-King Abdullah Hospital, 7-Prince Mutaib Bin Abdulaziz Hospital- Aljouf, 8-Taiz – Universaty- Yemen, 9-Warsaw Medical University, 10-Makkah University, 11-Batterjee Medical College, 12-Hail University, 13- king Faisal University.

ABSTRACT

Background: Ulcerative colitis (UC) patients failing medical management require colectomy.

Methods:Literature search in MEDLINE, CINAHL and Embase, targeting studies reporting the outcomes of colorectal procedures (from 2002 to 2016 with total and subtotal colectomy postoperative complications in adults with ulcerative colitis as an endpoint. Texts and authoritative Web sites were also reviewed then identification of papers according to the inclusion and exclusion criteria and data extraction were performed by two independent researchers.

Results:Following data extraction and synthesis, we identified 24 articles for review. Reporting outcomes from procedures conducted from 2002–2016. Most frequent short-term complications: infectious complications and ileus (mean incidence 21% and 19%), while most frequent long-term complications: pouchitis, fecal incontinence and small bowel obstruction (mean incidence 31%, 22% and 18%). Post-operative early complications (\leq 30 days) occurred in 18–63% of patients with ulcerative colitis while late complications (>30 days) occurred in 19–58% of patients. Rates of early infection and late pouch failure decreased significantly from 2002 to 2015 (22% to 2% respectively).

Conclusion:although Colectomy remains an appropriate therapeutic strategy for specific groups of patientsit is not the optimal cure for UC. Clinicians need to fully understand the various postoperative complications and comorbidities that are highly prevalent with over a third of patients expected to experience long-term or late arising post-operative complications. Thus, while surgical procedures are recommended as an appropriate therapeutic strategy for a specific group of patients, the post-operative complications associated with these surgical procedures should not be underestimated.

Keywords: Ulcerative Colitis, post-operative complications, colectomy ,pouchitis, colon surgery.

INTRODUCTION

The global burden of Ulcerative Colitis(UC) is significant and continues to rise, even in western countries where historical prevalence was already high¹. The natural history of UC suggests that in the years following diagnosis, only half of all patients achieve remission, with the remainder continuing to experience disease burden; this results in an increasing proportion requiring colectomy. After 10 years of treatment, over one-third of patients still have active disease and 20% will undergo colectomy.²

Even for patients who initially present with a limited extent of disease, such as those with

proctitis or proctosigmoiditis, UC will progress to a greater extent of disease extension in about onethird of patients, with 10–20% developing extensive colitis.³

Colectomy for UC is a technically demanding operation associated with morbidity and mortality 4,5 .Patients undergoing elective procedures have lower risk of postoperative mortality, ranging from 0.0% to $1.0\%^6$. In contrast, mortality in those requiring emergent colectomy was as high as $6.9\%^7$.Other factors that have been shown to

285

Received: 09 / 01 /2017 Accepted: 15/ 01 /2017 influence postoperative outcomes include older age and comorbidities⁸.

Several types of colorectal procedure may be performed, depending on patient characteristics and the precipitating indication for surgery. Subtotal colectomy with subsequent ileal pouchanal anastomosis (IPAA) is the most common procedure⁹.Historically, а restorative proctocolectomy has been viewed as a cure for UC¹⁰as it provides good functional outcomes and quality of life to the vast majority of the patients with UC¹¹.However, this surgical procedure is associated with a number of short- and long-term and comorbidities, complications such as pouchitis, faecal incontinence, irritable pouch syndrome, anastomotic ulcer and stenosis, cuffitis, missed or de-novo Crohn's disease and, in young females, reduced fecundity ¹². Thus, varying rates of failure of this procedure, defined as the necessity to remove the pouch or produce a permanent ileostomy, have been reported⁹.

Assessing the reported absolute rates of short- and long-term complications and comorbidities associated with colectomy for UC is important to help clinicians estimate the risks and benefits of colectomy vs. continued medical therapy, and consequently in making informed decisions on indications and timing of colectomy. In addition, there is a need for healthcare budget holders to appreciate the prevalence of these complications and comorbidities, as it has been demonstrated that patients experiencing complications incur greater costs for several years post-operatively, compared with patients who do not experience complications ^{13,14}.

METHODS

Literature search

The present systematic review (SR) is reported in line with the Preferred Reporting Items for Systematic Reviews and Meta-Analyses (PRISMA) guidelines.

Data Sources: electronic databases were searched: MEDLINE (including MEDLINE inprocess, from 1946); Embase (from 1980); The Cochrane Library (Evidence-based medicine reviews in OVID) including: the NHS Economic Evaluation Database (NHS EED) and Health technology assessment (HTA); Econlit (from 1886).**Search terms**included colectomy , colorectal surgery , +/complications

Data extraction

Search results were screened by scanning abstracts for the following *Inclusion Criteria*

- Randomized clinical trials (RCTs) and observational studies (prospective or retrospective non-RCTs) reporting colorectal surgical procedures for UC.
- Participants were to be aged 18 years or older, to be diagnosed with UC, and to have received a specified surgical procedure for UC, in any country.
- Randomized controlled trials (RCTs), controlled clinical trials (RCTs), comparative studies, studies with irrelevant endpoints were excluded.
- Relevant publications reporting colorectal surgical procedures for UC performed between 2002 and 2015 (2002 onwards is the date from which biological drugs began to be administered in clinical practice and these agents may have had an impact upon surgical complication rates.
- Surgical operation of concern : total and subtotal colectomy, ileal pouch-anal anastomosis (IPAA) with J pouch, S pouch or W pouch.

Independent reviewers reviewedthe studies, abstracted data, and resolved disagreements by consensus. Studies were evaluated for quality. A review protocol was followed throughout. A total of 24 studies were reviewed.

The study was done after approval of ethical board of King AbdulazizUniversity.

RESULTS

Searches identified 1123 publications in addition to another 36 publications that were found through manual research. After removal of duplicates, abstracts and titles 768publications were assessed as identified from title and abstract, and 340 papers were excluded. There were 56 papers full text could not be retrieved, also 297 papers excluded because they did not discuss the present study's relevant endpoint (complications, risk factors and burden of UC colectomy) and another 59 papers excluded for having the same cohort. We followed the Preferred Reporting Items for Systematic Reviews and Meta-Analyses (PRISMA) guidelines in reporting the results (Figure 1).

Finally, 24 publications were selected to be studied in the presentsystematic review.

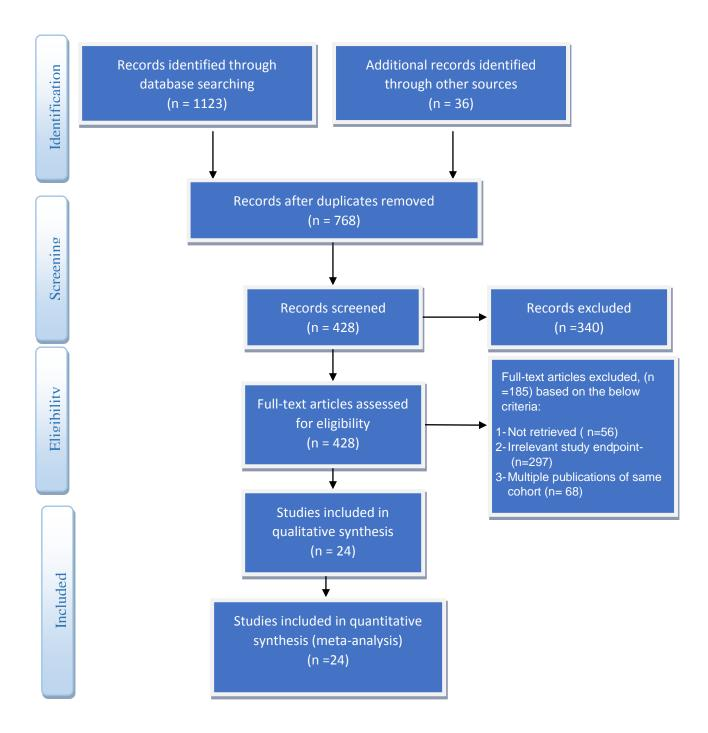


Figure 1: PRISMA flow diagram showing the selection process and steps of the literature search

Risk factors for postoperative complications

A validation study conducted by Christopher Ma et al.concluded thatage ≥ 65 increased the risk of postoperative complications by approximately 2fold (**Table 1**). Although emergent admission status was a risk factor for postoperative complication, the odds ratio for emergent admission was higher in the administrative database (OR 2.52 [1.80–3.52]) than that in the chart review (OR 1.49 [1.06–2.09]). The odds ratio for presence of \geq 1 Charlson comorbidity was also higher in administrative data (OR 2.91 [1.86–4.56]) as compared to chart data (OR 1.50 [1.05–2.15])³⁹.

Table (1): shows the relation between age and type of admission and incidence of complications

Risk Factor	(95%CI) n = 697*
Age	
18–34	1.0
35–64	0.83 (0.58–1.19)
65+	2.04 (1.18–3.52)
Admission Type	
Elective	1.0
Emergent	2.52 (1.80-3.52)
Charlson Comorbidity	
0	1.0
≥1	2.91 1.86–4.56)

OR - odds ratios; CI - confidence interval.

1. Quantitative analysis for short and long term complications

A quantitative analysis was done across all studies for Short- and long-term surgical complications and comorbidities summarized and illustrated in Figures 1 and 2, respectively

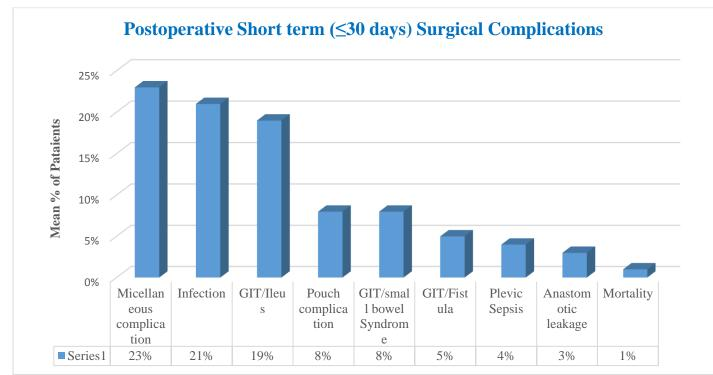


Figure 2: mean % of patients with complications of post-operative short-term (\leq 30 days) surgical complications across all studies

Bandar Alsirhani et al.

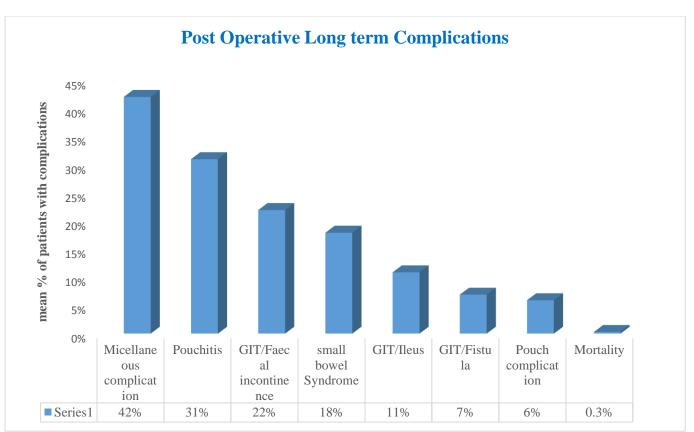


Figure 3: mean % of patients with complications) of post-operative long-term (>30 days) surgical complications across all studies.

2. Type of complications in patients undergoing colorectal procedures for UC

1. Mortality

Eleven studies analysing 5196 patients with UC¹⁵, ^{16, 17,18, 22,24, 48} reported post-operative mortality data. Of the eleven studies, eight reported the incidence of mortality within 30 days from the colorectal procedure, ^{15,17,19,20,28}two reported mortality post-operatively (one reported mortality as in-hospital complication), ^{15,22} one as a longterm complication – within 60 days after first operation, ²⁸ and one study did not report details on time of patients' death²⁴ Mortality rates ranged from 0 (0%) ^{18,20} to 16/559 (2.9%), ^{15,28} with a mean incidence of 1.0% across all included studies.

2. Infection

2.1. General Infectious complication

Eight retrospective studies analysing 1,134 patients with UC ^{17, 18,19,26,27,30,31, 32} reported the outcome of 'any infectious' complication (defined as the occurrence of ≥ 1 infectious complications in an individual patient during the study follow-up

period) as an early complication. The frequency of 'any infectious' complication ranged from 25/254 (10%) to 44/98 (45%) ²⁷; in neither of these particular control arms had patients received infliximab prior to surgery.

2.2. Common infectious complication: Pelvic sepsis or pelvic abscess

Five retrospective studies analyzing 1941 patients with UC, ^{17, 2328, 31, 32} reported pelvic sepsis or pelvic abscess as a complication of surgery. In three studies reporting pelvic sepsis as an early complication, ^{31, 23, 28} the frequency ranged from 0/27, 0/19 and 0/199 (0%) respectively, to 9/48 (19%) ²³ Of note, the 0% frequency of pelvic sepsis or pelvic abscess was reported in sub-groups of patients who underwent partial colectomy ²³ having been treated with different combinations of cyclosporine A, intravenous corticosteroids and infliximab, ³¹ or with anti-TNF-alpha 12 weeks prior to surgery²⁸ None of the included studies reported pelvic sepsis as late complication.

2. GIT complications

2.1. Small bowel obstruction

Six studies analysing 943 patients with UC, two of which were prospective ^{22,24} and four were retrospective,^{20, 21,26} reported the rates of small bowel obstruction (SBO). The frequency of early SBO ranged from 1/61 (2%) to 8/68 (12%) in two-stage procedure patients. ²⁴ The frequency of late SBO in two studies was 17% (58/332 and 30/179 respectively)^{21,22}.

2.2. Faecal incontinence

One prospective study analysing 179 patients with UC, ²² reported faecal incontinence following surgery, defined as major or minor leakage; the long-term incontinence was reported as 23/106 (22%) in a group of patients who underwent open IPAA, and 15/73 (21%) in a group of patients who underwent laparoscopic IPAA.

2.3. Fistula

One retrospective studyanalysing 430 patients with UC 23 reported the outcome of fistula. In this study, the frequency of early fistula ranged from 0 (0%), in patients who underwent partial colectomy or total proctocolectomy with ileostomy, to 3/48 (6%) in patients who underwent subtotal colectomy with ileostomy and Hartmann's procedure. The frequency of long-term fistula ranged from 0 (0%), in patients who underwent partial colectomy or total proctocolectomy with ileostomy and Hartmann's procedure. The frequency of long-term fistula ranged from 0 (0%), in patients who underwent partial colectomy or total proctocolectomy with ileostomy to 4/48 (8%) in patients who underwent subtotal colectomy with ileostomy and Hartmann's procedure²³.

2.4. Ileus

Postoperative ileus has long been considered an inevitable consequence of gastrointestinal surgery. The frequency of ileus ranged from 7/51 (14%) in a group of patients who had not been receiving infliximab prior to surgery to 6/20 (30%) in a group of patients who had been receiving infliximab prior to surgery. ¹⁷ The long-term complications ranged from 3/106 (3%) ²⁴ in open IPAA patients to 17/68 (25%) in a group of patients who underwent two-stage laparoscopic IPAA ²⁴

3. General pouch-related complications

Two retrospective studies analysing 382 patients with UC, ^{18,32} reported the outcome of 'general' pouch-related complications, the definition of which was study-specific. In all studies reporting

'general' pouch-related complications, data referred to early post-operative outcomes. The frequency of these complications ranged from 0 (0%) in one study reporting outcomes of patients who had previously received infliximab, 18,34 to 9/47 (19%) in patients who underwent IPAA and had also received infliximab prior to surgery 32 .

3.1. Pouchitis

Four studies analysing 946 patients with UC ^{35,36} reported pouchitis in a long-term follow-up (>30 days post-operatively). The frequency of pouchitis ranged from 1/12 (8%) ³⁶ to 237/576 (41%). ³⁵None of the included studies reported pouchitis as an early complication.

3.2. Pouch loss/pouch failure/pouch excision performed

Two studies ^{22,36} analysing 239 patients with UC, one prospective and one retrospective, reported severe pouch problems as a long-term outcome, with a frequency in a range of 0 (0%) ²² to 2/12 (17%). ³⁶Severe pouch problems lead to outcomes described as any of pouch loss, pouch excision or pouch failure. Pouch failure was defined as dysfunctional pouch requiring pouch excision or a permanent diversion by Moore *et al.*, ³⁶ and as pouch failure requiring excision by Fichera *et al.*²²

4. Anastomotic leakage

Anastomotic leaks may be divided into those which are clinically significant and those which are not. Subclinical leaks are more benign in their natural history compared with clinical leaks although quality of life and bowel function does not differ in these groups. 3 studies analyzing 1608 patients with UC, ^{18, 28,32} reported the association of an anastomotic leak with the pouch construction. The frequency range of anastomotic leakage reported as an early complication was from 1/199 (0.5%), ²⁸ to 5/52 (10%) ³³. Neither study included patients who had received anti-TNF therapy. Similarly, no evidence of anastomotic leakage as a late complication.

The observations and results of the present study concurred with a systematic review done by Peyrin-Biroulet*et al.*(2016)³⁴

DISCUSSION

In this systematic review, we summarized studies that assessed the he outcomes of colectomy and ileal pouch surgery for ulcerative colitis (UC). It was crucial to restrict this analysis patients who underwent surgery after 2002, when biological therapy was widely available for ulcerative colitis. The most frequent postoperative surgical complications after colorectal resections are surgical site infection, anastomotic leakage, intraabdominal abscess, ileus and bleeding .These complications have different influences on outcome and have to be diagnosed accurately. In order to meet certain quality standards it is essential to assess postoperative complications ³⁶ Risk factors in emergency, in elective open and laparoscopic colorectal surgery should be recognized prior to surgery in order to reduce complications and to initialize individualized treatment as soon as possible. However, some risk factors such as age, gender and prior abdominal surgery can obviously not be influenced before

surgery³⁷ Most profound outcome:

- 9–65% of patients with UC undergoing surgical procedures had early complications
- 31–55% of patients with UC undergoing surgical procedures experienced late complications
- 8–41% of patients with UC undergoing surgical procedures experienced pouchitis.

A meta-analysis published in 2012, which included 16 studies, reported the central estimate of the prevalence of nonchronic pouchitis (\leq 3 episodes per year) as 28%, chronic pouchitis (\geq 4 episodes per year) as 11% and small bowel obstruction as 18%.³⁵

Time trends analysis showed that the majority of early and late complications were not reported between 2010 and 2015 in the included studies. The paucity of reported data on post-operative complications during this time range might be due to the impact of the use of biologics in clinical practice upon the proportion of patients undergoing surgical procedures for UC and hence on the number of published studies. Alternatively, the lag time in publications may mean that the studies covering these years have yet to reach publication. Nonetheless, we found that the incidence rates of early infectious complication and pouch failure/pouch loss/pouch excision as late complication have decreased from 22% and 13% in 2002-2009 to 11% and 2% in 2010-2015 respectively. However, these findings should be interpreted cautiously as duration of follow-up and surgical management of these patients may vary across studies- however the present study had not the impact of medications such as anti-TNF in the scope of the study 38 .

Limitation of the study

The heterogeneity encountered in the UC patient populations analysed, procedures received, duration of follow-up, approaches of procedures used (open vs. laparoscopic) and definitions of outcomes reported in the included studies.

CONCLUSION

UC has a major impact on quality of life, and clinicians need to fully understand the various postoperative complications and comorbidities that are highly prevalent with over a third of patients expected to experience long-term or late arising post-operative complications. Thus, while surgical procedures are recommended as an appropriate therapeutic strategy for a specific group of patients, the post-operative complications associated with these surgical procedures should not be underestimated.

REFERENCES

- Molodecky NA *et al.* (2012): Increasing incidence and prevalence of the inflammatory bowel diseases with time, based on systematic review. Gastroenterology,142:46-64. 2.
- 2. Langholz E *et al.* (1994):Course of ulcerative colitis: analysis of changes in disease activity over years. Gastroenterology,107:3-11. 3.
- **3.** Henriksen M *et al.*(2006): Ulcerative colitis and clinical course: results of a 5-year population-based follow-up study (the IBSEN study). Inflamm. Bowel Dis., 12(7):543-50.
- 4. Cima RR, Pemberton JH (2005): Medical and surgical management of chronic ulcerative colitis. Arch Surg., 140 (3): 300-310. 10.1001/archsurg.140.3.300.
- Shen B, Remzi FH, Lavery IC, Lashner BA, Fazio VW (2008): A proposed classification of ileal pouch disorders and associated complications after restorative proctocolectomy. ClinGastroenterolHepatol., 6 (2): 145-158. 10.1016/j.cgh.2007.11.006. quiz 124
- Romanos J, Samarasekera DN, Stebbing JF, Jewell DP, Kettlewell MG, Mortensen NJ (1997): Outcome of 200 restorative proctocolectomy operations: the John Radcliffe Hospital experience. Br J Surg., 84 (6): 814-818. 10.1002/bjs.1800840623.
- Mikkola KA, Jarvinen HJ (1992): Management of fulminating ulcerative colitis. Ann ChirGynaecol., 81 (1): 37-41.

- 8. Kaplan GG, McCarthy EP, Ayanian JZ, Korzenik J, Hodin R, Sands BE (2008): Impact of hospital volume on postoperative morbidity and mortality following a colectomy for ulcerative colitis. Gastroenterology, 134 (3): 680-687.
- McLaughlin SD, Clark SK, Tekkis PP, Ciclitira PJ, Nicholls RJ(2008): Review article: restorative proctocolectomy, indications, management of complications and follow-up-a guide for gastroenterologists. *Aliment PharmacolTher*...27: 895–909.
- **10. Macdermott RP, Green JA(2007):** Refractory ulcerative colitis treatment. *GastroenterolHepatol.*, **3**: 64–9.
- 11. Fazio VW, Ziv Y, Church JM *et al.* (1995): Ileal pouch-anal anastomoses complications and function in 1005 patients. *Ann Surg.*, 222: 120–7.
- **12.** Dayan B, Turner D (2012):Role of surgery in severe ulcerative colitis in the era of medical rescue therapy. *World J Gastroenterol.*,18: 3833–8.
- 13. Loftus EV, Leonard P, Yang M, Hayes O, Mulani P, Chao J (2012): A retrospective study of colectomy complications and their associated costs for patients with ulcerative colitis. *Gastroenterology*, 1: S198.
- 14. Lindsay JO, Bergman A, Patel AS, Alesso SM (2015): Peyrin-Biroulet L. Systematic review: the financial burden of surgical complications in patients with ulcerative colitis. *Aliment PharmacolTher.*, 41: 1066–78.
- **15.** Frolkis A, Kaplan GG, Patel ABet al.(2014): Postoperative complications and emergent readmission in children and adults with inflammatory bowel disease who undergo intestinal resection: a population-based study. Inflamm Bowel Dis., 20: 1316–23.
- **16. Bikhchandani J, Polites SF, Wagie AE, Habermann EB, Cima RR (2015):** National trends of 3- versus 2-stage restorative proctocolectomy for chronic ulcerative colitis. Dis Colon Rectum., 58: 199–204.
- **17. Bregnbak D, Mortensen C, Bendtsen F** (2012): Infliximab and complications after colectomy in patients with ulcerative colitis. J CrohnsColitis , 6: 281–6.
- **18.** Gainsbury ML, Chu DI, Howard LAet *al.*(2010):Preoperative treatment with infliximab is not associated with an increased risk of short-term postoperative complications after colectomy with ileal pouch-anal anastomosis. Gastroenterology, 1: S867.
- **19.** Uchino M, Ikeuchi H, Matsuoka Het al.(2013): Infliximab administration prior to surgery does not increase surgical site infections in patients with ulcerative colitis. Int J Colorectal Dis ., 28: 1295– 306.

- Coakley BA, Telem D, Nguyen S, Dallas K, Divino CM (2013): Prolonged preoperative hospitalization correlates with worse outcomes after colectomy for acute fulminant ulcerative colitis. Surgery, 153: 242–8.
- **21. Dolejs S, Kennedy G, Heise CP (2011):** Small bowel obstruction following restorative proctocolectomy: affected by a laparoscopic approach? J Surg Res., 170: 202–8.
- 22. Fichera A, Silvestri MT, Hurst RD, Rubin MA, MichelassiF(2009): Laparoscopic restorative proctocolectomy with ileal pouch anal anastomosis: a comparative observational study on long-term functional results. J Gastrointest Surg., 13: 526–32.
- 23. Loftus EV Jr, Delgado DJ, Friedman HS, Sandborn WJ (2008): Colectomy and the incidence of postsurgical complications among ulcerative colitis patients with private health insurance in the United States. Am J Gastroenterol., 103: 1737–45.
- 24. Pandey S, Luther G, Umanskiy Ket al. (2011): Minimally invasive pouch surgery for ulcerative colitis: is there a benefit in staging? Dis Colon Rectum, 54: 306–10.
- **25.** Wallaert JB, De Martino RR, Marsicovetere PSet *al.* (2012): Venous thromboembolism after surgery for inflammatory bowel disease: are there modifiable risk factors? Data from ACS NSQIP. Dis Colon Rectum. , 55: 1138–44.
- **26.** Itabashi M, Ikeuchi H, Araki T *et al.* (2008): Effectiveness of leukocytapheresis in suppressing the occurrence of surgical site infections following surgery for ulcerative colitis. Surg Today, 38: 609–17.
- 27. Oshima T, Takesue Y, Ikeuchi Het al. (2013): Preoperative oral antibiotics and intravenous antimicrobial prophylaxis reduce the incidence of surgical site infections in patients with ulcerative colitis undergoing IPAA. Dis Colon Rectum, 56: 1149–55.
- 28. Norgard BM, Nielsen J, Qvist N, Gradel KO, de Muckadell OBS, Kjeldsen J(2012): Pre-operative use of anti-TNF-alpha agents and the risk of postoperative complications in patients with ulcerative colitis - a nationwide cohort study. Aliment PharmacolTher., 35: 1301–9.
- **29.** Colombo F, Sampietro G, Alice Fet al. (2013): Feasibility and safety of totally laparoscopic restorative proctocolectomy for ulcerative colitis in the elderly. A prospective cohort study. Abstract P502, European Crohn's and Colitis Organisation (ECCO). Poster presentations: Clinical: Therapy and Observation 2013.
- **30.** Eshuis EJ, Al Saady RL, Stokkers PCF, Ponsioen CY, Tanis PJ, Bemelman WA (2013): Previous infliximab therapy and postoperative complications

after proctocolectomy with ileum pouch anal anastomosis. J Crohns Colitis, 7: 142–9.

- **31. Nelson R, Liao C, Fichera A, Rubin DT, PekowJ(2014):** Rescue therapy with cyclosporine or infliximab is not associated with an increased risk for postoperative complications in patients hospitalized for severe steroid-refractory ulcerative colitis. Inflamm Bowel Dis. ,20: 14–20.
- **32.** Selvasekar CR, Cima RR, Larson DWet al. (2007): Effect of infliximab on short-term complications in patients undergoing operation for chronic ulcerative colitis. J Am Coll Surg. ,204: 956–62.
- **33.** Gainsbury ML, Chu DI, Howard LAet al.(2011): Preoperative infliximab is not associated with an increased risk of short-term postoperative complications after restorative proctocolectomy and ileal pouch-anal anastomosis. J Gastrointest Surg., 15: 397–403.
- 34. Peyrin-Biroulet L, Germain A, PatelA S and Lindsay J O (2016): Systematic review: outcomes and post-operative complications following colectomy for ulcerative colitis. Aliment PharmacolTher., 44: 807–816.

- **35.** Leonard P, Yang M, Chao J, Mulani P (2012): Complications associated with colectomy in patients with ulcerative colitis. Abstract P285, European Crohn's and Colitis Organisation (ECCO). Poster presentations: Clinical and Observation 2012.
- **36.** Dindo D, Demartines N, Clavien PA (2004): Classification of surgical complications: a new proposal with evaluation in a cohort of 6336 patients and results of a survey. Ann Surg., 240: 205-213.
- **37.** Kirchhoff P, Clavien P-A, Hahnloser D(2010): Complications in colorectal surgery: risk factors and preventive strategies. *Patient Safety in Surgery*, 4:5.
- 38. Billioud V, Ford AC, Tedesco ED, Colombel JF, Roblin X, Peyrin-Biroulet L (2013): Preoperative use of anti-TNF therapy and postoperative complications in inflammatory bowel diseases: a meta-analysis. J CrohnsColitis, 7: 853–67.
- 39. Christopher MA,Crespin M, ProulxMC,DeSilvaS,Hubbard J, Prusinkiewicz M, Nguyen GC ,PanaccioneR,Ghosh S, Myers RP, QuanH and Kapla GG(2012): Postoperative complications following colectomy., MC Gastroenterology,12:39.