# **RESPONSE OF SALT STRESSED ROSEMARY PLANTS TO ANTISTRESS AGENTS**

Hanan M.H. Ali\* and Mona G. Attia\*\*

\*Horticulture Research Institute, Agricultural Research Center, Giza, Egypt. \*\*Soil, Water and Environment Research Institute, Agricultural Research Center, Giza, Egypt.



Scientific J. Flowers & **Ornamental Plants**, 2(3):249-264 (2015).

**Received:** 4/11/2015

**Revised by:** 

El-Sheikh Univ.

Prof. Dr. I.M.A. Haridy, Hort. Res. Inst., ARC.

**ABSTRACT:** A pot experiment was carried out during two successive seasons (2014 and 2015) at Salinity and Alkalinity Soil Research Laboratory in Alexandria. The goal of this work was to study the response of rosemary (Rosmarinus officinalis L.) plants irrigated with saline water at 0, 2000 and 4000 ppm NaCl to the application of antistress agents (salicylic acid "SA" at 0 and 0.2 mM and diatomaceous earth "DDM" at 0 and 6 g/10 kg soil). The effect of these antistress agents on the vegetative growth, volatile oil percentage and its chemical composition were recorded. In general results indicated that irrigation with saline water and antistress agents ( DDM and SA each of them solely) had a significant effect on vegetative growth expressed as plant height, number of branches/plant, herb fresh and air dry weights and volatile oil percentage as compared to control in most treatments in both cuts of the two seasons. Moreover the plants received diatomaceous earth (DDM) at 6 g/10 kg soil combined with irrigation with non saline water (tap water) recorded the highest values of vegetative growth and volatile oil percentage in both seasons at the two cuts. Also the highest camphor content was achieved with Prof. Dr. E.S. Nofal, Kafr this treatment. Proline content was decreased with increasing the rate of diatomaceous earth followed by salicylic acid, this refers to the response of rosemary plants grown under salt stress to the application of antistress agents (DDM and SA).

> Key words: Rosemary, Rosmarinus officinalis L., saline water, salicylic acid, vegetative growth, volatile oil percentage, volatile oil composition.

#### **INTRODUCTION**

Rosemary (Rosmarinus officinalis L.) Lamiaceae, is an evergreen plant typical of Mediterranean region. Rosemary has long been considered an important plant for its essential oil used in perfumes and medicine (Miguel et al., 2007). The plant was reported to possess several medicinal properties like carminative, stomachic, nervine spasmodic and stimulant. The leaves were also reported to possess antioxidant properties and used for culinary purposes (Singh and Guleria, 2013). The volatile oil exhibit some medicinal purposes such as antiinflammatory, antiseptic, antispasmodic and anti-diabetic (Juhas et al., 2009; Abu Al-Basal. 2010 and Beninca et al., 2011).

Million hectares of agricultural areas as well as for the newly reclaimed lands is affected by varying degrees of salinity or sodicity. The major constraints for plant growth is the excessive uptake of mainly cl<sup>-</sup> and Na<sup>+</sup> as well as nutrients. To ensure food security and sustainable economy, there is dire need to find ways to improve salinity tolerance of various cultivated crops. Various chemical, physical and biological strategies are adopted for economic crop production under salt stress. Of all these strategies, exogenous application of nutrients has gained a considerable ground as a shotgun approach to ameliorate the adverse effects of salt stress (Tahir et al., 2006). Mineral nutrient application that ameliorated the adverse effect of salt stress were either essential as K, Ca, N... etc (Akram et al., 2007), or non-essential as Si (Tahir et al., 2006 and Hanafy et al., 2008). Recent investigations showed Si efficiencies in mitigating salinity in various plants for instance the shoot and root growth was severely inhibited in rice grown at 100 mM NaCl was significantly ameliorated by Si addition at 0.89 mM (Ahmad et al., 1992). Moreover Si supply to rose imposed under different salinity levels significantly enhanced their vegetative growth, improved the overall plant appearance and resulted in a higher number of marketable flowers or plant (Ulmer, 2010). Si was also able to enhance the fresh and dry weights, plant height, girth, internode length, number of tillers and plants, number of fruits or plant mean fruit weight (Ashraf, 2008 on sugar cane; Savvas et al., 2009 on Zucchini alteviates and Hashemi et al., 2010 on Brassica napus L.)

Diatomites (DDM) is a natural occurring sedimentary rock primarily composed of fossilized remains of fresh water diatoms. It is chemically composed of Sio<sub>2</sub> (86 to 89%) in a soluble form available to plants and small amount of trace elements. It is considered as a complete, long lasting, recyclable and environmentally friendly soil enhancer improving by the physical structure of soil, aerating the plants root zone, minimizing leaching and runoff thus increasing soil, water retention and reducing watering subsequently, diatomite promotes stronger, healthier, higher-yielding plants that mature quickly and acquire self resistance against abiotic and biotic stresses (Kruger, 2006; Jessen, 2007; Abdalla, 2009 and Abdalla, 2011 a).

Antioxidants, are designing of chemicals, when added in small quantities to a materials, react rapidly with the free radical intermediates of an autoxidation chain and stop their progressing. It has been reported that plants with high level of antioxidants, whether constitutive or induced have greater such oxidative damage resistance to (Mullineaux and Creissen, 1997). The primary components of this antioxidant include carotenoids. system ascorbate. glutathione, vitamin Е  $(\alpha$ -tocopherols) flavonoids, phenolic acids other phenols, alkaloids, polyamines and miscellaneous compounds. Number of studies indicated that the degree of oxidative cellular damage in plants exposed to abiotic stress is controlled by the capacity of antioxidative systems (Mekersie et al., 1996).

Salicylic acid (SA) is a phenolic compound of hormonal nature produced by plants and plays an important role in response to abiotic stresses and pathogen attack (Noreen et al., 2009 and He et al., 2002). SA has also been studied for its effects on various physiological processes related to growth and development of plants under normal conditions. Among these effects are the induction of flowering in herbaceous species (Hegazi and El-Shravi, 2007). Stimulation of root developments, stomatal closure and transpiration (Singh and Guleria, 2013). The effect of SA as an endogenous regulator of flowering was demonstrated in number of plant species belonging to different families (Hayath et al., 2007). In addition to regulate flowering time, reproductive developments and links defense response (Martinez et al., 2004). Exgenous application of SA at 1 and 2 mM enhanced shoot, root and total plant dry weight under no salt stress in (Calendula officinalis, L), besides providing an early flowering and high number of floral buds per plant (Bayat et al., 2012).

The goal of the present work was to investigate the influence of diatomites (DDM) and salicylic acid (SA) on the growth, yield and volatile oil of rosemary (*Rosmarinus officinalis* L.) plants under salt stress.

### **MATERIALS AND METHODS**

A pot experiment was conducted at Experimental Farm of Salinity and Alkalinity Soil Research Laboratory, Alexandria, Egypt, in two seasons of 2014 and 2015.

#### 1. Plant materials and procedures:

Small rosemary plants obtained from cuttings were cultivated in plastic pots (30 cm in diameter each pot was contained 10 kg soil) on 28<sup>th</sup> March, 2014 and 2015.

#### 2. Chemical fertilization:

The chemical fertilizers (NPK) were ammonium sulphate (20.6% N), calcium super phosphate (15.5%  $P_2O_5$ ) and potassium sulphate (48%  $K_2O$ ). NPK fertilizers were added at the recommended level in four doses, the 1<sup>st</sup> was for all phosphorous amount which was added during soil preparation, the rest (NK) were applied in three equal doses the 1<sup>st</sup> was applied 45 days after planting, the second was added 30 days after the first one and the third was applied 10 days after the first cut.

#### 3. Layout of the experiment:

The experiment layout was designed in split plot included nine treatments each treatment was replicated three times and every replicate consisted of nine pots (1 plant/pot). Irrigation with saline water occupied the main plots, while diatomite and salicylic acid treatments (antistress agents) were arranged in subplots. The analysis of variance (ANOVA) was conducted and the means of the treatments were compared using L.S.D. at 5% the statistical analysis according to (Snedecor and Cochran, 1980).

#### 4. Treatments:

- a. Irrigation with saline water was done at 0, 2000, and 4000 ppm NaCl.
- b. Diatomite (DDM) is a natural diatomaceous earth originated from fossilized remains of fresh water cell wall impregnated with silica. It contains some elements as shown in Table (1).

Table 1. Major elements in diatomaceous earth<br/>according to (Abdalla, 2011 b).

	Abualia, 2011 DJ.
Major elements	%
SiO <sub>2</sub>	89.00
Al <sub>2</sub> O <sub>3</sub>	5.95
Fe <sub>2</sub> O <sub>3</sub>	0.88
CaO	0.10
K <sub>2</sub> O	0.63
MgO	0.20
Na <sub>2</sub> O	0.32
TiO <sub>2</sub>	0.29
H <sub>2</sub> O	3.00

Diatomite (DDM) was added to pots at the rates of 0, 6 g/10 kg soil. The application of diatomite was divided into four doses, the first and second were after 30 and 45 days from planting. The third one was applied after the first cut and the fourth after 15 days from the third doses.

c. Salicylic acid (SA) was sprayed at 0 and 0.2 mM. The application of SA was divided into four doses, the first spray was conducted two weeks after planting, the second was done 21 days after the first one, the third was applied one week after the 1<sup>st</sup> cut and the fourth was added three weeks after the third dose.

The plants were harvested twice, the first cut was on  $25^{\text{th}}$  July and the second one on  $8^{\text{th}}$  October in both seasons.

#### 5. Data recorded:

The following data were recorded

- 1. Plant height (cm) and number of branches/plant.
- 2. Herb fresh and dry weights (air dried)
- 3. Volatile oil percentage was determined in dry herb (air dried) according to (British Pharmacopeia, 1963).
- 4. Volatile oil constituents, oil samples were taken from the oil obtained in the first cut of the second season and were analyzed using gas liquid chromatography (GLC) to determine their constituents according to (Bunzen *et al.*,1969 and Hoftman, 1967).
- 5. Proline content in dry leaves was determined according to (Bates *et al.*, 1973).

# **RESULTS AND DISCUSSION**

#### 1. Vegetative growth

# a. Plant height and number of branches/plant:

Data in Table (2) indicated that irrigation with saline water had a significant effect on plant height and number of branches/plant in both seasons. It was clear that the tallest plants in the first and second seasons at the two cuts were irrigated with non saline water (tap water) giving 48.48 and 48.34 cm at first and second cuts in the first season respectively. The same trend was observed in the two cuts of the second season. The shortest plants were those irrigated with saline water at 4000 ppm NaCl as shown in Table (2).

As for the effect of antistress agents (DDM and SA) on plant height, the application of antistress agents was found to have a significant effect in this respect. The addition of DDM had a significant effect on plant height of rosemary plants in the two seasons except for the first cut of the first season *ie.* rosemary plants showed no significant effect on plant height due to DDM at the first cut only. Tallest plants were those received DDM at 6 g/10 kg soil giving 43.57 and 40.78 cm at the first and second cuts respectively. In the second season the recorded data were 50.92 and 45.85 cm at the first and second cuts respectively. Control plants were the shortest plants giving 41.46 cm for the first cut and 38.87 cm for the second one in the first season, while in the second season the value were 48.05 and 44.15 cm at first and second cuts respectively. These results are in agreement with those reported by (Tahir et al., 2006; Ulmer, 2010 and Abdalla, 2011 b). Diatomaceous earth (DDM) being chemically of Sio<sub>2</sub> (82-89%), Si application can balance nutrient element in plant tissue through the suppression of Al, Mn and Na and by mediating the uptake of others, namely P, Mg, K, Fe, Cu and Zn. Tuna et al. (2008) found that the concentrations of Ca and K in wheat plants depressed under

salinity but increased markedly in shoots and roots after Si treatment. Na uptake was higher in plants grown under salinity, however Si application significantly reduced Na and Cl uptake, resulting in a significant increase in K:Na selectivity ratio in shoots (Tahir et al., 2006 and Ulmer, 2010). Also the efficacy of salicylic acid (SA) as antistress substance has been discussed in many investigations. Salicylic acid (SA) has been shown to be an essential signal molecule involved in both local defense and induction of systemic resistance response of plants after salt stress. SA a plant phenolic, is considered as a hormone now like endogenous regulator (Wasti et al., 2012). The addition of SA to broad bean plant significantly correct the negative effects of sea water irrigation on growth parameters (Azooz et al., 2011). Also Syeed et al. (2011) on Brassica juncea L. reported that application of 0.5 mM SA alleviated the negative effects of 50 mM NaCl maximally, but 1.0 mM SA proved inhibitory.

Regarding the interaction between irrigation with saline water and antistress agents (DDM and SA) treatments on plant height, it was clear that there were insignificant differences on plant height at the two cuts in both seasons compared with control plants (grown at normal conditions) as shown in Table (2). These results mean that antistress agents gave positive effect on growth parameters (in term of plant height and branches), they reduced the harmful effect of salinity.

The same trend was observed in number of branches/plant the highest number of branches was recorded when the plants were irrigated with non-saline water (tap water) giving 18.30 and 18.01 branches/plant in the first and second cuts of the first season respectively. Also in the second seasons, the values were 19.08 and 18.80 branches/plant at the first and second cuts respectively.

Regarding the effect of antistress agents on number of branches data presented in Table (2) showed that the highest values of the first season were obtained when

						Plant height (cm)	ight (cm	(1								
Saline water	ter			1 <sup>st</sup> season	ason							2 <sup>nd</sup> season	ason			
/		1 <sup>st</sup>	1 <sup>st</sup> cut			2 <sup>nd</sup> cut	cut			1 <sup>st</sup>	1 <sup>st</sup> cut			2 <sup>nd</sup>	2 <sup>nd</sup> cut	
ANS	$\mathbf{S}_{0}$	S1	$S_2$	Mean	$\mathbf{S}_{0}$	S1	$S_2$	Mean	$\mathbf{S}_{0}$	S1	$S_2$	Mean	$\mathbf{S}_{0}$	S1	$\mathbf{S_2}$	Mean
Control	47.59	44.43	32.37	41.46	47.99	41.27	27.34	38.87	54.16	51.42	38.56	48.05	49.35	45.82	37.27	44.15
DDM (6'ġ/10'kg soil)	49.35	45.13	36.24	43.57	49.45	43.63	32.25	40.78	57.91	54.85	40.00	50.92	50.91	47.39	39.24	45.85
SA (0.2'hM)	48.49	44.80	35.64	42.78	47.59	41.42	31.43	40.15	56.19	51.81	39.28	49.09	50.72	46.52	38.05	45.10
Mean	48.48	44.78	34.55		48.34	42.11	30.34		56.09	52.69	39.28		50.33	46.58	38.19	
LSD at 5% Irrigation	2.30				4.05				2.36				3.28			
LSD at 5% ANS	NS				1.73				1.50				1.78			
LSD at 5% Interaction	NS				NS				NS				NS			
					Numł	Number of branches/plant	anches	/plant								
Control	16.65	11.61	5.60	11.29	16.34	10.75	5.08	10.72	17.90	12.45	7.60	12.65	17.61	11.86	7.19	12.22
DDM(8'\g/10'kg soil)	19.72	15.19	9.84	14.92	19.43	14.48	9.43	14.45	20.26	15.98	10.64	15.63	19.81	15.58	10.15	15.18
SA(0.2'hM)	18.53	12.87	8.31	13.24	18.25	12.58	7.91	12.91	19.08	14.10	9.14	14.11	18.99	13.90	8.99	13.99
Mean	18.30	13.22	7.92		18.01	12.60	7.47		19.08	14.18	9.13		18.80	13.81	8.78	
LSD at 5% Irrigation	0.76				0.60				0.50				0.52			
LSD at 5% ANS	0.71				0.61				0.51				0.54			
LSD at 5% Interaction	NS				NS				NS				NS			
S <sub>0</sub> = NaCl 0 ppm S1= NaCl 2000 ppm S2= NaCl 4000 nnm		DDM = diatomaceous earth SA = salicylic acid ANS = antistress agents (DDM and SA)	DDM = diatomae SA = salicylic acid ANS = antistress a	diatomaceous earth cylic acid distress agents (DD	earth	(A) And SA)	_									

rosemary plants treated with DDM at 6 g/10kg soil giving 14.92 and 14.45 branches/plant at the first and second cuts and 15.63 and 15.18 in the second season at the first and second cuts respectively. The lowest values 11.29 and 10.72 branches/plant was obtained from untreated plants (control) in the first season at the two cuts. In the second season the values were 12.65 and 12.22 branches/plant in the first and second cuts respectively.

Concerning the effect of interaction on number of branches/plant the results showed insignificant differences in both seasons at the two cuts.

# b. Herb fresh and dry weights of aerial parts:

Data presented in Table (3) showed that, irrigation with saline water had a significant effect on herb fresh and dry weights in the two seasons. Increasing the concentration of NaCl in water significantly decreased herb fresh and dry weights of aerial parts in both seasons in the two cuts. The lowest fresh and dry weights/plant were recorded when the rosemary plants were irrigated with saline water at 4000 ppm NaCl. These results may be due to salt stress is known to induce oxidative damage to plant cells from reactive oxygen species this can lead to a reduction in plant vield (Azevedo et al., 2006). The reactive oxygen species this can damage membranes, photosynthetic pigments proteins, DNA and lipids (Fahmy et al., 1998) for stress protection, plants have developed enzymatic and non enzymatic scavenging mechanisms for the reactive oxygen species (Demiral and Turkan, 2005). These scavenging mechanisms, such as the production of catalase to reduce hydrogen peroxide (Herandez et al., 2000) enable the plant to maintain growth under stress condition.

As for the effect of antistress agents (DDM and SA) on the fresh and dry weights of rosemary plants, it was clear that diatomaceous earth (DDM) was effective in this concern than the salicylic acid (SA). The highest values recorded when rosemary plants were treated with DDM at the rate 6 g/10 kg soil giving 122.77, 120.33 g fresh weight and 54.45, 53.31 g dry weight/plant in the first and second cuts, respectively. The same trend was observed in the second season for the two cuts, the values were (128.28, 124.74 g fresh and 56.76, 55.20 g dry weight/plant). These results may be due to high silica uptake which improved resistance and increased plant growth rate and yield (Marschner, 1986; Pirorr, 1986 and Belanger, 1995). Lowest fresh and dry weights were obtained from untreated plants (control).

the interaction effects Concerning irrigation with between saline water treatments and antistress agents (DDM and SA). Data in Table (3) showed that highest values (161.54, 161.40 g/plant fresh weight and 71.85, 71.18 g dry weight/plant) recorded when the plants were irrigated with non saline water (tap water) and treated with DDM at 6 g/10 kg soil. The same trend was observed in the second season.

These results are in agreement with (Marschner, 1986; Pirorr, 1986; Belanger *et al.*, 1995 and Abdalla *et al.*, 2011 b) reported that, the application of diatomaceous earth (DDM) has been shown to correct the negative effects of salinity on plant growth. Also (Shabani *et al.*, 2009 and Simaei *et al.*, 2011) stated that spraying salicylic acid (SA) improved plant resistance and decreased the deleterious effects induced by NaCl salinity.

The increment in herb weight may be due to effective role of both DDM and SA in increasing photosynthesis consequently more metabolic activities which led to an increment in plant growth.

#### 2. Volatile oil percentage:

Data in Table (4) showed the effect of irrigation with saline water, diatomaceous earth (DDM), salicylic acid (SA) and the interaction between them on volatile oil of rosemary plants. It was found that, volatile oil percentage showed a decreased tendency

Herb fresh weight/plant (g)           I <sup>n</sup> cut         I <sup>n</sup> cuto         2 <sup>nd</sup> cut         <	weights/plant (g) of <i>Rosmarinus officinalis</i> L. plants in 2014 and 2015 seasons for two cuts.	nt (g) of .	Kosma	irinus (	officine	tlis L. J	olants	in 201	4 and 2	015 se	asons l	for two	o cuts.					
Saline water         1" curt         2" curt <th block"="" colspa="6&lt;/th&gt;&lt;th&gt;&lt;/th&gt;&lt;th&gt;&lt;/th&gt;&lt;th&gt;&lt;/th&gt;&lt;th&gt;&lt;/th&gt;&lt;th&gt;&lt;/th&gt;&lt;th&gt;Herb&lt;/th&gt;&lt;th&gt;fresh w&lt;/th&gt;&lt;th&gt;eight/p&lt;/th&gt;&lt;th&gt;lant (g)&lt;/th&gt;&lt;th&gt;&lt;/th&gt;&lt;th&gt;&lt;/th&gt;&lt;th&gt;&lt;/th&gt;&lt;th&gt;&lt;/th&gt;&lt;th&gt;&lt;/th&gt;&lt;th&gt;&lt;/th&gt;&lt;th&gt;&lt;/th&gt;&lt;th&gt;&lt;/th&gt;&lt;/tr&gt;&lt;tr&gt;&lt;th&gt;I&lt;sup&gt;n&lt;/sup&gt; cut         &lt;math&gt;2^{nl}&lt;/math&gt; cut         I&lt;sup&gt;n&lt;/sup&gt; cut         I         I&lt;sup&gt;n&lt;/sup&gt; cut         I         I&lt;sup&gt;n&lt;/sup&gt; cut         I&lt;sup&gt;n&lt;/sup&gt; cut         I&lt;sup&gt;n&lt;/sup&gt; cut         I&lt;sup&gt;n&lt;/sup&gt; cut         I&lt;sup&gt;n&lt;/sup&gt; cut         I&lt;sup&gt;n&lt;/sup&gt; cut         I         I&lt;sup&gt;n&lt;/sup&gt; cut         I         I&lt;sup&gt;n&lt;/sup&gt; cut         I         I&lt;sup&gt;n&lt;/sup&gt; cut         &lt;th&lt;/th&gt;&lt;th&gt;Saline wat&lt;/th&gt;&lt;th&gt;er&lt;/th&gt;&lt;th&gt;&lt;/th&gt;&lt;th&gt;&lt;/th&gt;&lt;th&gt;1&lt;sup&gt;st&lt;/sup&gt; se:&lt;/th&gt;&lt;th&gt;ason&lt;/th&gt;&lt;th&gt;&lt;/th&gt;&lt;th&gt;&lt;/th&gt;&lt;th&gt;&lt;/th&gt;&lt;th&gt;&lt;/th&gt;&lt;th&gt;&lt;/th&gt;&lt;th&gt;&lt;/th&gt;&lt;th&gt;2&lt;sup&gt;nd&lt;/sup&gt; se&lt;/th&gt;&lt;th&gt;ason&lt;/th&gt;&lt;th&gt;&lt;/th&gt;&lt;th&gt;&lt;/th&gt;&lt;th&gt;&lt;/th&gt;&lt;/tr&gt;&lt;tr&gt;&lt;th&gt;S_0S_1S_1S_1S_1S_1S_1S_1S_1S_1S_1S_1S_1S_1rol137.0693.3549.3293.24135.6188.2445.6989.85142.32106.5553.55100.81138.45102.4851.07(6%)10,kg soil)161.54129.7377.04122.77160.40125.4875.10120.33164.32135.6180.98119.3465.77130.6780.981270h)150.22114.6161.5608.80149.02109.4656.58105.02183.36119.3465.7880.981270h)150.22114.6161.5608.80148.34107.7359.12105.02183.36157.0065.7865.79159.3465.781280h)149.61112.5662.64148.34107.7359.12105.02183.36157.0065.78150.6655.78155.0665.78155.0665.7865.79119.3465.781290h)2.623.463.463.463.463.463.4617.7014.83177.701.451256InteractionNSAAAAAAAAAAA1291h60.645.852.18242.552.1417.701.452.3617.701.451201h60.645.852.18242.567.11855.233.2760.7053.6444.&lt;/th&gt;&lt;th&gt;/&lt;/th&gt;&lt;th&gt;&lt;/th&gt;&lt;th&gt;1&lt;sup&gt;st&lt;/sup&gt;&lt;/th&gt;&lt;th&gt;cut&lt;/th&gt;&lt;th&gt;&lt;/th&gt;&lt;th&gt;&lt;/th&gt;&lt;th&gt;2&lt;sup&gt;nd&lt;/sup&gt;&lt;/th&gt;&lt;th&gt;cut&lt;/th&gt;&lt;th&gt;&lt;/th&gt;&lt;th&gt;&lt;/th&gt;&lt;th&gt;1&lt;sup&gt;st&lt;/sup&gt;&lt;/th&gt;&lt;th&gt;cut&lt;/th&gt;&lt;th&gt;&lt;/th&gt;&lt;th&gt;&lt;/th&gt;&lt;th&gt;2&lt;sup&gt;nd&lt;/sup&gt;&lt;/th&gt;&lt;th&gt;cut&lt;/th&gt;&lt;th&gt;&lt;/th&gt;&lt;/tr&gt;&lt;tr&gt;&lt;th&gt;rol137.0693.3549.3293.24135.6188.2445.6989.85142.32106.5553.55100.81138.45102.4851.071 (6\\$V10\\$W\$ soil)161.54129.7377.04122.77160.40125.4875.10120.33164.32135.6184.91128.2865.57130.6780.981.21\\$M\$150.22114.6161.560.880149.02109.4656.58105.02158.36121.0169.98116.45155.07119.3465.781.21\\$M\$1.201.21.5662.64148.34107.7359.12155.00121.0669.48152.03117.5065.781.702.623.463.463.463.4751.702.451.701.831.751.831.703.55I.77010.952.457.11855.5233.217.27160.0037.5756.7671.9457.821.7066.4750.7239.2757.1855.5233.2353.3172.7160.0037.5756.7671.9457.822.100066.3251.3231.7365.7147.6726.1668.5853.5631.7867.3051.9253.832.10166.3251.3251.3172.7160.0037.5756.7671.9457.8235.832.10166.3251.3251.3253.3172.7160.0037.5756.7671.9457.8235.83&lt;&lt;/th&gt;&lt;th&gt;ANS&lt;/th&gt;&lt;th&gt;S&lt;/th&gt;&lt;th&gt;S1&lt;/th&gt;&lt;th&gt;&lt;math&gt;S_2&lt;/math&gt;&lt;/th&gt;&lt;th&gt;Mean&lt;/th&gt;&lt;th&gt;&lt;math&gt;\mathbf{S}_{&lt;b&gt;0&lt;/b&gt;}&lt;/math&gt;&lt;/th&gt;&lt;th&gt;S,&lt;/th&gt;&lt;th&gt;&lt;math&gt;S_2&lt;/math&gt;&lt;/th&gt;&lt;th&gt;Mean&lt;/th&gt;&lt;th&gt;S&lt;sub&gt;0&lt;/sub&gt;&lt;/th&gt;&lt;th&gt;S1&lt;/th&gt;&lt;th&gt;&lt;math&gt;\mathbf{S_2}&lt;/math&gt;&lt;/th&gt;&lt;th&gt;Mean&lt;/th&gt;&lt;th&gt;&lt;math&gt;\mathbf{S}_{&lt;b&gt;0&lt;/b&gt;}&lt;/math&gt;&lt;/th&gt;&lt;th&gt;&lt;math&gt;\mathbf{S_1}&lt;/math&gt;&lt;/th&gt;&lt;th&gt;&lt;math&gt;S_2&lt;/math&gt;&lt;/th&gt;&lt;th&gt;Mean&lt;/th&gt;&lt;/tr&gt;&lt;tr&gt;&lt;th&gt;oi) &lt;math&gt; 6 .54 &lt;/math&gt; &lt;math&gt; 29.73 &lt;/math&gt; &lt;math&gt;77.04 &lt;/math&gt; &lt;math&gt; 22.77 &lt;/math&gt; &lt;math&gt; 60.40 &lt;/math&gt; &lt;math&gt; 25.48 &lt;/math&gt; &lt;math&gt;75.10 &lt;/math&gt; &lt;math&gt; 20.33 &lt;/math&gt; &lt;math&gt; 64.32 &lt;/math&gt; &lt;math&gt; 35.06 &lt;/math&gt; &lt;math&gt; 316.45 &lt;/math&gt; &lt;math&gt; 55.07 &lt;/math&gt; &lt;math&gt; 19.34 &lt;/math&gt; &lt;math&gt; 52.38 &lt;/math&gt; &lt;math&gt; 52.36 &lt;/math&gt; &lt;math&gt; 112.56 &lt;/math&gt; &lt;math&gt; 61.56 &lt;/math&gt; &lt;math&gt; 08.80 &lt;/math&gt; &lt;math&gt; 49.02 &lt;/math&gt; &lt;math&gt; 09.46 &lt;/math&gt; &lt;math&gt; 55.88 &lt;/math&gt; &lt;math&gt; 07.73 &lt;/math&gt; &lt;math&gt;59.18 &lt;/math&gt; &lt;math&gt; 16.45 &lt;/math&gt; &lt;math&gt; 55.07 &lt;/math&gt; &lt;math&gt; 19.34 &lt;/math&gt; &lt;math&gt; 52.38 &lt;/math&gt; &lt;math&gt; 15.48 &lt;/math&gt; &lt;math&gt; 52.30 &lt;/math&gt; &lt;math&gt; 17.50 &lt;/math&gt; &lt;math&gt; 57.78 &lt;/math&gt; &lt;math&gt; 130.61 &lt;/math&gt; &lt;math&gt; 120 &lt;/math&gt;&lt;/th&gt;&lt;th&gt;Control&lt;/th&gt;&lt;th&gt;137.06&lt;/th&gt;&lt;th&gt;93.35&lt;/th&gt;&lt;th&gt;49.32&lt;/th&gt;&lt;th&gt;93.24&lt;/th&gt;&lt;th&gt;135.61&lt;/th&gt;&lt;th&gt;&lt;/th&gt;&lt;th&gt;45.69&lt;/th&gt;&lt;th&gt;89.85&lt;/th&gt;&lt;th&gt;&lt;/th&gt;&lt;th&gt;106.55&lt;/th&gt;&lt;th&gt;53.55&lt;/th&gt;&lt;th&gt;100.81&lt;/th&gt;&lt;th&gt;138.45&lt;/th&gt;&lt;th&gt;102.48&lt;/th&gt;&lt;th&gt;51.07&lt;/th&gt;&lt;th&gt;97.33&lt;/th&gt;&lt;/tr&gt;&lt;tr&gt;&lt;th&gt;&lt;/th&gt;&lt;th&gt;DDM (6'ġ/10'kg soil)&lt;/th&gt;&lt;th&gt;161.54&lt;/th&gt;&lt;th&gt;129.73&lt;/th&gt;&lt;th&gt;&lt;/th&gt;&lt;th&gt;122.77&lt;/th&gt;&lt;th&gt;160.40&lt;/th&gt;&lt;th&gt;125.48&lt;/th&gt;&lt;th&gt;75.10&lt;/th&gt;&lt;th&gt;120.33&lt;/th&gt;&lt;th&gt;164.32&lt;/th&gt;&lt;th&gt;135.61&lt;/th&gt;&lt;th&gt;84.91&lt;/th&gt;&lt;th&gt;128.28&lt;/th&gt;&lt;th&gt;162.57&lt;/th&gt;&lt;th&gt;130.67&lt;/th&gt;&lt;th&gt;80.98&lt;/th&gt;&lt;th&gt;124.74&lt;/th&gt;&lt;/tr&gt;&lt;tr&gt;&lt;th&gt;&lt;/th&gt;&lt;th&gt;SA (0.2'mM)&lt;/th&gt;&lt;th&gt;150.22&lt;/th&gt;&lt;th&gt;114.61&lt;/th&gt;&lt;th&gt;-&lt;/th&gt;&lt;th&gt;108.80&lt;/th&gt;&lt;th&gt;149.02&lt;/th&gt;&lt;th&gt;109.46&lt;/th&gt;&lt;th&gt;56.58&lt;/th&gt;&lt;th&gt;105.02&lt;/th&gt;&lt;th&gt;&lt;/th&gt;&lt;th&gt;121.01&lt;/th&gt;&lt;th&gt;69.98&lt;/th&gt;&lt;th&gt;116.45&lt;/th&gt;&lt;th&gt;155.07&lt;/th&gt;&lt;th&gt;119.34&lt;/th&gt;&lt;th&gt;65.28&lt;/th&gt;&lt;th&gt;113.23&lt;/th&gt;&lt;/tr&gt;&lt;tr&gt;&lt;th&gt;&lt;/th&gt;&lt;th&gt;Mean&lt;/th&gt;&lt;th&gt;149.61&lt;/th&gt;&lt;th&gt;112.56&lt;/th&gt;&lt;th&gt;&lt;/th&gt;&lt;th&gt;&lt;/th&gt;&lt;th&gt;148.34&lt;/th&gt;&lt;th&gt;107.73&lt;/th&gt;&lt;th&gt;59.12&lt;/th&gt;&lt;th&gt;&lt;/th&gt;&lt;th&gt;155.00&lt;/th&gt;&lt;th&gt;121.06&lt;/th&gt;&lt;th&gt;69.48&lt;/th&gt;&lt;th&gt;&lt;/th&gt;&lt;th&gt;152.03&lt;/th&gt;&lt;th&gt;117.50&lt;/th&gt;&lt;th&gt;65.78&lt;/th&gt;&lt;th&gt;&lt;/th&gt;&lt;/tr&gt;&lt;tr&gt;&lt;th&gt;1.70       2.45       1.70       1.45         action       NS       4.25       2.55       1.70       1.45         action       NS       4.25       2.55       2.55       2.44       1.46         matrix       Herb dry weight/plant (g)       2.55       2.55       2.56       41.60       61.26       45.85       21.82       42.60       60.00       39.05       20.22       39.76       62.97       47.15       23.69       44.60       61.26       45.85       23.83       25.&lt;/th&gt;&lt;th&gt;LSD at 5% Irrigation&lt;/th&gt;&lt;th&gt;2.62&lt;/th&gt;&lt;th&gt;&lt;/th&gt;&lt;th&gt;&lt;/th&gt;&lt;th&gt;&lt;/th&gt;&lt;th&gt;3.46&lt;/th&gt;&lt;th&gt;&lt;/th&gt;&lt;th&gt;&lt;/th&gt;&lt;th&gt;&lt;/th&gt;&lt;th&gt;0.95&lt;/th&gt;&lt;th&gt;&lt;/th&gt;&lt;th&gt;&lt;/th&gt;&lt;th&gt;&lt;/th&gt;&lt;th&gt;1.83&lt;/th&gt;&lt;th&gt;&lt;/th&gt;&lt;th&gt;&lt;/th&gt;&lt;th&gt;&lt;/th&gt;&lt;/tr&gt;&lt;tr&gt;&lt;th&gt;action       NS       &lt;math&gt;4.25&lt;/math&gt;       &lt;math&gt;2.55&lt;/math&gt;       &lt;math&gt;2.55&lt;/math&gt;       &lt;math&gt;2.44&lt;/math&gt;       &lt;math&gt;2.44&lt;/math&gt;         Herb dry weight/plant (g)       &lt;math&gt;1.25&lt;/math&gt;       &lt;math&gt;2.46&lt;/math&gt;       &lt;math&gt;2.76&lt;/math&gt;       &lt;math&gt;2.26&lt;/math&gt;       &lt;math&gt;2.26&lt;/math&gt;&lt;/th&gt;&lt;th&gt;LSD at 5% ANS&lt;/th&gt;&lt;td&gt;1.70&lt;/td&gt;&lt;td&gt;&lt;/td&gt;&lt;td&gt;&lt;/td&gt;&lt;td&gt;&lt;/td&gt;&lt;td&gt;2.45&lt;/td&gt;&lt;td&gt;&lt;/td&gt;&lt;td&gt;&lt;/td&gt;&lt;td&gt;&lt;/td&gt;&lt;td&gt;1.70&lt;/td&gt;&lt;td&gt;&lt;/td&gt;&lt;td&gt;&lt;/td&gt;&lt;td&gt;&lt;/td&gt;&lt;td&gt;1.45&lt;/td&gt;&lt;td&gt;&lt;/td&gt;&lt;td&gt;&lt;/td&gt;&lt;td&gt;&lt;/td&gt;&lt;/tr&gt;&lt;tr&gt;&lt;th&gt;Herb dry weight/plant (g)         60.64       45.85       21.82       42.60       60.00       39.05       20.22       39.76       62.97       47.15       23.69       44.60       61.26       45.35       22.60         oil)       71.85       57.40       34.09       54.45       71.18       55.52       33.23       53.31       72.71       60.00       37.57       56.76       71.94       57.82       35.83         66.47       50.72       39.27       52.15       65.94       48.43       25.03       46.47       70.07       53.54       34.09       57.80       28.89         66.32       51.32       31.73       65.71       47.67       26.16       68.58       53.56       31.78       67.30       51.99       29.11         ftion       7.05       1.09       0.65       9.36       31.78       67.30       51.99       29.11         ftion       7.05       1.54       0.65       1.94       78.9       67.30       51.99       29.11         ftion       7.05       1.54       0.65       68.58       53.56       31.78       67.30       51.99       29.11         ftion       7.05       1.54       &lt;&lt;/th&gt;&lt;th&gt;LSD at 5% Interaction&lt;/th&gt;&lt;th&gt;NS&lt;/th&gt;&lt;th&gt;&lt;/th&gt;&lt;th&gt;&lt;/th&gt;&lt;th&gt;&lt;/th&gt;&lt;th&gt;4.25&lt;/th&gt;&lt;th&gt;&lt;/th&gt;&lt;th&gt;&lt;/th&gt;&lt;th&gt;&lt;/th&gt;&lt;th&gt;2.55&lt;/th&gt;&lt;th&gt;&lt;/th&gt;&lt;th&gt;&lt;/th&gt;&lt;th&gt;&lt;/th&gt;&lt;th&gt;2.44&lt;/th&gt;&lt;th&gt;&lt;/th&gt;&lt;th&gt;&lt;/th&gt;&lt;th&gt;&lt;/th&gt;&lt;/tr&gt;&lt;tr&gt;&lt;th&gt;&lt;math display="> \begin{array}{c ccccccccccccccccccccccccccccccccccc</th> <th></th> <th></th> <th></th> <th></th> <th></th> <th>Herl</th> <th>) dry we</th> <th>sight/pl:</th> <th>ant (g)</th> <th></th> <th></th> <th></th> <th></th> <th></th> <th></th> <th></th> <th></th>	\begin{array}{c ccccccccccccccccccccccccccccccccccc						Herl	) dry we	sight/pl:	ant (g)								
ii)71.8557.4034.0954.4571.1855.5233.2353.3172.71 $60.00$ $37.57$ $56.76$ 71.94 $57.82$ $35.83$ 66.47 $50.72$ $39.27$ $52.15$ $65.94$ $48.43$ $25.03$ $46.47$ $70.07$ $53.54$ $34.09$ $52.57$ $68.70$ $52.80$ $28.89$ 66.32 $51.32$ $31.73$ $65.71$ $47.67$ $26.16$ $68.58$ $53.56$ $31.78$ $67.30$ $51.99$ $29.11$ filon $7.05$ 1.090.65 $8.58$ $53.56$ $31.78$ $67.30$ $51.99$ $29.11$ filon $7.05$ 1.540.65 $71.47.67$ $26.16$ $68.58$ $53.56$ $31.78$ $67.30$ $51.99$ $29.11$ gatom $7.05$ 1.091.090.65 $8.58$ $53.56$ $31.78$ $67.30$ $51.99$ $29.11$ gatom $7.05$ 1.54 $0.65$ $8.58$ $53.56$ $31.78$ $67.30$ $51.99$ $29.11$ gatom $NS$ $1.54$ $0.65$ $1.32$ $1.88$ $1.64$ $0.64$ DM = diatomacous earthI.13I.108I.108SA = salicylic acidI.16I.16I.16I.16I.19I.19ItionItionItionItionItionItionItionItion </th <th>Control</th> <td>60.64</td> <td>45.85</td> <td></td> <td>42.60</td> <td>60.00</td> <td></td> <td>20.22</td> <td>39.76</td> <td>62.97</td> <td>47.15</td> <td>23.69</td> <td>44.60</td> <td>61.26</td> <td>45.35</td> <td>22.60</td> <td>43.07</td>	Control	60.64	45.85		42.60	60.00		20.22	39.76	62.97	47.15	23.69	44.60	61.26	45.35	22.60	43.07	
	DDM(6'g/10'kg soil)	71.85	57.40		54.45	71.18	55.52	33.23	53.31	72.71	60.00	37.57		71.94	57.82		55.20	
	SA(0.2'hM)	66.47	50.72	39.27	52.15	65.94	48.43	25.03	46.47	70.07	53.54			68.70	52.80	28.89	50.13	
tion         7.05         1.09         0.65           9.35         1.54         0.65           action         NS         1.88         1.13           DDM = diatomaceous earth         1.13         1.13           and         SA = salicylic acid         0.00	Mean	66.32	51.32	31.73		65.71	47.67	26.16		68.58	53.56			67.30	51.99	29.11		
9.351.540.65actionNS1.881.13DDM = diatomaceous earth1.13DMSA = salicylic acid	LSD at 5% Irrigation	7.05				1.09				0.65				0.81				
action NS 1.88 1.13 DDM = diatomaceous earth DM = SA = salicylic acid	LSD at 5% ANS	9.35				1.54				0.65				0.64				
ш	LSD at 5% Interaction	NS				1.88				1.13				1.08				
	S <sub>0</sub> = NaCl 0 ppm S <sub>1</sub> = NaCl 2000 ppm S - NACl 2000 ppm		NDD SA SNA	M = dia $\Lambda = salicy$	tomaceo /lic acid	us earth												

Scientific J. Flowers & Ornamental Plants, 2(3):249-264 (2015)

rth and salicylic acid treatn s for two cuts.	
Table 4. Effect of irrigation with saline water, diatomaceous earth and salicylic acid treatments on volatile oil percentage Resmarinus officinalis L. plants in 2014 and 2015 seasons for two cuts.	

Rosmarinus officinalis L. plants in 2014 and 2015 seasons for two cuts.	<u>icinalis</u>	<u>. L. pla</u>	nts in	2014 ai	nd 201	5 sease	ons for	two cu	ıts.							
				V	olatile c	oil perce	entage (i	Volatile oil percentage (dry herb)	(							
Saline water				1 <sup>st</sup> season	ason							2 <sup>nd</sup> season	ason			
/		1 <sup>st</sup> cut	cut			2 <sup>nd</sup>	2 <sup>nd</sup> cut			1 <sup>st</sup> cut	sut			$2^{nd}$	2 <sup>nd</sup> cut	
ANS	$\mathbf{S_0}$	$\mathbf{S_1}$	$\mathbf{S_2}$	Mean	$\mathbf{S_0}$	$\mathbf{S_1}$	$S_2$	Mean	$\mathbf{S_0}$	$\mathbf{S_1}$	$\mathbf{S_2}$	Mean	$\mathbf{S}_{0}$	$\mathbf{S_1}$	$S_2$	Mean
Control	0.389	0.389 0.352	0.354	0.321	0.384	0.349	0.319	0.321 0.384 0.349 0.319 0.351 0.382 0.346 0.317 0.348 0.378 0.344 0.315 0.346	0.382	0.346	0.317	0.348	0.378	0.344	0.315	0.346
DDM (6'ġ/10'kg soil)	0.432	0.432 0.375	0.383	0.342	0.428	0.373	0.338	0.373 0.338 0.380	0.425	0.425 0.369 0.335 0.376	0.335	0.376	0.422	0.422 0.366 0.331 0.373	0.331	0.373
SA (0.2 mM)	0.418	0.418 0.364	0.370	0.328	0.411	0.360	0.411 0.360 0.327 0.366	0.366	0.407	0.358 0.324 0.363	0.324	0.363	0.403	0.354 0.322	0.322	0.360
Mean	0.413	0.413 0.364	0.330		0.408	0.361 0.328	0.328		0.405	0.358 0.325	0.325		0.401	0.355	0.323	
LSD at 5% Irrigation	0.008				0.008				0.009				0.007			
LSD at 5% ANS	0.003				0.004				0.004				0.003			
LSD at 5% Interaction	0.007				0.007				0.008				0.007			
S <sub>0</sub> = NaCl 0 ppm S <sub>1</sub> = NaCl 2000 ppm S <sub>2</sub> = NaCl 4000ppm	D A	DM = SA = sa NS = an	0DM = diatomaced SA = salicylic acid NS = antistress age	DDM = diatomaceous earth SA = salicylic acid ANS = antistress agents (DDM and SA)	arth DDM ar	ld SA)										

with increasing NaCl concentration *ie*. increasing the concentration of NaCl from 0 up to 4000 ppm resulted in significant decreases in volatile oil percentage in both cuts in the two seasons. These results may be explained through the findings of (Khalaga *et al.*, 2009) on *Vicia faba* concluded that, salinity affects the plant at all growth stages but this effect differs according to growth stages and species. The major effect of salinity on plant growth has been attributed to osmotic inhibition of water availability, the toxic effect of ion and nutritional imbalance caused by such ions.

Regarding the effects of DDM and SA, it was clear that all treatments significantly increased volatile oil percentage as compared to control. The highest volatile oil percentage recorded when rosemary plants were treated with DDM at 6 g/10 kg soil giving (0.342 and 0.380%) in the two cuts of the first season, respectively. The same trend was observed in the second season for the two cuts. The values were (0.376 and0.373%). Also, it was noticed that, SA affected positively on the volatile oil content in comparison with control.

As for interaction between irrigation with saline water and antistress agents the results showed significant differences in volatile oil percentage in the two cuts in both seasons. The highest volatile oil percentage was obtained from plants irrigated with tap water interacted with DDM at 6 g/10 kg soil giving 0.432 and 0.428% in the first season and 0.425 and 0.422% in the second season in both cuts. The increment in volatile oil percentage may be due to that diatomaceous earth (DDM) correct the negative effect of salinity on chlorophyll content and on photosynthetic activity. DDM promote salt tolerance in plants by enhancing the activity of antioxidant enzymes which in turn decreases the permeability of plasma membrane and in the same time increases its integrity, stability and functioning (Savvas et al., 2009). Also salicylic acid (SA) alleviates the negative effects of NaCl. It participates in the regulation of many physiological

processes in plant body, maintains water homeostasis and triggers defense mechanism (Syeed *et al.*, 2011 and Danish *et al.*, 2012).

# 3. Volatile oil constituents:

GLC analysis were carried out on the essential oil of rosemary plants of 3 treatments in the first cut of the first season, S0+DDM at 6 g/10 kg soil, S2 at 4000 ppm NaCl and S2+ DDM at 6 g/10 kg soil. Data were recorded in Table (5) and Figures (1-3) that. camphor content indicated was influenced under these treatments. It showed an increase in case of S0 with DDM at 6 g/10 kg soil (34.35%). While it was decreased in case of S2 and S2+DDM treatments. The opposite trend was recorded in case of  $\beta$  pinene which reached 12.56 and 12.38% in S2 and S2+DDM treatments respectively while it was 6.23% in S0+DDM treatment. Also, 1, 8-cineole showed the same trend of  $\beta$  pinene. As for Borneol, this compound recorded the highest value in the essential oil of S0+DDM treatment.

# 4. Proline content:

Data in Table (6) indicated that proline significantly increased content with increasing NaCl concentration in water. The highest proline value (1499.67  $\mu$ g/g dry leaves) was obtained from plants which were irrigated with saline water at 4000 ppm NaCl, followed by plants irrigated with saline water at 2000 ppm NaCl compared to those received non saline water ( tap water) giving (191.67  $\mu$ g/g dry leaves). These results are in agreement with (Mansour, 2000 and Abraham et al., 2003) they mentioned that proline accumulate in plants subjected to salt stress.

Regarding antistress agents (DDM and SA), they had significant effect on proline content. Applied DDM at (6g/10 kg soil) gave the lowest proline content in this concern the value was (333.33  $\mu$ g/g dry leaves), followed by foliar spray with SA (0.2 mM) giving (824.33  $\mu$ g/g dry leaves). These results may be due to the beneficial role of Silicon (Si) which represent 89.00% of DDM for the plant growth and

Treatments			
Volatile oil components	S <sub>0</sub> +DDM	S <sub>2</sub>	$S_2 + DDM$
β–Pinene	6.23	12.56	12.38
Camphene	1.34	2.84	2.31
Limonene	1.81	3.14	2.99
1,8- Cineole	10.25	16.88	16.09
Camphor	34.35	23.23	29.79
α-Terpinode	2.99	2.05	2.26
Borneol	7.11	1.34	1.58
Bornyl acetate	7.52	10.59	4.62
Eugenol	7.91	7.35	5.00
β-Caryophyllene	3.10	3.06	4.64
Unkown	17.39	16.96	18.34
$S_0 = NaCl 0 ppm$	DDM = 6'g/10  kg so	il	

Table 5. Effect of irrigation with saline water, diatomaceous earth (DDM) treatments on<br/>volatile oil constituents (%) of *Rosmarinus officinalis*, L. plants in the 1<sup>st</sup>Season<br/>(1<sup>st</sup>cut).

- $S_0 = NaCl 0 ppm$  $S_1 = NaCl 2000 ppm$
- $S_2 = NaCl 4000 ppm$

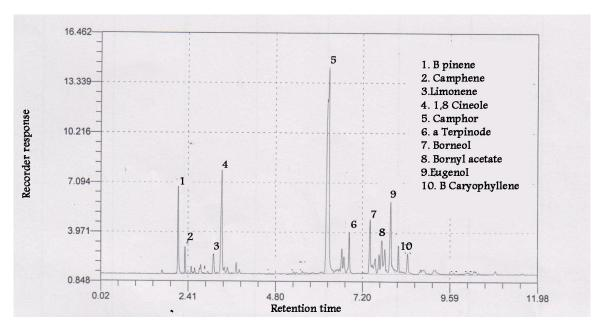


Fig. 1. Chromatogram of rosemary volatile oil under S<sub>0</sub> + DDM at 6 g/10 kg soil.

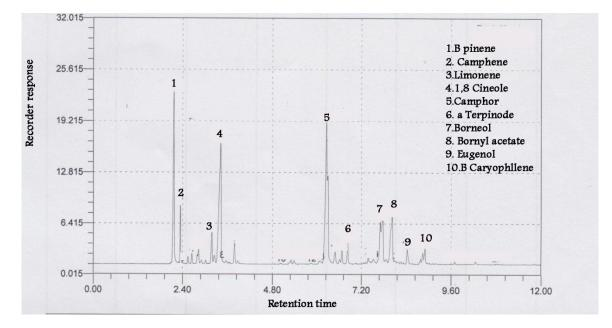


Fig. 2. Chromatogram of rosemary volatile oil under S<sub>2</sub> at 4000 ppm NaCl.

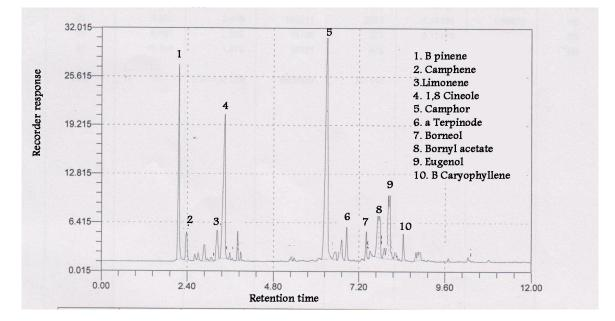


Fig. 3. Chromatogram of rosemary volatile oil under  $S_2$  + DDM at 6 g/10 kg soil.

Table 6. Effect of irrigation with saline water, diatomaceous earth and salicylic acid treatments on proline content (µg/g dry leaves) of Rosmarinus officinalis, L. plants in the 1<sup>st</sup> season (1<sup>st</sup> cut).

Saline water	S <sub>0</sub>	S <sub>1</sub>	$S_2$	Mean
Control	250.00	400.00	2025.00	891.67
DDM at (6 g/10 kg soil)	150.00	300.00	550.00	333.33
SA at (0.2 mM)	175.00	374.00	1924.00	824.33
Mean	191.67	358.00	1499.67	
LSD at 5% Irrigation	6.61			
LSD at 5% ANS	6.40			
LSD at 5% Interaction	10.53			
$S_{0} = N_{2} C I_{0} nnm$		$\Delta NS = anti stre$	ss agent (DDM and SA	)

 $S_0 = Na Cl 0 ppm$ 

S1= Na Cl 2000 ppm S2= Na Cl 4000 ppm

photosynthetic activity. According to the literature and under the salt stress conditions, Si enhanced  $K^+$ :Na<sup>+</sup> ratio against the toxic effect of Na<sup>+</sup> (Rama and Hussein, 2014). Also, the exogenous application of SA improved plant tolerance to salt stress

(Borsoni et al., 2001).

As for the effect of the interaction between saline water and antistress agents (DDM and SA), the results showed a significant difference in proline content. The lowest proline content (150.00 µg/g dry leaves) achieved when rosemary plants were irrigated with non saline water (tap water) and received DDM at (6 g/10 kg soil) compared to those irrigated with saline water at 4000 ppm NaCl and untreated with antistress agents (control) which gave  $(2025.00 \ \mu g/g \ dry \ leaves)$ .

# **CONCLUSION**

It could be concluded that the application of antistress agents (DDM and SA) correct the negative effect of salinity on rosemary plants. The application of DDM at (6 g/10 kg soil) was the most effective treatment. It gave the highest vegetative growth, the highest yield of fresh and dry

ANS = anti stress agent (DDM and SA)

herb as well as oil percentage and the highest main constituents in volatile oil.

# REFERENCES

- Abdalla, M.M. (2009). Sustainable effects of diatomites on the growth criteria and phyotochemical contents of Vicia faba  $4^{\text{th}}$ Conference on Recent plants. Technologies in Agriculture, November, 2009, Fac. Agric., Cairo Univ., Giza, Egypt.
- Abdalla, M.M. (2011 a). Beneficial effects of diatomites on the growth, the biochemical contents and polymorphic DNA in Lupinus albus plants under water stress. Agric. and Biol. J. North Am., 6:207-220.
- Abdalla, M.M. (2011 b). Impact of diatomite nutrition on two Trifolium differing alexandrinum cultivars in salinity tolerance. International Journal of Plant Physiology and Biochemistry, 3(13):233-246.
- Abraham, E.; Rigo, C.; Szekely, C.; Nagry, R.; Koncz, C. and Szabados, L. (2003). Light-dependent induction of proline biosynthesis by abscisic acid and salt stress is inhibited by brassimosteroid in

Arabidopsis. Plant Mol. Biol., 51:363-372.

- Abu Al-Basal, M.A. (2010). Healing potential of *Rosmarinus officinalis* on full thickness excision-induced-diabetic BALB/ C mice. J. Ethnopharmacol, 131: 443-450.
- Ahmad, R.; Zaheer, S. and Ismail, S. (1992). Role of silicon in salt stress tolerance of wheat (*Triticum aestivum* L.). Pl. Sci., 85:43-50.
- Akram, M.S.; Athar, H.R. and Ashraf, M. (2007). Improving growth and yield of sunflower (*Helianthus annuus* L.) by foliar application of potassium hydroxide (KOH) under salt stress. Pak. J. Bot., 39(3):385-393.
- Ashraf, M. (2008). Silicon mediated alleviation on sugar cane genotypes differing in salinity tolerance. Silicon in Agriculture Conference. South Africa, 22.
- Azevedo-Neto, D.J.; Prisco, J.; Eneas, C.D. and Gomes, E. (2006). Effect of salt stress on antioxidative enzymes and lipid peroxidation in leaves and roots of salttolerant and salt sensitive maize varieties. Environ. Exp. Bot., 56:87-94.
- Azooz, M.M.; Youssef, A.M. and Parrvaiz,
  A. (2011). Evaluation of salicylic acid (SA) application on growth, osmotic solutes and antioxidant enzyme activities on broad bean seedlings grown under diluted seawater. International Journal of Plant Physiology and Biochemistry, 3(14):253-264.
- Bates, L.S.; Waldren, R.P. and Teare, I.D. (1973). Rapid determination of free proline for water stress studies. Plant and Soil, 39:205-207.
- Bayat, H.; Alirezaie, M. and Neamati, H. (2012). Impact of exogenous salicylic acid on growth and ornamental characteristics of calendula (*Calendula officinalis* L.) under salinity stress. J. Stress Physiol., Biochem., 8:258-267.

- Belanger, R.R. (1995). Soluble Silicon: Its role in crops and diseases management of greenhouse crops. Plant Diseases, Apr., p:329-336.
- Beninca, J.P.; Dalmarco, J.B.; Pizzolatti, M.G. and Frode, T.S. (2011). Analysis of the anti-inflammatory properties of *Rosmarinus officinalis* L. in mice. Food Chem., 124, 468-475.
- Borsoni, O.; Valpuesta, V. and Botella M.A. (2001). Evidence for a role of salicylic acid in the oxidative damage generated by NaCl and osmotic stress in Arabidopsis seedling. J. Plant Physiol., 126:1024-1030.
- British Pharmacopeia (1963). Determination of Volatile Oil in Drugs. The Pharamaceutical Press London.
- Bunzen, J.N.; Guchard, J.; Labbe, P.;
  Sperinnet, P.J. and Trenchant, J. (1969).
  Practical Manual of Gas Chromatography. J. Trenchant Ed., El-Seiver Publ. Comp., Amsterdam, London.
- Danish, I.; Umer, H.; Abbasi; N.A. and Chaudhry, A.N. (2012). Improvement in postharvest attributes of *Zinna elegans* cv. Benary's Giant cut flowers by the application of various growth regulators. Pakistan Journal of Botany, 44(3):1091-1094.
- Demiral, T. and Turkan, I. (2005). Comparative lipid peroxidation, antioxidant defense system and proline content in roots of rice cultivars differing in salt tolerance Environ. Exp. Bot., 53:247-257.
- Fahmy, A.T.; Mohamed, S.M. and Saker, M. (1998). Effect of salt stress on antioxidant activities in cell suspension cultures of cantaloupe (*Cucumis melo*) Egyptain J. Physiol. Sci., 22:315-326.
- Hanafy, A.H.; Harb, E.M.; Higazy, M.A. and Morgan, Sh.H. (2008). Effect of silicon and boron foliar applications on wheat plants grown under saline conditions. Sci. Alert, 10:1-32.

- Hashemi, A.; Abdolzadeh, A. and Sadeghipour, H.R. (2010). Beneficial effects of silicon nutrition in alleviating salinity stress in hydroponically grown canola, (*Brassica napus* L.) plants. Soil Sci. Plant Nut., 56(2):244-253.
- Hayath, S.; Ali, B. and Ahmad, A. (2007).Salicylic acid biosynthesis, metabolism and physiological role in plants. In Hayat, S. Ahmad, A. (eds) Salicylic acid: a Plant Hormone, Springer, Dordrechi, The Netherlands pp. 1-14.
- He, Y.L.; Liu, Y.L.; Chen, Q. and Bian, A.H. (2002). Thermo tolerance related to antioxidation induced by salicylic acid and heat acclimation in tall fescue seedlings. J. Plant Physiol. Mol. Biol., 28: 89-95.
- Hegazi, A.M. and El- Shravi A.M. (2007). Impact of salicylic acid and paclobutrazol exogenous application on the growth, yield and nodule formation of common bean. Aust. J. Basic Appl. Sci., 1(4):834-840.
- Herandez, J.A.; J.A.; Jimenez, P.M. and Sevilla, F. (2000). Tolerance of pea (*Pisum sativum* L.) to long term salt stress is associated with induction of antioxidant defenses. Plant Cell Environ., 23:853-862.
- Hoftman, E. (1967). Chromatography. Reinhold Pulb. Corp. 2<sup>nd</sup>, 208-515.
- Jessen, L. (2007). Advertising sales business manager. Indust. News, 1(250): 677-729.
- Juhas, S.; Bukovska, A.; Cikos, S.; Czikkova, S.; Fabian, D. and Keppel, J. (2009). Anti-inflammatory effects of *Rosmarinus officinalis* essential oil in mice. Acta Vet . Brno, 78, 121-127.
- Khalaga, H.S.; Raeefa, A.H.; Hala, M.M. and Alaa, S.A. (2009). Response of two faba bean cultivers to application of certain growth regulators under salinity stress conditions at Siwa Oasis 1- growth traits, yield and yield components. 4<sup>th</sup> Conference on Recent Technologies in Agriculture.

- Kruger, G. (2006). Certification decision for Diatomite de Mozambique code 1959ZA0600R1 edoc. South Africa Ecocert International, 1. p: 3.
- Mansour, M.M.F. (2000). Nitrogen containing compounds and adaption of plants to salinity stress. Biol. Plant., 43:491-500.
- Marschner, H. (1986). Mineral Nutrition of Higher Plants. Academic Press, London, England.
- Martinez, C.; Pons, E.; Prats, G. and Leon, J. (2004). Salicylic acid regulates flowering time and links defense responses and reproductive development. Plant, J., 37:209-217.
- Mekersie, B.D.; Bowtey, E.; Harjanto and Leprice, O. (1996). Water deficit tolerance overexpressing superoxide dismutase. Plant Physiology, 111:1321-1326.
- Miguel, M.G.; Guerrero, C.; Rodrigues, H. and Brito, J. (2007). Essential oils of *Rosmarinus officinalis* L. effect of harvesting dates , growing media and fertilizers. In Proceedings of the 3<sup>rd</sup> IASME/WSEAS International Conference on Energy, Environment, Eco systems and Sustainable Development, Agios Nikolaos, Greece, July, p. 24-26.
- Mullineaux, P.M. and Creissen, G.P. (1997). Glutathione reductase regulation and role in oxidative stress. In: Oxidative Stress and the Molecular Biology of Antioxidant Defenses (Scandalios, J.G. ed). Cold Spring Harboor. Laboratory Press, N.Y.
- Noreen, S.; Ashraf, M.; Hussain, M. and Jamil, A. (2009). Exogenous application of salicylic acid enhances antioxidtive capacity in salt stressed sunflower (*Helianthus annus* L.) plants. Pakistan, J. Bot., 41:473-479.
- Pirorr, H.P. (1986). Reducing Fungicide Applications by using Sodium Silicate and Wettable Sulphur in Cereals. Med.

Fac. Landbouww. Rijksuniv. Gent, 51/2b.

- Rama, T. and Hussien, A. (2014). A comparison study on the effect of some growth regulators on the nutrients content of maize plant under salinity conditions. Annals of Agricultural Science, 59(1):89–94.
- Savvas, D.; Giotis, D.; Chatzieustratiou, E.;
  Bakea, M. and Patakioutas, G. (2009).
  Silicon supply in soilless cultivated of *Zucchini alteviates* induced by salinity and powdery midew infections.
  Environ.Exp. Bot., 65:11-17.
- Shabani, L.I.; Ehsanpour, A.A.I., Asghari, G. and Emani, J. (2009). Glycyrrhiza production by *in vitro* cultured *Glycyrrhiza glabra* elicited by methyl jasmonate and salicylic acid. Russian Journal of Plant Physiology, 56(5):621-626.
- Simaei, M.; Khavari, N.R.A.; Saadatmand, S.; Bernard, F. and Fahimi, H. (2011). Effect of salicylic acid and nitric oxide on antioxidant capacity and proline accumulation in *Glycine max* L. treated with NaCl salinity. African Journal of Agricultural Research, 6(16):3773-3782.
- Singh, B. and Guleria, K. (2013). Salicylic acid induced physiological and biochemical changes in wheat seedlings under water stress. Plant Growth Regul., 39:137-141.

- Snedecor, G.W. and Cochran, W.G. (1980). Statistical Methods. 6<sup>th</sup> Ed. Iowa State Univ. Press, Ames, Iowa, USA., 507 pp.
- Syeed, S.I.; Anjum, N.A.I; Nazar, R.I.; Iqubal, N.I.; Masood, A.I. and Khan, N.A.I. (2011). Salicylic acid mediated changes in photosynthesis, nutrients content and antioxidant metabolism in two mustard (*Brassica Juncea* L.) cultivars differing in salt tolerance. Acta Physiologyiae Plantarum, 33(3):877-886.
- Tahir, M.A.; Anwal, S. and Maqusood, M.A. (2006). Beneficial effects of silicon in wheat (*Triticum aestivum* L.) under salinity stress. Pak. J. Bot., 38(5):1715-1722.
- Tuna, A.L.; Kaya, C.; Higgs, D.; Murillo-Amador, B. and Girgin, A.R. (2008). Silicon improves salinity tolerance in wheat plants. Environ. Exp. Bot., 62(1):10-16.
- Ulmer, V.E. (2010). Interaction between silicon and NaCl salinity in a soilless culture of roses in greenhouse. Europ. J. Hort. Sci., 8:161-168.
- Wasti, S.; Mimouni, H.; Smiti, S.; Zid, E. and Ahmed, H.B. (2012). Enhanced salt tolerance of tomatoes by exogenous salicylic acid applied through rooting medium. Omics A. Journal of Integrative Biology, 16(4):200-207.

استجابة نباتات حصا لبان المتأثرة بالملوحة لمضادات الاجهادات

حنان محمد حرب على \* و مني جميل عطية \* \* معهد بحوث البساتين، مركز البحوث الزراعية، الجيزة، مصر. \*\* معمل بحوث الأراضي الملحية والقلوية بالإسكندرية، مركز البحوث الزراعية، الجيزة، مصر.

أجريت هذه الدراسة خلال موسمين متتالين (٢٠١٤/ ٢٠١٥) في مزرعة معمل بحوث الاراضى الملحية والقلوية بالاسكندرية بهدف دراسة مدى استجابة نباتات حصا لبان المروية بالماء المالح بتركيز صفر، ٢٠٠٠ و ٤٠٠٠ جزء في المليون كلوريد صوديوم للمعاملة بمضادات الاجهادات (السالسيلك بتركيز صفر و ٢ ملى مولر والصخور الدياتومية بتركيز صفر و ٦ جرام/١٠ كجم تربة و دراسة تاثيرها أيضاً على النمو الخضرى والمحصول الطازج والجاف وكذلك نسبة الزيت الطيار والتركيب الكيماوى للزيت. وكانت النتائج كالتالي: أدت مضادات الاجهادات إلى زيادة النمو الخضرى (إرتفاع النبات و عدد الافرع والوزن الطازج و الجاف للنبات) و نسبة الزيت الطيار زيادة معنوية مقارنة بالكنترول في معظم المعاملات في كلا الموسمين. وتم الحصول على افضل النتائج من التفاعل بين اضافة الصخور الدياتومية بتركيز ٦ جرام /١٠ كجم تربة مع الري ماء الطازح و الجاف ولنك م

#### Hanan M.H. Ali and Mona G. Attia

كلا الحشتين للموسمين . وقد حققت هذه المعاملة ايضا أعلى نسبة للمكونات الرئيسية في الزيت. وفيما يتعلق بمحتوى البرولين فقد ادت إضافة مضادات الإجهادات (السالسيلك و الصخور الدياتومية) إلى تقليل محتوى البرولين في النبات. وهذه النتائج تشير إلى إستجابة نباتات حصا لبان النامية تحت ظروف الملوحة لمضادات الاجهادات.