

**Egyptian Journal of Chemistry** 

http://ejchem.journals.ekb.eg/



# Conformational study, Rotation Barrier and Solvent Effect of bi-1,2,3triazole compounds using DFT calculations

Maimoonah Khalid Qasim \*a and Hassan H. Abdallah b

<sup>a</sup> Department of General Science, University of Mosul, Mosul, Iraq.
 Email: maimoonah.qasim@uomosul.edu.iq
 <sup>b</sup> Chemistry Department, College of Education, Salahaddin University, Erbil, Iraq.
 Email: hassan.abdullah@su.edu.krd

#### Abstract

The conformational analysis of the bi-1,2,3-triazole molecule has been studied using Density Functional Theory (DFT) at B3LYP/6-311++G(d,p) level of theory. The potential energy surface (PES) scan of eight configurational isomers for bi-1,2,3-triazole has been studied and fourteen conformers with energy minima have been found. Various electronic and thermodynamic parameters have been evaluated to obtain the most favorable conformer among all. The geometry of the most favorable conformers for each configurational isomer was optimized using Polarizable Continuum Model (PCM) model of solvent. The gas phase electronic energy for most favorable conformers were compared with the electronic energy in cyclohexane, chloroform, methanol and water solvents. Vibrational spectroscopic analysis has been performed for the most stable conformer in the gas phase and selected solvents.

Keywords: Conformational analysis; bi-1,2,3-triazole; solution phase; DFT calculations.

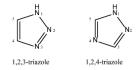
#### 1. Introduction

The conformational preference of heterocyclic compounds has recently been the subject of several experimental and theoretical studies [1]. Heterocyclic compounds have an excessive diversity of physical, chemistry, and biological properties which provide them a wide range of useful application. Such these compounds are largely used in the pharmaceutical industry not only in commercial products but also in research and development. More recently, they are gaining attention in researches for the development of new anticorrosive compounds [2].

Nitrogen-containing heterocycles are one of the important compounds found in organic chemistry as well as in the pharmaceutical industry. Among these, 1,2,3-triazoles have drawn considerable attention in the chemical community. The application of triazoles has emerged in each corner of pharmaceutical research including derivatives with anticancer, antibacterial, antiviral, and antifungal properties. In addition to the pharmaceutical applications, they have also been

proposed for industrial applications such as lubricants, photo-stabilizers, and dyes [3].

Triazole is an important class of heterocyclic compounds exhibiting a wide range of pharmacological activities. It is also known as pyrrodiazoles, and is a five-membered, diunsaturated ring system containing three nitrogen atoms in a heterocyclic core and occurs in two possible isomeric forms, 1,2,3 triazoles and 1,2,4 triazoles Scheme 1.



Scheme 1: 1,2,3-triazole and 1,2,4-triazole.

Compounds containing the 1,2,3-triazole moiety can be Synthesized through click-chemistry, which is rapid reactions with good yields allowing the synthesis of a great derivatives diversity by making minor changes in the reagents. Compounds containing the 1,2,3-triazole moiety can be synthesized through click-

\*Corresponding author: Maimoonah Khalid Qasim, email: <u>maimoonah.qasim@uomosul.edu.iq</u>, Tel.: +964 7717199316 Receive Date: 10 July 2020, Revise Date: 27 August 2020, Accept Date: 21 December 2021 DOI: 10.21608/EJCHEM.2021.35344.2735 ©2022 National Information and Documentation Center (NIDOC) chemistry, which is rapid reactions with good yields allowing the synthesis of a great derivatives diversity by making minor changes in the reagents. The coppercatalyzed 1,3-dipolar cycloaddition reaction between an azide and an alkyne is widely used for the synthesis of compounds with the 1,2,3-triazole ring with substituents in position 4 [4].

1,2,3-triazole are attractive constructs of target molecules due to their wide range of biological properties, such as antimicrobial [5], antitubercular, antimalarial, antibiotic, anticancer, cyto-toxic agents, and antioxidant [6, 7]. Meanwhile, some evidences had roved that triazole-functionalized derivatives of poly saccharide showed obviously enhanced biological activities incomparison to raw poly saccharide. Several therapeutically active compounds containing 1,2,3-triazole moiety have been reported as antimicrobials, anti-HIV agents and kinase inhibitors [8].

The number of works about the synthesis of bi-1,2,3-triazoles have increased considerably in recent years; however, there are few reports which describe structural and other physical characteristics [9, 10].

Bi-1,2,3-triazole structure is similar to other biaryl compounds such as binaphthyls, bipyridines, biimidazoles, bipyrazoles, and 4,4'-bi-1,2,4-triazoles [10]. This characteristic converts bi-1,2,3-triazoles in potential useful ligands for catalysis with others. Hence, structural studies in bi-1,2,3-triazoles are important in order to describe properties such as possible coordination sites and stable conformations, especially those which are related to the aromatic rings linked by a single bond forming the biaryl part of the molecule.

The synthetic approaches for the preparation of biand bistriazoles are discussed in detail and their application is discussed briefly in each section. Accordingly, the following three types of bi- and bistriazoles will be primarily presented: (1) The 4,4'-linked symmetric or unsymmetrical bitriazoles, (2) The 5,5'-linked symmetric bitriazoles, and (3) The bistriazoles formed through spacers from the dialkyne or diazide substrates [11].

In the past years, bis-triazoles with dialkyne spacers have gained significant attention for their potential application in supramolecular chemistry, pharmaceutical chemistry, biological chemistry and organometallic chemistry. "The construction of bistriazoles from dialkynes is now well-developed, and three main methods are reported: (1) the one-pot CuAAC reactions of the terminal dialkynes with two equiv of the organic azides, providing the corresponding bistriazoles, which is the most popular method for the synthesis of bistriazoles with dialkyne spacers. (2) The second protocol is the sequential CuAAC-deprotection–CuAAC reaction for the construction of the bistriazoles. In general, the trialkylsilyl group was used as a temporary masking group for one of two alkyne moieties. Thus, this method provides the possibility of one molecule bearing two alkynes reacted with two different organic azides. (3) The third method involves the utilization of the substrate bearing two alkyne moieties with different reactivity in the successive Huisgen cycloaddition reactions: Huigsen reaction of the activated alkyne with the first azide and the CuAAC reaction of the nonactivated alkyne with another azide, leading to the corresponding bistriazoles [12]".

Some bis-triazole-based commercial drugs are also available in the market, for example Fluconazole, Itraconazole and Posaconazole were used as antifungal drugs and Vorozole as antineoplastic drug. Fluconazole was the first-line bis-triazole-antifungal drug recommended by World Health Organization (WHO) [13]. The application of bitriazoles as chelating N- heterocyclic carbine ligands for ruthenium(II), palladium(II), and rhodium and their applications in catalytic organic synthesis have also been reported.[14, 15]. Some of the bis-triazole products showed noteworthy activity against B16 melanoma included in the range 1-20  $\mu$ M [8].

To the best of our knowledge, the detail information about the conformational analysis of bi-1,2,3-triazole have not yet been obtain previously. Therefore, the aim of the present theoretical research is to study the conformational analysis of bi-1,2,3triazole in the gas as well as in different solvents.

#### 2. Methods and calculations

All calculations are performed using the Gaussian 09 program package using default optimization criteria [16]. The DFT method with B3LYP functional is employed in this study (Khabashesku, Kudin & Margrave 2001; Lemal 2017; Parr & Weitao 1989). B3LYP (Becke's three-parameter hybrid exchange functional and the Lee-Yang-Parr correlation functional) is used throughout in combination with the 6-311++G(d,p) basis set [17, 18]. All energies and thermodynamic parameters reported in this paper were obtained from the frequency calculations at the same level of theory. The enthalpies, Gibbs free energies and entropies in gas phase were deduced with the standard statistical thermodynamics at 298.15 K and 1 atm.

The conformer geometries are optimized in the potential energy surface using same level of theory. The effect of various solvents were included with the integral equation formalism-polarizable continuum model (IEF-PCM) of solvation [19, 20]. The IR spectra for the most stable conformers at different solvents are obtained using optimized geometry. All frequencies are found to be positive to ensure the geometry corresponding to true minimum in the potential energy surface.

#### 3. Results and Discussion

The conformational analysis of different configurational isomers of bi-1,2,3-triazole were studied theoretically using DFT method at B3LYP/6-311++G(d,p) level of theory. The configurational isomers were **I1** - **I8** as shown in Scheme 2.

In order to verify whether the optimized bi-1,2,3triazole structures belong to the global maxima or global minima of molecular potential energy surface, we have considered the rotation of the N-N or C-C bond of bi-1,2,3-triazole, which results in the change in dihedral angles. Therefore, the potential energy surfaces for each configurational isomer have scanned along the dihedral angle and the scan carve are plotted in Figure 1. The conformers for configurational isomers were also labeled in potential energy surface (PES) curves. All possible conformers are shown in Figure 2.

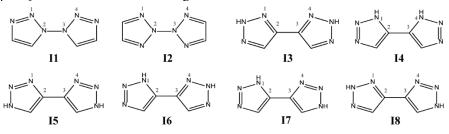
The PES curves were performed on driving the dihedral angle from 0° to 180°. The results showed that twenty seven conformers, of which fourteen were energy minima and thirteen transition states, were significant in the description of the conformational properties of bi-1,2,3-triazole. Figure 1-I1 shows the PES scan curve of **I1** and it clearly reveals that *I1b* and its corresponding optimized structure in Figure 2-I1b indeed corresponds to global minimum. The thermodynamic parameters, relative energies and imaginary frequency values for all conformers are listed in **Table 1**. The dihedral of *I1b* is approximately 112° and it relative energy is 44.68 kcal/mol relative to the lowest conformer I3c. The global and local maxima were found at 0° (I1a) and 180° (I1c) at energy levels of 8.36 and 0.97 kcal/mol, respectively, relative to the lowest *I1b* of the configurational isomer **I1**. The energy maxima IIa and IIc have an imaginary frequency of -109.28 cm<sup>-1</sup> and -51.08 cm<sup>-1</sup>, respectively.

Conformational search of **I2** gave one energy minimum structure **I2b**, when dihedral angle is 90°, having lower energy than **I1b**. We also found two transition state structures **I2a** and **I2c** having only on imaginary frequency, which are less stable than **I2b** by 5.46 kcal/mol. The PES scan curve **I3** exhibits two minima **I3a** and **I3c** at a dihedral angles corresponding to 0° and 180°, respectively. The PES curve, see **Figure 1-I3**, displays one global maxima **I3b** with an imaginary frequency -60.33 cm<sup>-1</sup> at a dihedral angle of 90°. The *I3c* conformer is more favorable conformer than I3a by about 3.0 kcal/mol. The PES scan for configurational isomer I4 gave two minima I4b and I4d at dihedral angles 38° and 145°, respectively, and three maxima *I4a*, *I4c* and *I4e* at dihedral angles 0°, 84° and 180° having an imaginary frequency -62.33, --42.54 cm<sup>-1</sup>. respectively. 43.52 and The configurational isomer **I5** has two conformers **I5b** and I5d as minima at dihedral angles  $45^{\circ}$  and  $180^{\circ}$ . respectively. These two conformers are very far in energy by 5.78 kcal/mol, see Figure 1-I5, with very low energy barrier of only 0.21 kcal/mol.

Configurational isomers **I6**, **I7** and **I8** have two optimized conformers as minima at dihedral angles 0° and 180°. The PES scan curve shows that **I6** and **I7** have global minima at a dihedral angle of 0°, while **I8** has global minima at a dihedral angle 180°. The isomers **I6**, **I7** and **I8** have global maxima at dihedral angles corresponding to 90°, 100° and 80°, respectively, each with a single imaginary frequency. It worth to notice that these configurational isomers have very close energy barriers approximately 4.26, 4.80 and 4.84 kcal/mol for isomers **I6**, **I7** and **I8**, respectively.

The DFT results for all possible conformers of all configurational isomers of bi-1,2,3-triazole in gas phase have been compared and tabulated in Table 1. It is worth to note that configurational isomer **I3** has more favorable conformers as compared to the others. Particularly, the conformer **I3c** has the lowest electronic energy with an energy barrier of only 1.67 kcal/mol. The **I8c** conformer is considered as a second most favorable conformer with an energy 3.50 kcal/mol relative to the most stable **I3c** conformer.

The geometry of the most favorable conformers for each configurational isomer were optimized using IEPCM model of solvent. The electronic energy in gas phase was compared with different solvents (cyclohexane, chloroform, methanol and water). The relative energies ( $\Delta E$ ) for more favorable conformers were listed in Table 2. The energies are given relative to the most stable conformers, **13c**. Based on the  $\Delta E$ results given in Table 2, the stability of conformers increases as the dielectric constant of the solvent increased. It is worth to note that the conformer exhibits the higher obtained dipole moment is favored in the conformational distribution for water and methanol as polar solvents, see Table 3.



Scheme 2: Configurational isomers for bi-1,2,3-triazole.

Egypt. J. Chem. 65, No. 7 (2022)

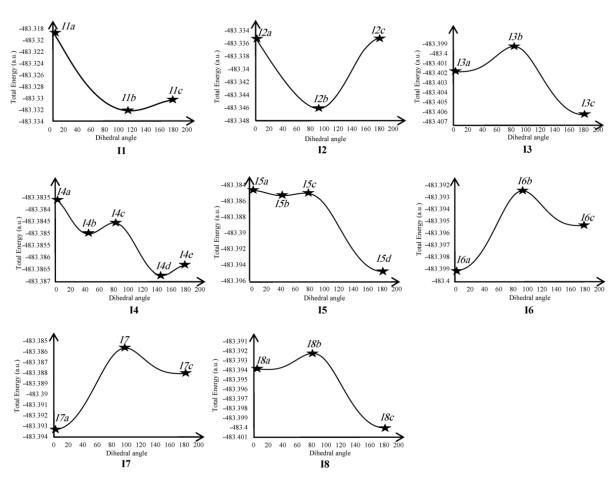
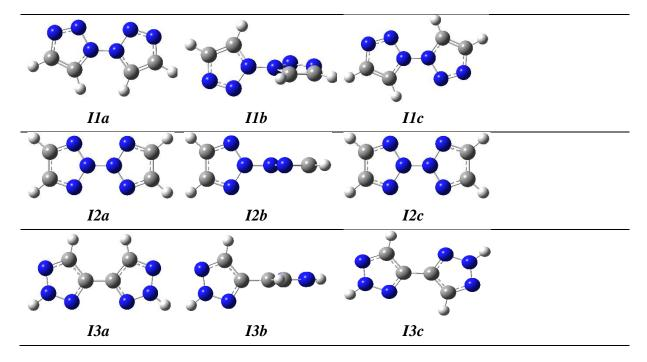


Figure 1: Potential energy surface scan of the calculated energies against dihedral angles at B3LYP/6-311++G(d,p) level of theory for configuraional isomes of bi-1,2,3-triazole in gas phase.



#### Egypt. J. Chem. 65, No. 7 (2022)

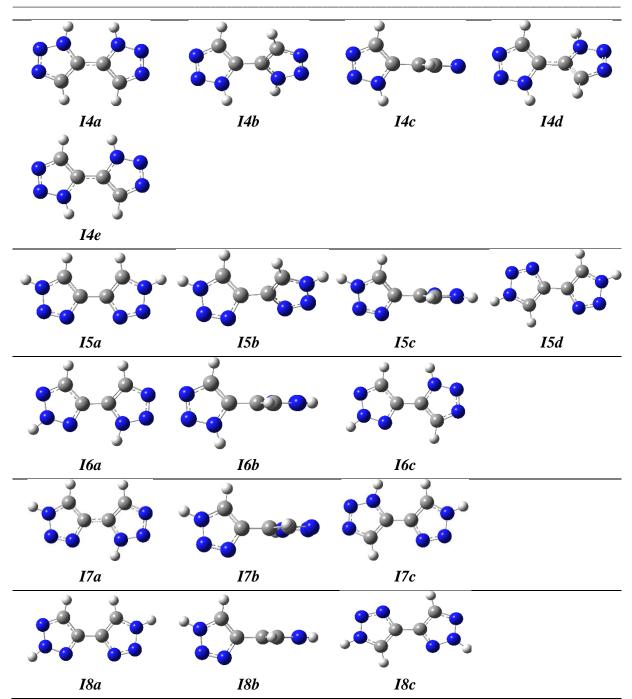


Figure 2: Optimized structures of all conformations for different configurational isomers of bi-1,2,3-triazole

Table 1: Relative energies ( $\Delta E$ ), the relative enthalpies ( $\Delta H$ ) and relative Gibb's free energies ( $\Delta G$ ) in kcal/mol of all possible conformers. The results are given relative to the most stable conformer of each bi-1,2,3-triazol.

Configurational isomers	Conformer	Dihedral angle	ΔΕί	$\Delta \mathbf{E}$	$\Delta \mathbf{H}$	$\Delta \mathbf{G}$	i*
	Ila	0	8.36	53.04	7.98	9.28	1
I1	I1b	112	0.00	44.68	0.00	0.00	0
	I1c	180	0.97	45.65	0.47	2.02	1
	I2a	0	5.46	42.48	5.00	6.81	1
I2	I2b	90	0.00	37.02	0.00	0.00	0
	I2c	180	5.46	42.48	5.00	6.81	1
I3	I3a	0	2.72	2.72	2.74	2.18	0

	I3b	90	4.39	4.39	3.85	5.22	1
	ІЗс	180	0.00	0.00	0.00	0.00	0
	I4a	0	1.59	12.93	1.14	2.95	1
	I4b	38	1.11	12.45	1.11	1.08	0
I4	I4c	84	1.47	12.81	0.92	2.40	1
	I4d	145	0.00	11.34	0.00	0.00	0
	I4e	180	0.05	11.34	0.04	0.96	1
	<i>15a</i>	0	6.00	12.42	5.51	6.82	1
15	<i>15b</i>	45	5.78	12.20	5.81	5.53	0
15	<i>I5c</i>	80	5.99	12.41	5.48	6.74	1
	15d	180	0.00	6.42	0.00	0.00	0
	<b>I6</b> a	0	0.00	4.02	0.00	0.00	0
I6	I6b	90	4.26	8.29	3.71	5.13	1
	Ібс	180	2.22	6.24	2.28	1.42	0
	<b>I7</b> a	0	0.00	7.31	0.00	0.00	1
I7	<i>I7b</i>	100	4.80	12.11	4.27	5.60	0
	<i>I7c</i>	180	3.02	10.33	3.13	2.28	1
	<b>I</b> 8a	0	3.73	7.23	3.76	3.36	1
<b>I8</b>	<b>I8b</b>	80	4.84	8.34	4.30	5.65	0
	<i>I8c</i>	180	0.00	3.50	0.00	0.00	1
	i = nun	iber of imagina	ary frequency	V			

Table 2: The effect of solvents on the relative electronic energies ( $\Delta E$ ) of the most favorable conformers obtained at B3LYP/6-311++G(d,p) level of theory.

Conformer	Dihadual angla		Δ	∆E (kcal/mol)				
Comormer	Dihedral angle	Gas phase	Cyclohexane	Chloroform	methanol	water		
Ilb	112	44.68	44.38	43.79	42.96	42.85		
I2b	90	37.02	37.83	38.25	38.52	38.53		
ІЗс	180	0.00	0.00	0.00	0.00	0.00		
I4d	145	11.34	9.40	7.49	5.57	5.33		
15d	180	6.42	4.72	3.11	1.68	1.51		
Іба	0	4.02	3.23	2.48	1.74	1.65		
<b>I7</b> a	0	7.31	5.45	3.65	2.30	2.15		
I8c	180	3.50	2.59	1.66	0.84	0.75		

Table 3: Dipole moments (Debye) calculated at the B3LYP/6-311++G(d,p) level for most favorable conformers a	S
a function of solvent dielectric constant (in parentheses).	

		D	ipole (Debye)		
Conformer	Gas phase (1)	Cyclohexane (2.02)	Chloroform (4.9)	Methanol (24.55)	Water (78.39)
I1b	4.08	4.94	5.85	6.76	6.89
I2b	0.024	0.02	0.01	0.023	0.033
ІЗс	0.00	0.105	0175	0.26	0.27
I4d	0.62	0.62	0.63	0.68	0.73
I5d	0.0001	0.0004	0.0016	0.0022	0.0025
I6a	4.68	5.22	5.65	6.01	6.05
I7a	6.55	7.29	7.91	8.44	8.51
<b>I8c</b>	4.36	4.99	5.49	5.97	6.03

The predicted IR spectra of the most stable conformer, 13c, in the selected solvents were obtained at B3LYP/6-311++G(d,p) level of theory using IEFPCM model of solvent. The IR spectra calculated in different solvents are shown in Figure 3. It is worth to note that the presence of a dielectric media has a strong influence on the calculated vibrational frequencies. There are significant changes in the obained frequencies of *I3c* conformer on going from the gas phase through non-polar to polar media. Important changes in frequencies are observed in polar solvents and large frequency shifts (more that 50 cm<sup>-1</sup>) are observed. There are also striking changes in the calculated frequency and increased in polar solvents. These singnificat changes are partly due to the presence of the reaction field of the solvents.

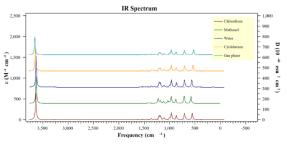


Figure 3: IR spectrum of *I3c* obtained in gas phase and different solvents at B3LYP-6-311++G(d,p) level of theory.

## 4. Conclusions

The conformational analysis of the bi-1,2,3triazole molecule has been studied at B3LYP/6-311++G(d,p) level of theory. Various configurational isomers of bi-1,2,3-triazole were obtained and the PES scan of these configurational isomers has been performed. Fourteen conformers with energy minima have been found using PES scan. A number of electronic and thermodynamic parameters have been obtained to find the most favorable conformer. The PCM model of solvation was used for selected conformers in order to compare the gas phase electronic energy with the electronic energy in cyclohexane, chloroform, methanol and water solvents. The analysis of results indicate that the stability of conformers increases as the dielectric constant of the solvent increased. The predicted IR spectra of the most stable conformer in the selected solvents were obtained and significant changes in frequencies are observed in polar solvents and large frequency shifts are also observed.

### 5. Compliance with Ethical Standards

Funding: This study has no fund.

Conflict of Interest: The authors declare that they have no conflict of interest.

Ethical approval: This article does not contain any studies with human participants or animals performed by any of the authors.

#### References

- Umar, Y., J. Tijani, and S.J.J.o.S.C. Abdalla, Density functional theory studies of conformational stabilities and rotational barriers of 2-and 3-thiophenecarboxaldehydes. 2016. 57(8): p. 1545-1553.
- de Oliveira, C.G., et al., Synthesis of thiourea derivatives and its evaluation as corrosion inhibitor for carbon steel. 2015. 190(8): p. 1366-1377.
- 3. Jana, S., Synthesis of 1, 2, 3-triazoles and biological evaluation. 2017.
- Boechat, N., et al., Novel 1, 2, 3-triazole derivatives for use against Mycobacterium tuberculosis H37Rv (ATCC 27294) strain. 2011. 54(17): p. 5988-5999.
- Garudachari, B., et al., Click chemistry approach: Regioselective one-pot synthesis of some new 8-trifluoromethylquinoline based 1, 2, 3-triazoles as potent antimicrobial agents. 2014. 74: p. 324-332.
- Singh, H., et al., Syntheses, biological evaluation and photophysical studies of novel 1, 2, 3triazole linked azo dyes. 2014. 4(12): p. 5915-5926.
- 7. Tan, W., et al., Synthesis and antioxidant property of novel 1, 2, 3-triazole-linked starch derivatives via 'click chemistry'. 2016. 82: p. 404-410.
- Dawood, K.M., B.F. Abdel-Wahab, and M.A.J.A.O.J.o.O.C. Raslan, *Synthesis and applications of bi-and bis-triazole systems*. 2018. 2018.
- González, J., et al., Effect of temperature on triazole and bistriazole formation through copper-catalyzed alkyne–azide cycloaddition. 2011. 52(27): p. 3514-3517.
- Santana-Martínez, I., et al., Synthesis, structural analysis, and photophysical properties of bi-1,2,3-triazoles. Structural Chemistry, 2019. 31(1): p. 191-201.
- 11. Zheng, Z.J., et al., *Synthesis of bi- and bis-1,2,3-triazoles by copper-catalyzed Huisgen cycloaddition: A family of valuable products by click chemistry.* Beilstein J Org Chem, 2015. **11**: p. 2557-76.
- 12. Zheng, Z.-J., et al., Synthesis of bi-and bis-1, 2, 3-triazoles by copper-catalyzed Huisgen

*cycloaddition: A family of valuable products by click chemistry.* 2015. **11**(1): p. 2557-2576.

- 13. Cui, L.-J., et al., Synthesis and anticonvulsant activity of 1-substituted-7-benzyloxy-4, 5dihydro-[1, 2, 4] triazolo [4, 3-a] quinoline. 2005. **28**(7): p. 1216-1220.
- 14. Poyatos, M., et al., A weak donor, planar chelating bitriazole N-heterocyclic carbene ligand for ruthenium (II), palladium (II), and rhodium. 2008. **27**(9): p. 2128-2136.
- Hohloch, S., L. Suntrup, and B.J.O. Sarkar, Arene-ruthenium (II) and- iridium (III) complexes with "click"-based pyridyl-triazoles, bis-triazoles, and chelating abnormal carbenes: Applications in catalytic transfer hydrogenation of nitrobenzene. 2013. 32(24): p. 7376-7385.
- Frisch, M., et al., *Gaussian 16*. Revision A, 2016.
  3.

- Ditchfield, R., W.J. Hehre, and J.A. Pople, Self-Consistent Molecular-Orbital Methods. IX. An Extended Gaussian-Type Basis for Molecular-Orbital Studies of Organic Molecules. 1971. 54(2): p. 724-728.
- Lee, C., W. Yang, and R.G. Parr, *Development of* the Colle-Salvetti correlation-energy formula into a functional of the electron density. Physical Review B, 1988. **37**(2): p. 785-789.
- Tomasi, J., B. Mennucci, and E. Cancès, *The IEF* version of the PCM solvation method: an overview of a new method addressed to study molecular solutes at the QM ab initio level. Journal of Molecular Structure: THEOCHEM, 1999. 464(1): p. 211-226.
- Tomasi, J., B. Mennucci, and R. Cammi, *Quantum Mechanical Continuum Solvation Models*. Chemical Reviews, 2005. 105(8): p. 2999-3094.