

VOL. 66, 737:746, APRIL, 2020

PRINT ISSN 0070-9484 • ONLINE ISSN 2090-2360



ORTHODONTICS, PEDIATRIC AND PREVENTIVE DENTISTRY

www.eda-egypt.org • Codex: 74/2004 • DOI: 10.21608/edj.2020.25196.1058

ASSESSMENT OF THE KNOWLEDGE AND AWARENESS AMONG EGYPTIAN PARENTS IN RELATION TO ORAL HEALTH STATUS OF THEIR CHILDREN

Yomna S.A. Mohamed*

ABSTRACT

Background: Good oral health is essential for the overall health and well-being of a child and is one of the important factors for a disease-free life. Parent/caregiver plays a major role in a child's life, so their knowledge and attitude about oral health will have a great influence on the child's oral health. Dental caries is multifactorial disease and many factors need to be considered for determining its severity.

Objective: The objective of this study was to evaluate oral health awareness among Egyptian parents and its relationship with the dental health status of their children.

Subjects and methods: one hundred and ten children aged 6–12 years selected from outpatients visiting the public dental clinic of October 6 university hospital ,were included in the study. A comprehensive questionnaire with apparent validity was designed enclosing questions regarding views of parents on oral health knowledge for their children, caries prevention and role of diet, which was distributed to the parent.

Statistical analysis: Mann-Whitney U test was used to compare between caries indices for children of parents with unsatisfactory and satisfactory awareness levels. Spearman's correlation coefficient was used to determine the correlations between age, caries indices and parents' awareness scores.

Results: There was no statistically significant difference between DMFT and deft scores in children with the unsatisfactory and satisfactory awareness levels of their parents. DMFT showed positive significant correlation with age and total parental questionnaire score. On the other hand, there was a statistically significant inverse correlation between age and deft, also deft showed negative insignificant correlation with total parental questionnaire score. Finally, there was a statistically significant inverse correlation between DMFT and deft.

Conclusion: Parents' knowledge and awareness of oral health were poor among Egyptian parents. Special attention should be directed to parents with low socioeconomic status who need to be more educated about oral health of their children

KEYWORDS: Parent, Knowledge, Oral health awareness, DMFT/deft, School-going children, Demographic questions.

^{*} Lecturer, Department of Pediatric and community Dentistry, Faculty of Oral and Dental Medicine, October 6 University, Giza, Egypt.

(738) E.D.J. Vol. 66, No. 2 Yomna S.A.Mohamed

INTRODUCTION

Oral health is a fundamental factor of good general health and plays a major role in the child's life span⁽¹⁾. Dental caries is a highly prevalent chronic and cumulative disease which affects 60% to 90% of school children, many adults and still the most common oral health problem affecting children worldwide⁽²⁾.

Cultural beliefs refers to the values as regards health and practices related to oral health habits that are rooted in a society e.g. use of home remedies and care seeking behaviors. It is important to understand the oral health beliefs of parents and changing the customs that are not consistent with scientific knowledge in order to promote good oral health in children and overcome sociocultural barriers⁽³⁾.

Parent/caregiver are role models for a child especially in early years of his life. Parental awareness and behaviors related to oral health and hygiene directly influences the child's oral health. It has been reported that lack of parental awareness was a major indicator of children's poor oral hygiene and dental caries was higher among those children ⁽⁴⁾.

The prevention and management of dental health conditions require considerable self-knowledge and intervention. Most dental health education efforts are directed on informing and motivating parents and children to restrict frequent intake of sugar, brushing their teeth with fluoride toothpaste and to have more regular visits to the dentist⁽⁵⁾. The dental professionals may play an important role in educating parents and helping them to understand the importance of early dental care of their children⁽⁶⁾. The AAPD emphasizes on the importance of initiating regular professional oral health intervention in infancy and continuing through adolescence⁽⁷⁾.

In developing countries, many studies had reported poor parents' knowledge and awareness of oral health⁽⁸⁻⁹⁻¹⁰⁾. However, other studies from industrialized countries revealed the opposite⁽¹¹⁻¹²⁾.

Evaluation of the knowledge and attitude of parents using questionnaires helps to implement an effective oral health program. Therefore, a better understanding of the predominant knowledge and attitude of parents about oral health and their own oral hygiene practices is essential. Searching the dental literature, no previous studies had evaluated the knowledge and awareness of Egyptian parents related to their children's oral health. Therefore, the aim of this study is to collect the baseline data to assess the knowledge and attitude of Egyptian parents regarding oral health and its relationship with the prevalence of dental caries in their children.

SUBJECTS AND METHODS

Study Design

The present study was a cross-sectional study including 110 children aged 6-12 years. Children were selected from outpatients children visiting the public dental clinic of October 6 university hospital. The purpose of the study was explained to parents and written informed consent was signed by the parents/guardians of the children before data collection.

Sample size calculation: This power analysis used proportion of children with caries as the primary outcome. Based upon the results of Bamba et al $(2019)^{(13)}$ where the proportion of children with caries whom parents have unsatisfactory knowledge was 54.8% while those with satisfactory knowledge was 28.3%. Using alpha (α) level of (5%) and Beta (β) level of (20%) i.e. power = 80%; the minimum estimated sample size was 106 children. Sample size calculation was performed using G*Power Version 3.1.9.2.

A multiple-choice questionnaires comprised of 10 questions were used, focused on the level of awareness of parents about oral health knowledge, caries prevention, and role of diet⁽¹³⁾. A questionnaire was designed in English and translated in Arabic and back translated in english to check for language discrepancy. Demographic information was recorded in the same questionnaire. Pilot samples

of ten participants who were invited to answer the questionnaires were conducted before the beginning of the study. Participants understanding of the questions and doubts related to their answers were discussed and cleared. Necessary corrections according to the outcome of the pilot study were accomplished before the start of the study. Parent's knowledge was graded on a 2-point scale (satisfactory and unsatisfactory). Each satisfactory answer to the question was represented by (a) answer and scored 1 and the unsatisfactory answer represented by (b) or (C) answer and scored 0 so:

Score (0-5)= unsatisfactory.

Score (6-10)= satisfactory.

Clinical examination of children was performed according to WHO criteria by a single operator on a dental chair, in artificial light by using sterilized plain mouth mirror and a dental probe⁽¹⁴⁾. Caries severity had been detected according to the WHO criteria as deft/DMFT Index for primary and permanent dentition in mixed dentition. DMFT index for permanent teeth which records the number of D (decayed tooth), M (missing tooth) and F (filled tooth). For mixed dentition deft index was used; d (decayed tooth indicated for filling), e (decayed tooth indicated for extraction) and f (filled tooth)⁽¹⁵⁾.

RESULTS

Demographic data The present study

The present study was conducted on 110 subjects, 58 males (52.7%) and 52 females (47.3%). The mean \pm standard deviation values for age were 7.7 \pm 1.7 years with a minimum of 6 and a maximum of 12 years old (95% CI: 7.4 – 8 years old).

Caries indices:

Descriptive statistics for DMFT and deft caries indices are presented in Table 1.

TABLE (1) Descriptive statistics for DMF and def caries indices in the study sample.

Caries Index	Mean (SD)	Median (Range)	95% CI for the mean
DMF	0.75 (1.15)	0 (0-4)	0.53 – 0.96
Def	5.01 (2.51)	5 (0-13)	4.53 – 5.48

Responses to the questionnaire

Table 3 represents answers of all participants. The majority of respondents (80.9%) stated that tooth brush with paste is the best way to clean children teeth. Almost half of the participants believed that brushing teeth twice daily is the correct frequency of brushing. About 72.7% of the respondents agreed

TABLE (2) Descriptive statistics and results of Mann-Whitney U test for comparison between caries indices in males and females.

Caries index	Females (n = 52)	Males (n = 58)	<i>P</i> -value	Effect size (d)
DMF				
Mean (SD)	0.75 (1.17)	0.74 (1.15)	0.893	0.022
Median (Range)	0 (0 – 4)	0 (0 – 4)		
Def				
Mean (SD)	5 (2.63)	5.02 (2.42)	0.821	0.043
Median (Range)	5 (0 – 13)	5 (0 – 10)		

^{*:} Significant at $P \le 0.05$

(740) E.D.J. Vol. 66, No. 2 Yomna S.A.Mohamed

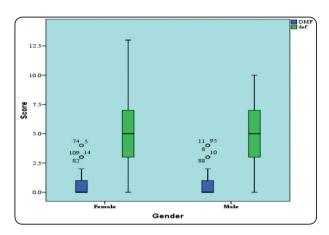


Fig. (1) Box plot representing median and range values for caries indices of female and male children (Circles represent outliers)

that tooth brush should be replaced every 3 months. However, only 39.1% thought that frequency of sugar consumption is the cause of tooth decay and 36.4% knew that sugar contained in diet/drink causes dental decay in children. About one third of the participants thought fluoride prevents decay and nearly half of the participants stated that daily brushing with fluoridated toothpaste reduces caries to some extent. Almost 70.9% of the participants didn't know about pit and fissure sealants and about 52.7% of the participants thought that a person should visit the dentist only when he has a dental problem.

TABLE (3) Frequencies (n) and percentages (%)of parents' awareness questionnaire(correct answer in bold)

Questions		n	%		
1.	1. Best way to clean your child's teeth:				
	a. Toothbrush with paste	89/110	80.9		
	b. Toothbrush with powder	15/110	13.6		
	c. Miswak	6/110	5.5		
2.	2. Frequency of brushing teeth in a day				
	a. Twice a day	52/110	47.3		
	b. Once a day	40/110	36.4		

	ion		n	%
C	:. I	don't know	18/110	16.4
3. S	ho	uld tooth brush be replaced every		
3 mo				
	a	. Yes	80/110	72.7
	b	. No	30/110	27.3
4. V	Vha	at causes tooth decay more?		
	a.	Frequency of consumption of	43/110	39.1
		sugar		
	b.	Quantity of sugar	67/110	60.9
5. D)oe	s sugar contained in diet/drink		
cause		ental decay in children?		
;	a.	Yes	40/110	36.4
	b.	No	23/110	20.9
	c.	I don't know	47/110	42.7
		you think fluoride prevents		
decay		₹7	22/110	20.1
•	a.	Yes	32/110	29.1
	b.	No	17/110	15.5
	c.	I don't know	61/110	55.5
		shing with fluoride toothpaste		
daily		D 1	45/110	40.0
	a.	Reduces caries to some extent	45/110	40.9
	b.	Eliminates decay	4/110	3.6
	c.	Has no effect on caries	61/110	55.5
8. H	Iav	e you heard about pit and fissure		
seala	nts	?		10.1
seala	nts		21/110	19.1
seala	nts a.	?	21/110 11/110	19.1 10
seala	nts a.	? Yes		
seala	nts a. b.	? Yes No	11/110	10
seala	a. b. c.	? Yes No I don't know	11/110	10
9. Is pit ar tooth	b. c. s see	Yes No I don't know ealant effective in prevention of fissure caries in newly erupted	11/110 78/110	10
9. Is pit ar tooth	b. c.	? Yes No I don't know calant effective in prevention of	11/110	10
9. Is pit ar tooth	b. c. s see	Yes No I don't know ealant effective in prevention of fissure caries in newly erupted	11/110 78/110	10
9. Is pit ar tooth	b. c. s see	Yes No I don't know ealant effective in prevention of fissure caries in newly erupted Yes	11/110 78/110 19/21	10
9. Is pit ar tooth	nts a. b. c. s see nd i ? a. b. c.	Yes No I don't know calant effective in prevention of fissure caries in newly erupted Yes No	11/110 78/110 19/21 2/21	10
9. Is pit ar tooth	b. c. a. s see a. l? a. b.	Yes No I don't know calant effective in prevention of fissure caries in newly erupted Yes No I don't know v often do you think a person visit a dentist?	11/110 78/110 19/21 2/21	10
9. Is pit ar tooth	b. c. a. s see a. l? a. b.	Yes No I don't know calant effective in prevention of fissure caries in newly erupted Yes No I don't know v often do you think a person	11/110 78/110 19/21 2/21	10
9. Is pit ar tooth	b. c. s see a. d:	Yes No I don't know calant effective in prevention of fissure caries in newly erupted Yes No I don't know v often do you think a person visit a dentist?	11/110 78/110 19/21 2/21 0/21	10 70.9

Parents awareness level

The results showed that 24 parents (21.8%) had satisfactory level while 86 parents (78.2%) had unsatisfactory level (**Figure 1**). The mean and (standard deviation) values of awareness scores were 3.9 (2.4) with a minimum of 0 and a maximum of 10 (**Figure2**).

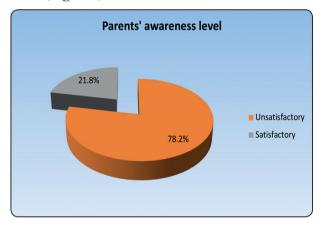


Fig. (2) Pie chart representing parents' awareness level

Comparisons between parents with unsatisfactory and satisfactory awareness levels

There was no statistically significant difference between DMF and def caries indices scores in children of parents with unsatisfactory and satisfactory awareness levels (*P*-value = 0.097, Effect size = 0.278) and (*P*-value = 0.086, Effect size = 0.329), respectively.

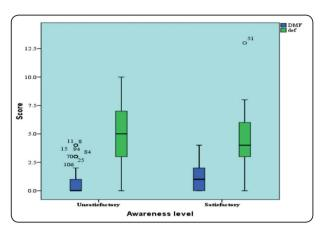


Fig. (3) Box plot representing median and range values of caries indices for children of parents with unsatisfactory and satisfactory awareness levels (Circles represent outliers)

Correlation analysis

There was a statistically significant direct correlation between age and DMFT ($\varrho = 0.587$, P-value <0.001). An increase in age is associated with an increase in DMFT score and vice versa. There was a statistically significant inverse correlation between age and deft ($\varrho = -0.467$, P-value <0.001). An increase in age is associated with a decrease in deft score and vice versa. There was no statistically significant correlation between child age and total parents' questionnaire score ($\varrho = 0.159$, P-value = 0.098).

TABLE (4) Descriptive statistics and results of Mann-Whitney U test for comparison between caries indices for children of parents with unsatisfactory and satisfactory awareness levels

Caries index	Unsatisfactory level (n = 86)	Satisfactory level (n = 24)	P-value	Effect size (d)
DMF				
Mean (SD)	0.67 (1.14)	1 (1.18)	0.097	0.278
Median (Range)	0 (0 – 4)	1 (0 – 4)		
def				
Mean (SD)	5.21 (2.38)	4.29 (2.88)	0.086	0.329
Median (Range)	5 (0 – 10)	4 (0 – 13)		

^{*:} Significant at $P \le 0.05$

(742) E.D.J. Vol. 66, No. 2 Yomna S.A.Mohamed

TABLE (5) Correlation matrix for the results of Spearman's correlation coefficient for the correlation between age, DMF, def and total scores of the questionnaire

Parameters	Age	DMF	def	Total parents' questionnaire score
Age				
Correlation coefficient (Q)		0.587	-0.467	0.159
<i>P</i> -value		<0.001*	<0.001*	0.098
DMF				
Correlation coefficient (Q)			-0.312	0.289
P-value			0.001*	0.002*
def				
Correlation coefficient (Q)				-0.075
P-value				0.438

^{*:} Significant at $P \le 0.05$

There was a statistically significant inverse correlation between DMFT and deft ($\varrho = -0.312$, P-value = 0.001). There was a statistically significant direct correlation between DMFT and total parents' questionnaire score ($\varrho = 0.289$, P-value = 0.002). An increase in total parents' questionnaire score is associated with an increase in DMF score and vice versa. There was no statistically significant correlation between def and total parents' questionnaire score ($\varrho = -0.075$, P-value = 0.438).

Statistical analysis

Qualitative data were presented as frequencies and percentages. Numerical data were explored for normality by checking the distribution of data and using tests of normality (Kolmogorov-Smirnov and Shapiro-Wilk tests). Caries indices data showed non-parametric distribution. Numerical data were presented as median, range, mean, standard deviation (SD) and 95% Confidence interval for the mean values. Mann-Whitney U test was used to compare between caries indices for children of parents with unsatisfactory and satisfactory awareness levels. Spearman's correlation coefficient

was used to determine the correlations between age, caries indices and parents' awareness scores. The significance level was set at $P \le 0.05$. Statistical analysis was performed with IBM SPSS Statistics for Windows, Version 23.0. Armonk, NY: IBM Corp.

DISCUSSION

Oral health is a crucial component of general health and is considered a determinant of good quality of a child 's life⁽¹⁶⁾.

Dental caries is one of the major widespread health issues that continues to negatively affect the oral health of children globally⁽¹⁷⁾. The present study demonstrated the amount of knowledge and awareness that Egyptian parents had in respect to oral health status of their children. It was conducted on 110 children, 58 males (52.7%) and 52 females (47.3%). The mean \pm standard deviation values for age were 7.7 \pm 1.7 years with a minimum of 6 and a maximum of 12 years old. Children were selected from outpatients visiting the public dental clinic of October 6 University to standardize the socioeconomic level in the study, where all

participants were belonging to low socioeconomic population.

Our study results showed an over all mean DMFT 0.75, the mean DMFT was 0.74 for males while it was 0.75 for females. Also it showed 5.01 as a total mean def, where the deft for males was 5.02 and for females it was 5. These findings were in accordance with the DMFT and deft results of **Abbass et al., 2019**⁽¹⁸⁾. Also, agreed with the results of a study conducted in Tehran, revealed that the DMFT index in 12-year-old students was 0.77 ⁽¹⁹⁾. However it was in contrast with a cross-sectional study in India that showed a higher mean of DMFT (2.41) and with the findings of **Bamba et al., 2019**⁽¹⁹⁾, And **Kalra et al., 2011** ⁽²⁰⁾ Who showed lower mean of def scores.

The prevalence of dental caries was found equal in both sexes in the current study which was similar to the results of previous studies by **Bamba et al., 2019** (13) and **Al- Malik and Rehbini, 2006** (21) who found no significant difference in the caries prevalence between both sexes, while it disagreed with a study carried on 10-11 years old Italians, where DFT of boys was higher with significant difference than girls (22) and with other studies showing that women and girls are at higher risk and experience more carious lesions than do men and boys (23)

In this study, on comparing dental caries in children with the level of awareness of their parents, although it wasn't statistically significant but the satisfactory level of awareness was higher regarding DMF. On the other hand, the unsatisfactory level of awareness was higher when compared to def. Also ,upon correlating DMF and total parents' questionnaire score a positive significant correlation was found (*P*-value = 0.002) while a negative correlation was found between def and total parental questionnaire, however that was not statistically significant which could be justified that

parents and children participating in the study were belonging to same low socioeconomic status which affected the degree of knowledge and awareness of parents that varied according to the type of question asked and appeared to be subjective and somehow not consistent, which was represented by the satisfactory level of awareness that appeared to be poor (21.8%) and found to be in accordance with many studies in developing countries who had reported poor parents' knowledge and awareness oral health (24,25).

Dental caries is multifactorial disease and many factors need to be considered for determining its severity. Major factors include the following: frequency of sugar intake, insufficient exposure to fluoride, and limited knowledge concerning oral hygiene and regular dental checkups. Sucrose as an important etiological factor in caries has been discussed since centuries. Easy accessibility of sugar containing food and high consumption of sweets has exposed children to continuous risk of developing dental caries.

In our study, more than half of the parents (60.9%) were unaware about the cariogenicity of sugary food, which was in accordance with a study among urban Mexican American and immigrant Latino mothers reported limited depth of knowledge on frequency of sugar consumption⁽²⁶⁾ ..Also, agreed with the findings of **Kalsbeek** and **Verrips, 1994** ⁽²⁷⁾. On the other hand, it was in contrast with **Bamba et al.,2019** ⁽¹³⁾ who found high proportion of parents were aware of the fact that increased frequency of taking snacks and sticky diet can cause tooth decay and also it disagreed with other previous studies in Kuwait⁽²⁸⁾, Saudi Arabia⁽²⁹⁾, India ⁽³⁰⁾. and Malaysia⁽³¹⁾.

Oral hygiene maintenance is a major variable to keep low caries rate, although (80.9%) of parents in our study were aware of brushing teeth with toothbrush and toothpaste and (72.7%) agreed that

(744) E.D.J. Vol. 66, No. 2 *Yomna S.A.Mohamed*

tooth brush should be replaced every 3 months however, more than half (53%) of the parents were unaware that brushing should be twice a day. Also, 55.5% of parents in this study did not know the role of fluoride in prevention dental caries which agreed with the findings of Bamba et al.,2019(13) and disagreed with Elena et al., 2004 (32) who reported 84.7% of awareness about the importance of fluoride in preventing decay. Moreover 70.9% of the parents were unaware of the word fissure sealant. Finally, more than half of the parents in this study did not prefer taking their children to dentist until they have a problem such as pain or difficulties on eating ,and that could be correlated to the culture beliefs among patients with low socioeconomic level, which was in accordance with Bamba et al., 2019 (13) who reported that parents prefer to take their children to the dentist only when they observe any visible symptoms like swelling, discharge of pus, lack of eating, or impairment in speech.

In the current study, a significant positive correlation was found between DMF and age; on the other hand, age was inversely correlated to deft with significance difference. The possible reason could be the standard of living of the parents and children changes with the progress of years. According to Prakash et al., 2012 (33) caries prevalence increased significantly with age as with increasing in age, the number of erupted teeth is increased and more exposed to oral environment and cariogenic challenge. Also as in mixed dentition period, the maintenance of proper oral hygiene is difficult due to shedding of primary teeth and pubertal changes which was found in accordance with several studies that showed the child's increasing age can increase the risk of dental caries (34, 35); however in contrast with Goenka et al., 2018 (36) who observed that the prevalence of dental caries decreased as the age advanced.

CONCLUSION

Parent's awareness appeared to be poor related to many factors affecting oral health, as prevention is always preferable than cure, parent's knowledge can be one of the main factors in preventing oral diseases and promoting the oral health of their children, through encouraging dental health education programs, focusing on parents of school children, to permit early stage prevention of dental caries. Educational programs through social media or campaigns might be a powerful tool to enhance parents'awareness.

REFERENCES

- Lawrence HP, Leake JL. The U.S. Surgeon General's report on oral health in America: a Canadian perspective. J Can Dent Assoc 2001;67(10):587.
- 2. Petersen PE, Bourgeois D, Ogawa H et al: The global burden of oral diseases and risks to oral health. Bull World Health Organ, 2005; 83(9): 661–69 1.
- Monica Virgo-Milton, Rachel Boak, Alexandria Hoare, Lisa Gold, Elizabeth Waters, Mark Gussy, et al. An exploration of the views of Australian mothers on promoting child oral health. Australian Dental Journal; 2015.
- Vanagas G, Milasauskiene Z, Grabauskas V, Mickeviciene A.[4] Associations between parental skills and their attitudes towardimportance to develop good oral hygiene skills in their children.Medicina (Kaunas) 2009; 45(9): 718-23.
- Ali A, Ali S. Caries prevalence among school children age 6–14 years in Gadap town Karachi in relation to the awareness of their parents toward oral health. Pak Oral Dental J 2013;33(2):354–358.
- 6. Dela Cruz GG, Rozier RG, et al. Dental screening and referral of young children by pediatric primary care providers. Pediatrics 2004;114:642–652.
- Dentistry AAP (2014) Policy on Early Childhood Caries (ECC): Classifications, Consequences, and Preventive Strategies. Pediatr Dent 37:50-52.
- Sehrawat P, Shivlingesh KK, Gupta B, Anand R, Sharma A, Chaudhry M. Oral health knowledge, awareness and associated practices of preschool children's mothers in Greater Noida, India. Niger Postgrad MedJ. 2016; 23(3): 152-7.

- 9. Chhabra N, Chhabra A. Parental knowledge, attitudes and cultural beliefs regarding oral health and dental care of preschool children in an Indian population: A quantitative study. Eur Arch Paediatr Dent 2012; 13(2): 76-82.
- 10. Alyahya L. Parental knowledge and practices regarding their children's oral health in Kuwait. Eur J Paediatr Dent 2016; 17(4): 267-73.
- 11. Chia L, Densie I, Morgan C. An exploratory study of parental knowledge of early childhood oral health care in Southland, New Zealand. N Z Dent J 2015; 111(1): 18-24.
- 12. Laganà G, Abazi Y, BeshiriNastasi E, et al. Oral health conditions in an Albanian adolescent population: An epidemiological study. BMC Oral Health 2015; 15: 67.
- 13. Bamba S, Chachra S, Duhan H.A Questionnaire-based Study to Assess the Level of Awareness among Parents about Preventive Measures and its Relationship with Dental Health Status of 6–12 Years Old Children in Panchkula, Haryana, India. Journal of South Asian Association of Pediatric Dentistry, Volume 2 Issue 1 (January–June 2019).
- World Health Organization: Oral Health Surveys: Basic Methods. World Health Organization, Geneva, Switzerland. 1997.
- World Health Organization:Oral health surveys: Basic methods. 5th ed., Geneva,Switzerland, World Health Organization. 2013.
- Petersen PE: Global policy for improvement of oral health in the 21st century – implications to oral health research of World Health Assembly 2007, World Health Organization. Community Dent Oral Epidemiol, 2009; 37(1): 1–8].
- Javed F, Feng C, Kopycka-Kedzierawski DT. Incidence of early childhood caries: A systematic review and metaanalysis. J InvestigClin Dent [Internet] 2016;(August):1-6.
- 18. Abbass M, Mahmoud S, El Moshy S, Rady D, AbuBakr N, Radwan I, Ahmed A, Abdou A, Al Jawaldeh A. The prevalence of dental caries among Egyptian children and adolescences and its association with age, socioeconomicstatus, dietary habits and other risk factors. A cross-sectionalstudy. RESEARCH ARTICLE.F1000 Research 2019, 8:8 Last updated: 27 FEB 2019.
- Momeni A, Mardi M, et al. Caries Prevalence and Treatment Needs of 12-year-old children in the Islamic Republic of Iran. Med PrincPract 2006;15:24–28.
- 20. Kalra S, Simratvir M, et al. Change in dental caries status over 2 years in children of Panchkula, Haryana: a

- longitudinal study. J IntSocPrev Community Dent 2011; 1(2):57–59.
- 21. Al-Malik MI, Rehbini YA. Prevalence of Dental Caries, Severity and Pattern in Age 6 to 7-year-old Children in a Selected Community in Saudi Arabia. J Contemp Dent Pract 2006;2:46–54.
- Migale D, Barbato E, Bossù M, et al.: Oral health and malocclusion in 10-to-11 years-old children in southern Italy. Eur J Paediatr Dent. 2009; 10(1): 13–18
- Lukacs J. R., Largaespada L. L. Explaining sex differences in dental caries prevalence: Saliva, hormones, and 'life history' etiologies. American Journal of Human Biology. 2006;18(4):540–555.
- Sehrawat P, ShivlingeshKK, Gupta B, Anand R, Sharma A, Chaudhry M. Oral health knowledge, awareness and associated practices of preschool children's mothers in Greater Noida, India. Niger Postgrad Med J 2016; 23(3): 152-7.
- 25. Chhabra N, Chhabra A. Parental knowledge, attitudes and cultural beliefs regarding oral health and dental care of preschool children in an Indian population: A quantitative study. Eur Arch Paediatr Dent 2012; 13(2): 76-82.
- Hoeft KS, Masterson EE, Barker JC (2009) Mexican American mothers' initiation and understanding of home oral hygiene for young children.
- Kalsbeek H, Verrips GH. Consumption of sweet snacks and caries experience of primary school children. Caries Res 1994;28:477–483. Pediatr Dent 31: 395-404.
- 28. Ashkanani F, Al-Sane M (2013) Knowledge, attitudes and practices of caregivers in relation to oral health of preschool children. Med PrincPract 22: 167-172.
- Al-Zahrani AM, Al-Mushayt AS, Otaibi MF, Wyne AH (2014) Knowledge and attitude of Saudi mothers towards their preschool children's oral health. Pak J Med Sci 30: 720-724.
- Suresh BS, Ravishankar TL, Chaitra TR, Mohapatra AK, Gupta V (2010) Mother's knowledge about pre-school child's oral health. J Indian SocPedodPrev Dent 28: 282-287.
- Mani SJJ, Ping W, Ismail N (2012) Early childhood caries: Parent's knowledge, attitude and practice towards its prevention in Malaysia, in oral health care - pediatric, research, epidemiology and clinical practices. Virdi PM, Editor, InTech 3-17.].

(746) E.D.J. Vol. 66, No. 2 Yomna S.A.Mohamed

32. Elena B, Petr L, et al. Oral health and children attitudes among mothersand schoolteachers in Belarus. Stomatologija 2004;6:40–43.

- Prakash P, Subramaniam P, Durgesh BH, et al. Prevalence of early childhood caries and associated risk factors in preschool children of urban Bangalore, India: A crosssectional study. Eur J Dent 2012;6(2):141-52.
- 34. Shah AF Batra M, Aggarwal V, Dany SS, Rajput P, Bansal T. Prevalence of early childhood caries among preschool children of low socioeconomic status in district Srinagar,

- Jammu and Kashmir. Int Arch Integr Med [Internet] 2015; 2(3): 8-13.
- 35. DeclerkD, Leroy R, Martens L, Lesaffre E, Garcia-Zattera MJ, Vanden-Broucke S, et al. Factors associated with prevalence and severity of caries experience in preschool children. Community Dent Oral Epidemiol 2008; 36:168-78.
- 36. Goenka P, Dutta S, Marwah N, Sarawgi A, Nirwan M, and Mishra P Prevalence of Dental Caries in Children of Age 5 to 13 Years in District of Vaishali, Bihar, India Int J ClinPediatr Dent. 2018 Sep-Oct; 11(5): 359–364.