Egyptian Journal of Aquatic Biology & Fisheries Zoology Department, Faculty of Science, Ain Shams University, Cairo, Egypt. ISSN 1110 – 6131 Vol. 25(6): 181 – 191 (2021) www.ejabf.journals.ekb.eg



# The variations of Clark and Gastrosomatic indexes of *Glossogobius giuris* living in some regions the Mekong Delta, Vietnam

# <sup>1,2</sup>Gieo H. Phan, <sup>3</sup>Quang M. Dinh, <sup>1</sup>Ngon T. Truong, <sup>3</sup>Ton H. D. Nguyen, <sup>4</sup>Nam S. Tran, <sup>5</sup>Tien T. K. Nguyen

<sup>1</sup>Department of Molecular Biology, Biotechnology Research and Development Institute, Can Tho University, Xuan Khanh Ward, Can Tho 900000, Vietnam;

<sup>2</sup>Faculty of Agriculture and Rural Development, Kien Giang University, Minh Luong Town, Chau Thanh District, Kien Giang 920000, Vietnam;

<sup>3</sup>Department of Biology, School of Education, Can Tho University, Can Tho, Vietnam;

<sup>4</sup>Department of Environmental Sciences, College of Environment and Natural Resources, Can Tho University, Can Tho 900000, Vietnam.

<sup>5</sup>Department of Biology, An Khanh High School, Ninh Kieu District, Can Tho 900000, Vietnam <sup>\*</sup>Corresponding Author: Q. M. Dinh, dmquang@ctu.edu.vn

# ARTICLE INFO

Article History: Received: June 12, 2021 Accepted: Oct. 29, 2021 Online: Dec. 27, 2021

Keywords: Clark index Gastrosomatic index Glossogobius giuris Mekong Delta Vietnam

# ABSTRACT

This study lasted one year to describe the energy accumulating capacity and feeding intensity of *Glossogobius giuris* by analyzing the Clark index and Gastro-somatic (GaSI) indexes of this species. A total of 1,291 individuals were collected in four sites, including Cai Rang, Can Tho; Long Phu, Soc Trang; Hoa Binh, Bac Lieu and Dam Doi, Ca Mau. In each sampling site, fish were monthly caught using trawl nets from January to December 2020. The data analysis results showed that the fish species displayed high energy accumulating capacity due high value of the Clark index. This capacity varied between males and females, immature and mature groups, and four sites, but not between the dry and wet seasons as Clark changed with gender, fish size and location but not the season. With a high value of GaSI, the goby showed high feeding intensity. This fish showed intraspecific and spatiotemporal changes in feeding intensity since GaSI varied with fish size, season and location. The gender × season interaction affected GaSI but not Clark, whereas the reverse case was found in gender  $\times$  site interaction. These indexes were influenced by the season  $\times$  site interaction. The findings are helpful for fish's adaption understanding and future artificial cultivation study.

# INTRODUCTION

Out of 29 species of the genus *Glossogobius* distributed worldwide (Hoese et al., 2015), only three species are found in the Mekong Delta region of Vietnam (Dinh, 2008; Dinh et al., 2009; Dinh, 2011; Tran et al., 2013; Le et al., 2018; Tran et al., 2020; Tran et al., 2021b). Species in the genus *Glossogobius* belong to the fish group with economic value in the area, including *Glossogobius giuris*, *Glossogobius aureus* and *Glossogobius sparsipapillus* (Tran et al., 2013; Dinh and Ly, 2014; Dinh et al., 2021a; Nguyen and

ELSEVIER DOA

IUCAT





**Dinh, 2021; Phan et al., 2021**). In particular, *Glossogobius giuris* is a reasonably large fish in this group of fish. In the world, they are widely distributed from Africa to Oceania (**Rainboth, 1996**). In the Mekong Delta, they are often spread from freshwater rivers to coastal estuaries. According to **Hossain (2014)**, this is a highly fertile fish and has a spawning season twice a year. Pham and Tran (**Pham and Tran, 2013**) state that this species has a breeding season that occurs only once during the rainy season. Their gonadal development has been reported by **Dinh et al. (2021b); Dinh et al. (2021c)**. The primary food source of this fish is crustaceans such as shrimp, crab and some other small fish (**Hossain et al., 2016**). Due to it is high economic value, the meat of this fish is prevalent. Therefore, this species is at risk of overexploiting, leading to a sharp decrease in population size (**Diep et al., 2014**). However, at present, studies on the nutritional indicators of this fish are very limited. That is not enough basis for the application to artificial breeding of this fish.

The Clark index plays a vital role in determining the nutrition and ability of fish to accumulate nutrients. Besides, the GaSI index plays the role of checking the eating intensity of fish. This research aims to contribute data on these two parameters and their changes corresponding to gender, season, fish size and sampling site variables. The study supplements data on energy accumulating capacity and feeding intensity of this species as a basis for ecological adoption understanding and future cultivation study.

# MATERIALS AND METHODS

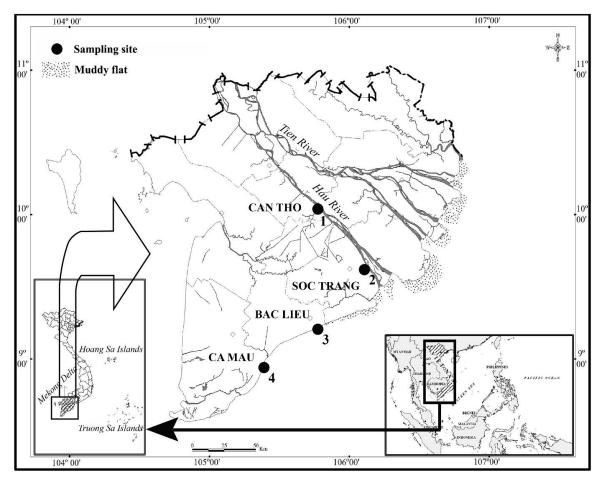
**Fish collection and analysis.** *Glossogobius giuris* were collected once a month at four sites in the Mekong Delta. Two of them were located along the Hau River extending from Cai Rang, Can Tho to Long Phu, Soc Trang. The remaining two sites were implemented in two coastal provinces extending from Hoa Binh, Bac Lieu to Dam Doi, Ca Mau (Fig. 1). The sample collection period was 12 months (01/2020-12/2020). The trawl nets were the fishing gear used to catch this fish. After collection, fish samples were stored in 10% formol solution. Then, the analysis of the sample was carried out in the laboratory. After sexing and measuring length and weight, fish was surgery to remove the digestive tract. The tracts were then weighted in order to determine the Clark and GaSI index, respectively.

The Clark index was determined through the weight of the fish without introspection ( $W_0$ , 0.01 g) and the total length of the fish (TL, 0.1 cm) (**Clark**, 1928):

$$Clark = \frac{W_o \times 100}{TL^3}$$

The GaSI index was determined according to **Desai** (**1970**), based on the weight of the gut (Wg, 0.01 g) and the weight of the fish (W, 0.01g):

$$GaSI = \frac{W_g \times 100}{W}$$



**Figure 1.** Sample collection map modified from figure 1 of **Dinh (2018)** (1: Cai Rang, Can Tho; 2: Long Phu, Soc Trang; 3: Hoa Binh, Bac Lieu; 4: Dam Doi, Ca Mau)

**Data analysis.** The differences of Clark and GaSI between males and females, immature and mature, and dry and wet seasons were determined by t-test. A one-way ANOVA test tested the difference between the study sites of these two indices. A two-way ANOVA test was also used to test whether Clark and GaSI were affected by gender x season, gender  $\times$  site and season  $\times$  site. SPSS v.21 was used for statistical processing. All tests were determined at the 5% significance level

#### RESULTS

**Clark index and energy accumulating capacity.** A total of 1,291 individuals were used to study the Clark index of this fish. The average value of this coefficient in *G.giuris* was  $0.96\pm0.03$  SE.

The study of the Clark index results showed that this coefficient did not change with the seasons but varied according to genders, sizes, and sites. The results show that this coefficient has a difference by gender (t-test, t=3.11, P<0.05). Specifically, this value of females (1.01±0.03 SE) was higher than that of males (0.92±0.02 SE) (Fig. 2). Similar to gender, this index of *G. giuris* also changed with fish size (t=17.72, P<0.05) (Fig. 3).

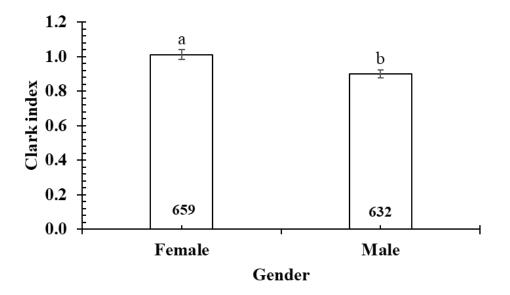


Figure 2. Variation of Clark index between male and female *Glossogobius giuris* (the different letters showed significant variation; vertical line: standard error of mean; number in column: number of individuals)

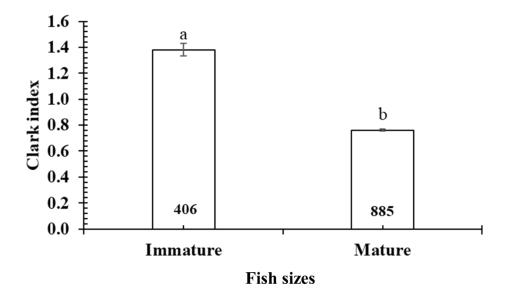


Figure 3. Variation of Clark index between immature and mature *Glossogobius giuris* (the different letters showed significant variation; vertical line: standard error of mean; number in column: number of individuals)

Clark index did not change with the season but varied with gender and size. Accordingly, this coefficient in the dry season ( $0.98\pm0.03$  SE) was similar to that in the wet season ( $0.93\pm0.03$  SE, t=1.29, P>0.05) (Fig. 4).

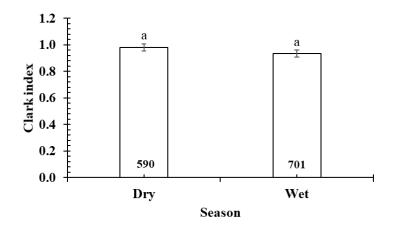


Figure 4. The varation of Clark index of *Glossogobius giuris* between the dry and wet seasons (vertical line: standard error of mean; number in column: number of individuals)

Considering the mean value of the Clark index, the four sampling points in this study were divided into two groups. The first group, including LPST and DDCM had a higher mean value of this coefficient than the other group (one-way ANOVA, F=46.52, P<0.05; Fig. 5), showing that this goby displayed a spatial variation in energy accumulating capacity.

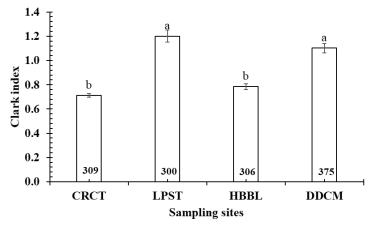


Figure 5. The variation of Clark index of *Glossogobius giuris* among four sites (CRCT: Cai Rang, Can Tho; LPST: Long Phu, Soc Trang; HBBL: Hoa Binh, Bac Lieu; DDCM: Dam Doi, Ca Mau; the different letters showed significant variation; vertical line: standard error of mean; number in column: number of individuals)

In addition, the Clark index was also influenced by the factors of gender  $\times$  site (two-way ANOVA, F=3.19, P<0.05) and season  $\times$  site (F=9.89, P<0.05). However, it is not affected by gender  $\times$  season (F=2.02, P>0.05).

**GaSI index and feeding intensity.** The GaSI index of *G. giuris* has an average value of 2.22 $\pm$ 0.06 SE. The GaSI index varied with fish size (t=-1.24, P<0.05), season (t=-3.97, P<0.05) and sites (F=10.75, P<0.05). However, this index was not significantly different between males and females (t=-0.76, P>0.05).

The average GaSI of males was  $2.26\pm0.06$  SE and similar to that of females  $(2.19\pm0.06 \text{ SE}, P>0.05, \text{Fig. 6})$ , showing its feeding intensity did not change with gender. Although males had a higher energy accumulation than females, their feeding intensity was similar. Like Clark, the GaSI of the mature group was different from that of the immature group (Fig. 7). This index in mature fish  $(2.26\pm0.05 \text{ SE})$  was higher than in juveniles  $(2.14\pm0.05 \text{ SE})$ .

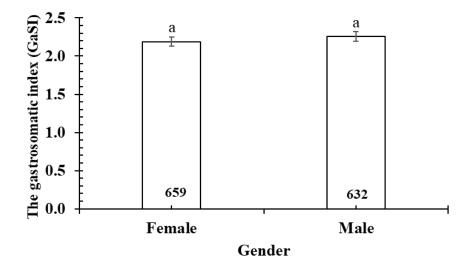


Figure 6. The variation of GaSI of male and female *Glossogobius giuris* (vertical line: standard error of mean; number in column: number of individuals)

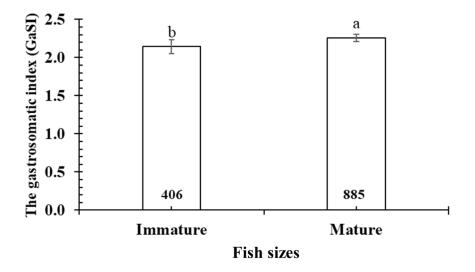


Figure 7. The variation of GaSI of immature and mature *Glossogobius giuris* (the different letters showed significant variation; vertical line: standard error of mean; number in column: number of individuals)

If there was no difference in the Clark between the dry and wet seasons, there was a difference in the GaSI between the two seasons (Fig. 8). Specifically, in the wet season  $(2.38\pm0.06 \text{ SE})$ , the GaSI was higher than in the dry season  $(2.04\pm0.06 \text{ SE})$ .

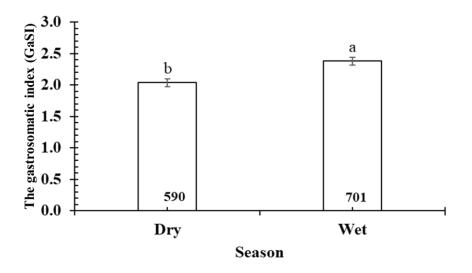


Figure 8. The variation of GaSI of *Glossogobius giuris* between the dry and wet seasons (the different letters showed significant variation; vertical line: standard error of mean; number in column: number of individuals)

The GaSI also varied by study sites and was shown in Fig. 9. The most significant difference was the CRCT area. CRCT was an area with fresh water all year round, so the amount of food was always stable over time, leading to higher fish feeding intensity than other regions. In contrast, in the remaining areas, the environment is often disturbed. Significantly, the change in salinity over each month. That has affected the eating intensity of the fish. It suggested that the climate in different locations impacted the GaSI index of fish.

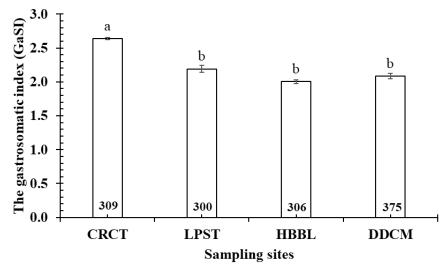


Figure 9. The variation of GaSI of *Glossogobius giuris* among four sites (the different letters showed significant variation; vertical line: standard error of mean; number in column: number of individuals)

Similar to the Clark, the GaSI was also affected by the interaction of season × site (F=12.09, P<0.05). However, the GaSI of this species was not affected by gender × season (F=5.08, P>0.05) and was influenced by gender × site (F=0.28, P>0.05).

### DISCUSSION

The Clark index of this fish was smaller than that of *Glossogobius sparsipapillus* of the same genus *Glossogobius* distributed in the Mekong Delta (**Tran** et al., 2021a) and *Butis* koilomatodon have the same family Gobiidae (Dinh et al., 2020). However, this index was larger than that of Stigmatogobius pleurostigma (Dinh and Tran, 2018) and Periophthalmodon schlosseri (Tran et al., 2019) distributed in the same area. Clark index of female fish is higher than that of male fish showed that females have better energy accumulation than males. The reason may be that the female fish needs more nutrients for the reproduction of the fish. However, in some other fish species distributing in the same area, such as Parapocryptes serperaster (Dinh et al., 2017), Stigmatogobius pleurostigma (Dinh and Tran, 2018), Periophthalmodon schlosseri (Tran et al., 2019), Eleotris melanosoma (Vo et al., 2014) và Butis koilomatodon (Dinh et al., 2020) have no difference between two genders. Changes in Clark index in immature and mature fish suggesting the energy accumulating capacity changed as fish grew. This assumption was also observed in some fish species that live in the same area as in Periophthalmodon schlosseri (Tran et al., 2019) and Butis koilomatodon (Dinh et al., 2020). It suggested that this fish had the same level of energy accumulation in both seasons. Thus, their food sources might be quite diverse and less affected by the weather. In Parapocryptes serperaster (Dinh et al., 2017), Stigmatogobius pleurostigma (Dinh and Tran, 2018), Pseudapocryptes elongatus (Tran, 2008), Periophthalmodon schlosseri (Tran et al., 2019), Eleotris melanosoma (Vo et al., 2014) Butis koilomatodon (Dinh et al., 2020) and Butis koilomatodon (Dinh et al., 2020) the Clark index was also not affected by the seasonal factor. This change in value at the study sites is similar to the study of Butis koilomatodon living in the same habitat (Dinh et al., 2020).

GaSI value in *Glossogobius giuris* (2.22±0.06 SE) was higher than *Glossogobius sparsipapillus* (0.02±0.00 SE) (**Tran** *et al.*, **2021a**) and *Parapocryptes serperaster* (1.57±0.30 SE) (**Dinh** *et al.*, **2017**). This showed that this species was a relatively higher feeding intensity than other fish species with a distribution area. This change in index was also found in *Parapocryptes serperaster* (**Dinh** *et al.*, **2017**) and *Glossogobius sparsipapillus* (**Tran** *et al.*, **2021a**). GaSI was higher in the rainy season than in the dry season showed that the amount of food in the environment was higher in the wet season, leading to a higher eating intensity of fish. Similarly, in two species, *Parapocryptes serperaster* (**Dinh** *et al.*, **2017**) and *Glossogobius sparsipapillus* (**Tran** *et al.*, **2021a**), it was also this different. However, in the same distribution area, *Eleotris melanosoma* (**Vo** *et al.*, **2014**) and *Stigmatogobius pleurostigma* (**Dinh and Tran**, **2018**) had no seasonal difference.

#### CONCLUSION

The results showed that *Glossogobius giuris* had a Clark index that did not change with the season but with the maturation length and gender. This index was affected by gender  $\times$  site and season  $\times$  site but is not affected by gender  $\times$  season. Meanwhile, the GaSI was not changed between males and females but varied between dry and wet seasons, between immature and mature. The GaSI is affected by gender  $\times$  season and season  $\times$  site interactions but not gender  $\times$  site. Both of these coefficients vary by study site. The results of this study added to the data on the energy accumulating capacity and feeding intensity of *G. giuris* to serve as a basis for future artificial culture of this species.

#### ACKNOWLEDGEMENTS

This study is funded in part by the Can Tho University Improvement Project VN14-P6, supported by a Japanese ODA loan.

## REFERENCES

- Clark, F. N. (1928). The weight-length relationship of the California Sardine (*Sardina cærulea*) at San Pedro. California: Division of fish and game of California, 59.
- **Desai, V. R.** (1970). Studies on fishery and biology of *Tor tor* (Hamilton) from river Narmada. I. Food and feeding habits. Journal of the Inland Fisheries Society of India, 2: 101-112.
- **Diep, A. T.; Dinh, Q. M. and Tran, D. D.** (2014). Species composition of gobiidae distributed in the coastal areas, Soc Trang Province. VNU Journal of Sciences: Natural Sciences and Technology, 30(3): 68-76.
- **Dinh, Q. M.** (2008). Data of survey on the species composition of fishes in Hau Basin at An Phu district, An Giang province. Can Tho University Journal of Science, 10: 213-220.
- Dinh, Q. M.; Pham, T. T. and Nguyen, K. T. L. (2009). Preliminary data on the species composition fish in Co Chien and Ham Luong river basins at Mo Cay District, Ben Tre Province. In: Le, C. X., ed. Proceedings of the 3rd National Scientific Conference on Ecology and Biological Resources. Ha Noi The Agricultural Academy Publishing House, 718-725.
- **Dinh, Q. M.** (2011). The species composition and distributive characteristics of Perciformes in Hau river basin in Can Tho city, Vietnam. Journal of Science of Hanoi University of Education, 56(7): 160-168.
- **Dinh, Q. M. and Ly, T. V.** (2014). Preliminary study result of length weight of tank goby, *Glossogobius giuris*, distributing in Soc Trang. Can Tho University Journal of Science, 2014(2): 220-225.
- Dinh, Q. M.; Qin, J. G.; Dittmann, S. and Tran, D. D. (2017). Seasonal variation of food and feeding in burrowing goby *Parapocryptes serperaster* (Gobiidae) at different body sizes. Ichthyological Research, 64(2): 179-189. 10.1007/s10228-016-0553-4.
- **Dinh, Q. M.** (2018). Aspects of reproductive biology of the red goby *Trypauchen vagina* (Gobiidae) from the Mekong Delta. Journal of Applied Ichthyology, 34(1): 103-110. 10.1111/jai.13521.
- Dinh, Q. M. and Tran, M. T. D. (2018). Digestive tract morphology, food and feeding habits of the goby *Stigmatogobius pleurostigma* (Bleeker, 1849) from the coastline in Soc Trang. VNU Journal of Science: Natural Sciences and Technology, 34(2): 46-55.
- Dinh, Q. M.; Nguyen, T. N. Y.; Lam, T. H. T. and Phan, T. G. (2020). The digestive tract morphology and Clark index of Mud Sleeper *Butis koilomatodon* living in

some coastal and estuarine areas belonging to Tra Vinh, Soc Trang, Bac Lieu and Ca Mau. VNU Journal of Science: Natural Sciences and Technology, 36(3): 61-69. 10.25073/2588-1140/vnunst.5051.

- **Dinh, Q. M.; Nguyen, T. H. D.; Phan, G. H. and Nguyen, V. L. T.** (2021a). The morphological variation and sex determination of tank goby *Glossogobius giuris* distributing in some provinces in Mekong Delta. Science and Technology Journal of Agriculture & Rural Development, 10: 141-145.
- Dinh, Q. M.; Truong, N. T.; Sy Tran, N. and Nguyen, T. H. D. (2021b). Testicular development and reproductive references of *Glossogobius giuris* in Mekong Delta, Vietnam. The Egyptian Journal of Aquatic Research, impress: 1-6. 10.1016/j.ejar.2021.09.005.
- Dinh, Q. M.; Truong, N. T.; Tran, N. S. and Nguyen, T. H. D. (2021c). Ovarian and spawning reference, size at first maturity and fecundity of *Glossogobius giuris* caught along Vietnamese Mekong Delta. Saudi Journal of Biological Sciences, In press: 1-7. 10.1016/j.sjbs.2021.10.030.
- Hoese, D. F.; Hadiaty, R. K. and Herder, F. (2015). Review of the dwarf *Glossogobius* lacking head pores from the Malili lakes, Sulawesi, with a discussion of the definition of the genus. Raffles Bulletin of Zoology, 63: 14-26.
- **Hossain, M. S.** (2014). Reproductive characteristics of Bele, *Glossogobius giuris* from Mithamoin Haor, Kissorgonj, Bangladesh. World Journal of Fish and Marine Sciences, 6(6): 537-543. 10.5829/idosi.wjfms.2014.06.06.86210.
- Hossain, M. S.; Roy, A. and Rahman, M. L. (2016). Food and feeding habit of Bele *Glossogobius giuris* (Hamilton and Buchannan, 1822) collected from Mithamain Haor of Kishoreganj districts, northeastern Bangladesh. International Journal of Fisheries and Aquatic Studies, 4(5): 84-88.
- Le, K. N.; Son, N. H.; Nguyen, T. N. H.; Le, H. A.; Tran, V. D.; Nguyen, T. D.; Tran, D. D.; Ha, P. H.; To, T. M. H.; Nguyen, T. V.; Vo, T. T.; Nguyen, T. T. and Dinh, Q. M. (2018). Fish species composition in Hau River Basin at Hau Giang Province. VNU Journal of Science: Natural Sciences and Technology, 34(1): 90-104. 10.25073/2588-1140/vnunst.4723.
- Nguyen, T. H. D. and Dinh, Q. M. (2021). Morphometric and meristic variations in *Glossogobius giuris* distributed in different locations in the Mekong Delta. TNU Journal of Science and Technology, 226(10): 31-38. 10.34238/tnu-jst.4274.
- **Pham, T. M. X. and Tran, D. D.** (2013). Some characteristics on reproductive biology of Tank goby (*Glossogobus giuris*) distributed in Can Tho city. Can Tho University Journal of Science, 27: 161-168.
- Phan, G. H.; Le, L. T. T.; Dinh, Q. M.; Truong, N. T. and Nguyen, T. H. D. (2021). Length-weight relationship, growth pattern and condition factor of *Glossogobius* giuris caught from coastal areas in the Mekong Delta. AACL Bioflux, 14(3): 1478-1485.
- Rainboth, W. J. (1996). Fishes of the Cambodian Mekong. Roma: FAO, 265.
- Tran, C. C.; Nguyen, H. D. T.; Nguyen, T. T. H. and Dinh, Q. M. (2021a). Gastrointestinal tract morphology and Clark index of the Linecheek tank goby *Glossogobius sparsipapillus* caught from coastal estuaries of Bac Lieu and Ca Mau Provinces. Vietnam Agricultural Science Journal, 19(4): 535-543.

- Tran, D. D. (2008). Some aspects of biology and population dynamics of the goby *Pseudapocryptes elongatus* (Cuvier, 1816) in the Mekong Delta. PhD thesis. Universiti Malaysia Terengganu, Malaysia. 186.
- Tran, D. D.; Shibukawa, K.; Nguyen, T. P.; Ha, P. H.; Tran, X. L.; Mai, V. H. and Utsugi, K. (2013). Fishes of Mekong Delta, Vietnam. Can Tho: Can Tho University Publisher, 174.
- Tran, D. D.; Nguyen, V. T.; To, H. T. M.; Nguyen, T. T. and Dinh, Q. M. (2020). Species composition and biodiversity index of gobiid assemblage in estuarine areas of the Mekong Delta, Vietnam. Egyptian Journal of Aquatic Biology and Fisheries, 24(7): 931-941. 10.21608/ejabf.2020.131385.
- Tran, D. D.; Le, B. P.; Dinh, Q. M.; Duong, N. V. and Nguyen, T. T. (2021b). Fish species composition variability in Cu Lao Dung, Soc Trang, Vietnam. AACL Bioflux, 14(4): 1865-1876.
- Tran, L. T.; Hoang, D. H. and Dinh, Q. M. (2019). Digestive tract morphology, food composition and feeding habits of the giant mudskipper *Periophthalmodon schlosseri* (Pallas, 1770) from the coastline in Tran De, Soc Trang. VNU Journal of Science: Natural Sciences and Technology, 35(3): 30-38. 10.25073/2588-1140/vnunst.4871.
- Vo, T. T.; Tran, D. D. and Duong, O. H. T. (2014). Study on nutritional characteristics of broadhead sleeper (*Eleotris melanosoma* Bleeker, 1853) distributed along the Hau river. The 2nd national conference on marine biology and sustainable development. Hai Phong Science and Technics Publishing House, 507-514.